

# Credit Card Transaction Report

Revenue  
**57M**

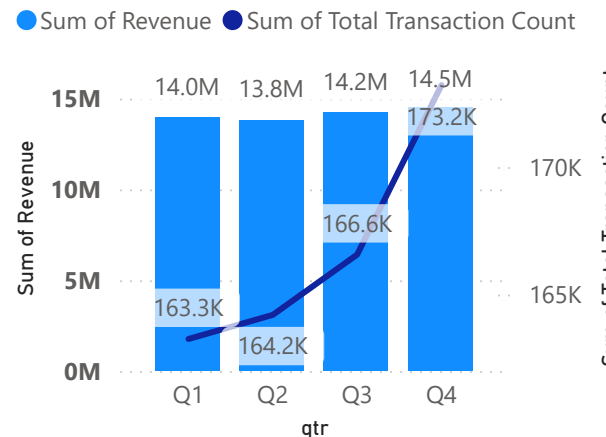
Total Interest  
**45.5M**

Amount  
**8.0M**

Count  
**667.2K**

card_category	Sum of Revenue	Sum of total_trans_amt	Sum of interest_earned
Blue	47,188,611.62	37840749	6614173
Gold	2,533,682.16	2091362	384755
Platinum	1,135,608.05	953314	161629
Silver	5,659,108.98	4647596	821923
<b>Total</b>	<b>56,517,010.81</b>	<b>45533021</b>	<b>7982480</b>

## QTR Revenue and Total Transaction Count



week\_start\_date

All

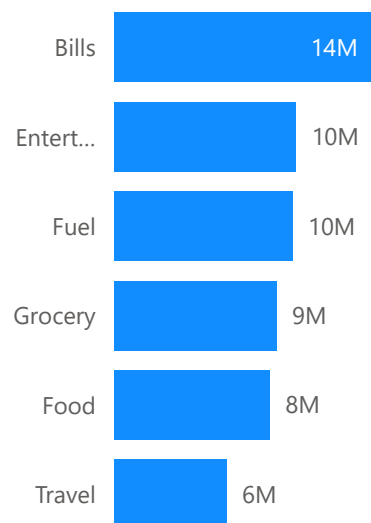
Q4 Q3 Q2 Q1

F M

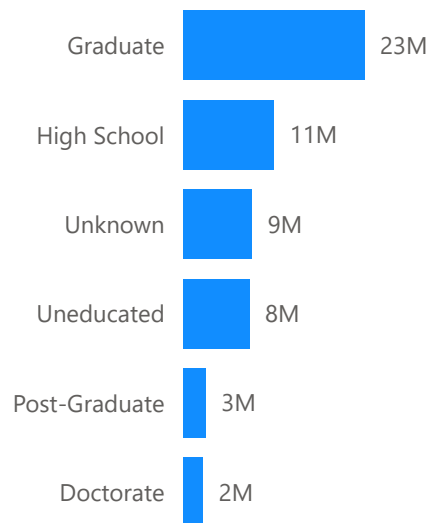
Gold Silver Blue Platinum

Low Mid High

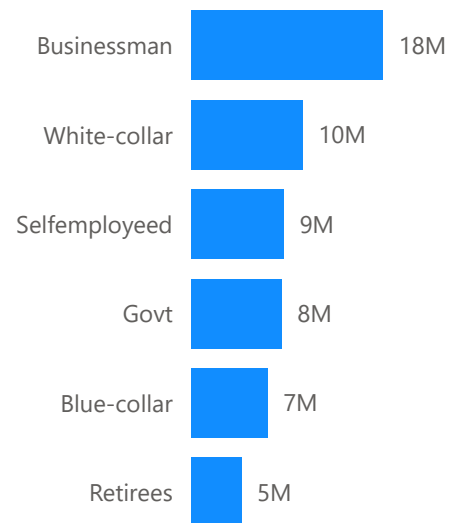
## Revenue by Expenditure Type



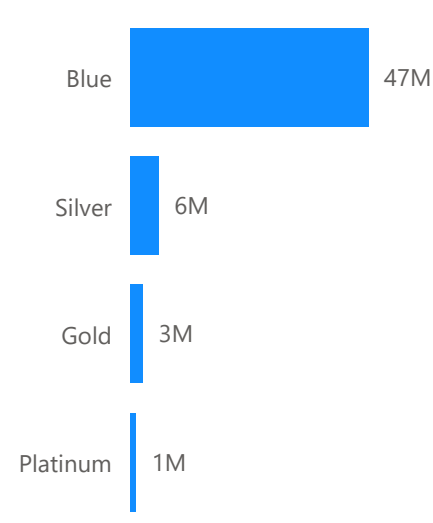
## Revenue by Education



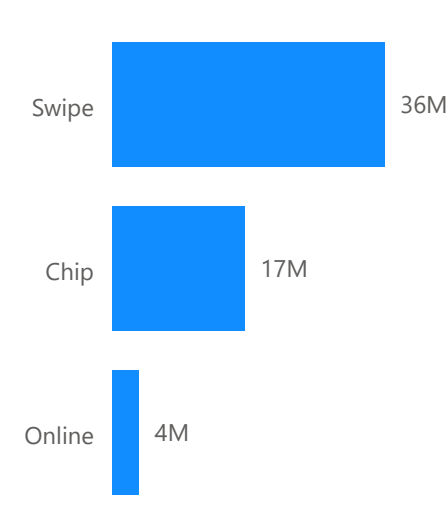
## Revenue by Customer Job



## Revenue by Card Category



## Revenue by Chip



# Credit Card Customer Report

Revenue  
57M

Total Interest  
45.5M

Income  
587.6M

Customer Satisfaction Score  
32.9K

Q4

Q3

Q2

Q1

week\_start\_date

All

Gold

Silver

Blue

Platinum

Swipe

Online

Chip

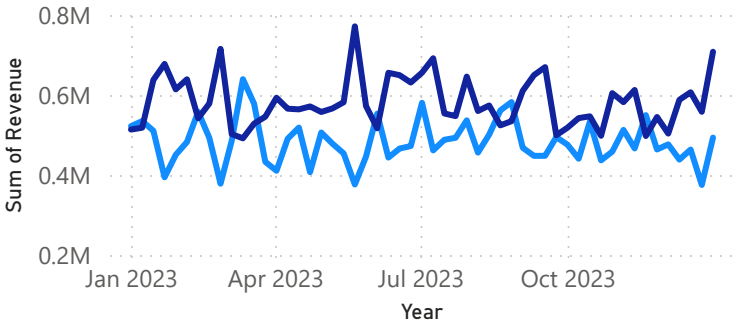
M

31M

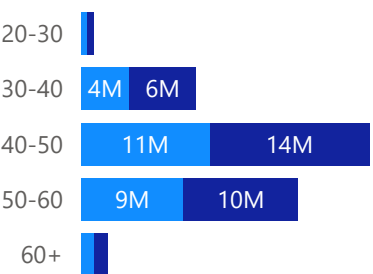
F

26M

Revenue by Week

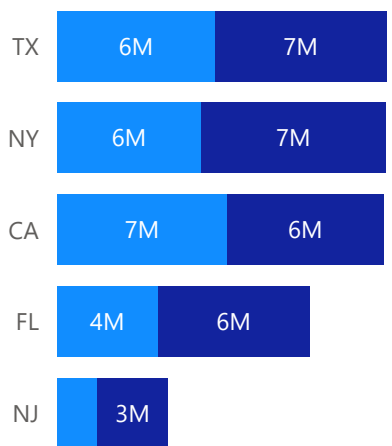


Revenue by Age Group

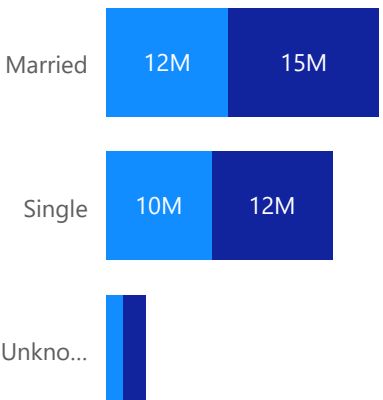


customer_job	Sum of Revenue	Sum of interest_earned	Sum of income
Retirees	4,617,448.22	641692	49619308
Blue-collar	7,040,606.42	967751	73516911
Selfemployeed	8,542,826.40	1141510	77659931
Govt	8,335,533.84	1182231	90834727
White-collar	10,283,123.92	1464691	105618475
Businessman	17,697,472.01	2584604	190350431
Total	56,517,010.81	7982480	587599783

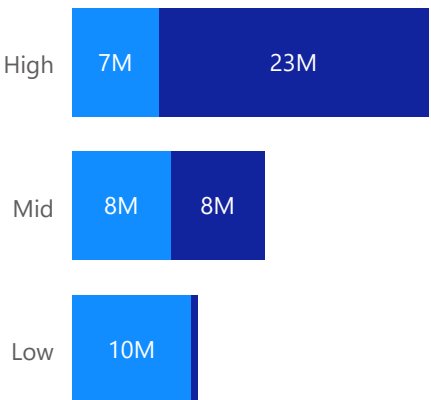
Top 5 States



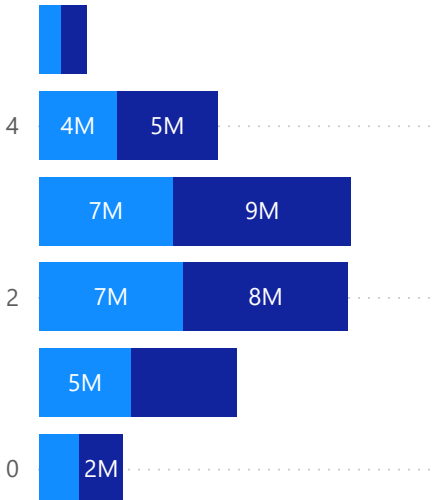
Revenue by Marital Status



Revenue by Income Group



Revenue by Dependent



Revenue by Education

