

Cal Poly Pomona Men's Soccer

Past 10 Years

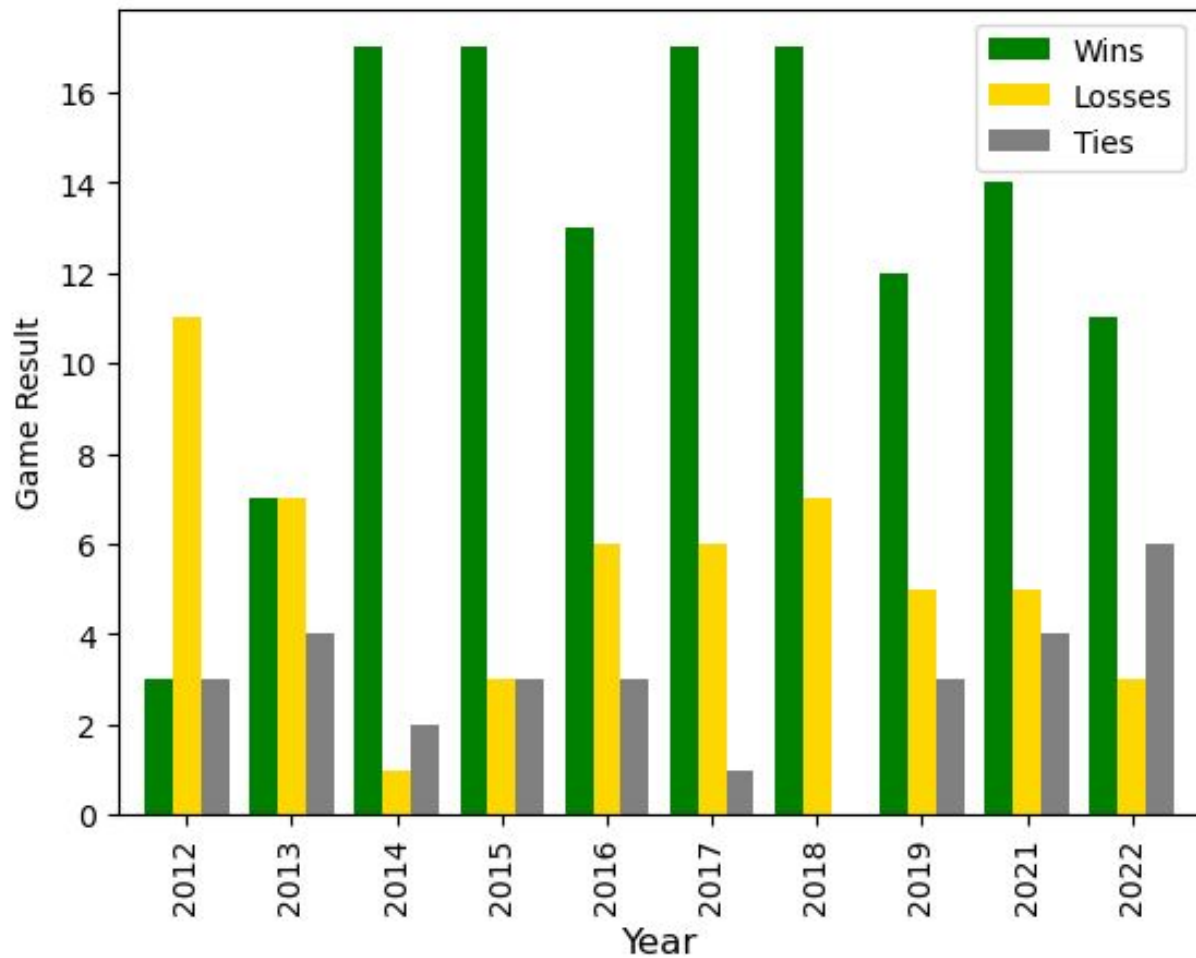


Results

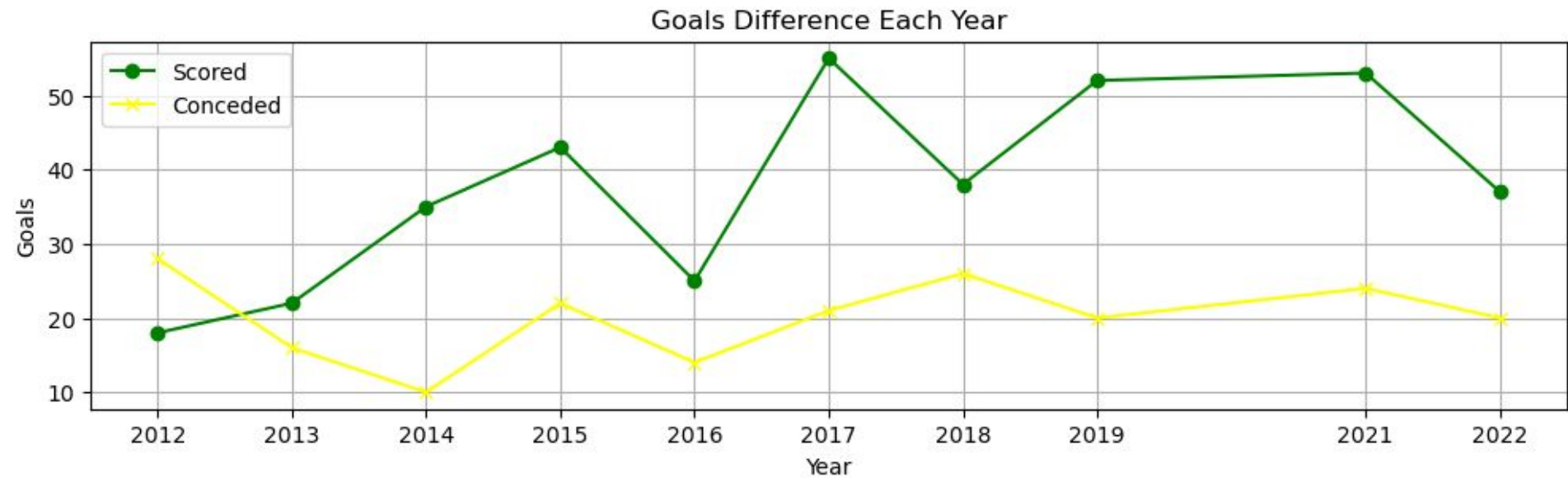
Goals

Individual Stats

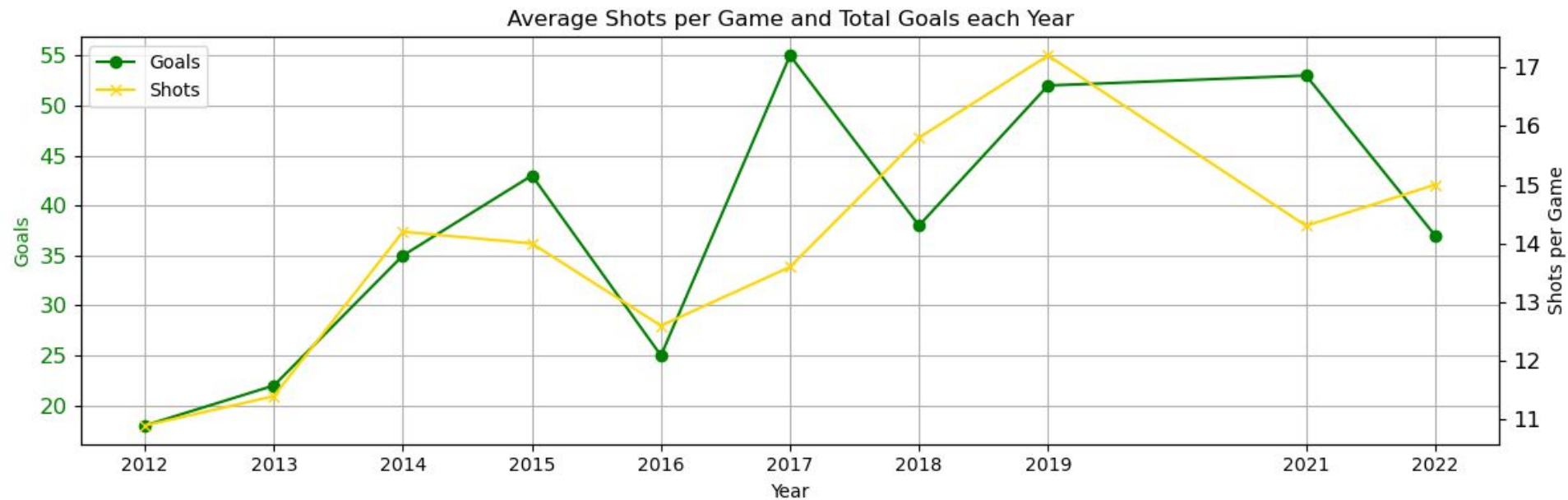
Season Record



Goal Difference

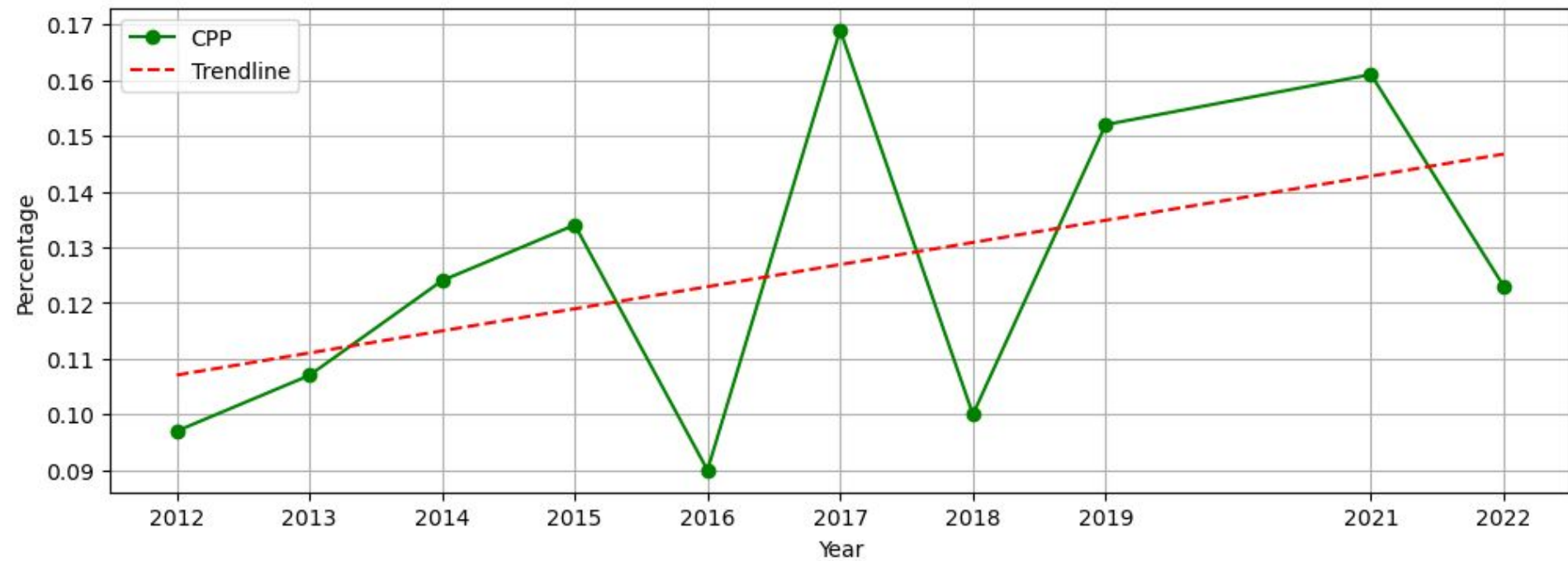


Shots taken = Goals scored?



Shooting Efficiency

Goal Per Shot



Top Scorer: 2012 - 2022

	#	Player	GP	G	A	PTS	SH	SH%
0	7	Henschke	20	6	5	17	51	0.118
1	17	Henschke	23	13	3	29	60	0.217
2	10	Villalobos	20	18	6	42	75	0.240
3	10	Villalobos	23	9	1	19	66	0.136
4	10	Monso	24	21	11	53	89	0.236
5	10	Monso	22	12	4	28	62	0.194
6	3	Gonzalez Diaz	22	13	5	31	60	0.217
7	3	Gonzalez Diaz	20	10	3	23	43	0.233
8	9	Cortez	18	6	4	16	40	0.150
9	10	Gomez	16	5	4	14	30	0.167

Mean Goals: 11.3

Mean Points: 27.2

Above Average Goal Scorers

	#	Player	GP	G	A	PTS	SH	SH%
1	17	Henschke	23	13	3	29	60	0.217
2	10	Villalobos	20	18	6	42	75	0.240
4	10	Monso	24	21	11	53	89	0.236
5	10	Monso	22	12	4	28	62	0.194
6	3	Gonzalez Diaz	22	13	5	31	60	0.217

Challenges & Highlights

Tables and HTML code

What information is important

Making interesting correlations from the data

Enjoyed the process

Fun to work with data that I contributed to

