

University HR Insights Report

Home Page

Action Page

Details Page

Total
Employees

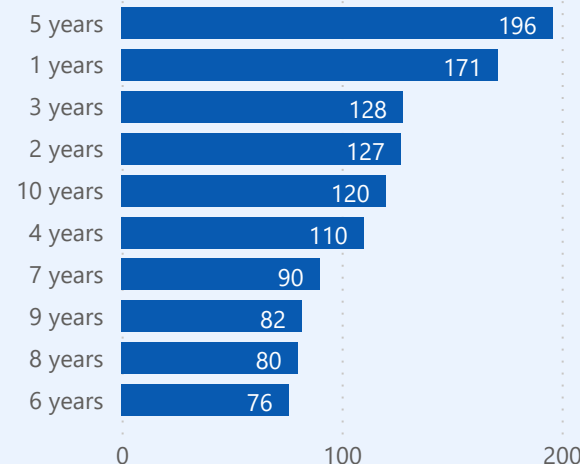
1470

Due for
Promotion

72

4.9%

Service Year



On Service

1353

92.0%

Retrench

117

8.0%



Males

882

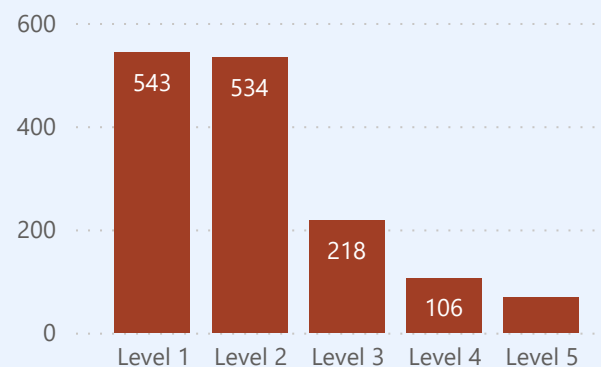
60%

Not Due for
Promotion

1,398

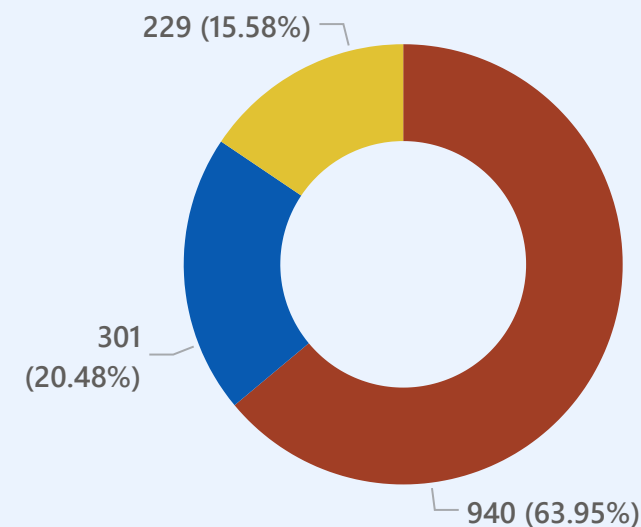
95.1%

Employees by Job Levels



Employees by Distance Status

● Very Close ● Close ● Very Far



University HR Insights Report

Home Page

Action Page

Details Page

Total
Employees

1470



Males
882
60%



Females
588
40%

Severance Pay Eligible

Walton S Keim
Vernell X Amado
Vaughn Garica
Valene Z Woodmansee
Toya B Rawlins
Toney W Bollman
Tiny Q Llanos
Therese Q Belden
Taylor Thill
Taneka Q Church
Susana H Hooks
Stewart Mazurek
Stephan Q Ranger
Scott D Torrey

Employee Name Promotion Status

Adelaide L Harrop	1
Aiko Blossom	1
Alexis Q Grose	1
Aliza X Sammons	1
America V Lobel	1
Amiee Z Chaffins	1
Andrew Detweiler	1
Brendon E Mone	1
Buck H Rancourt	1
Candelaria Zajicek	1
Carlotta T Ryles	1
Carmelia E Bergeron	1
Carolin T Loya	1
Carolynn V Moynihan	1
Cecily D Houser	1
Colin B...	1
Total	72

Employee Name Retrench

Adalberto W Creek	1
Adelaide L Harrop	1
Alexis Q Grose	1
Allyn O Farrior	1
America V Lobel	1
Amiee Z Chaffins	1
Andrew Detweiler	1
Asa E Kunze	1
August C Navarette	1
Bell N Molinaro	1
Bennie E Manfredi	1
Benny S Brinker	1
Bernie M Kish	1
Brendon E Mone	1
Bridget D Spadaro	1
B...	1
Total	117

University HR Insights Report

[Home Page](#)[Action Page](#)[Details Page](#)

High Rated

84.63%

Low Rated

15.37%

Total
Employees

1470



Males

882

60%

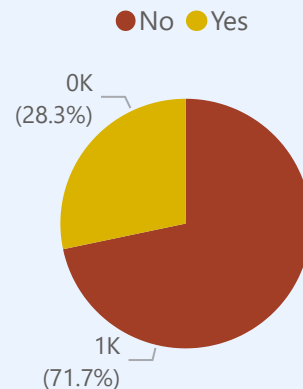


Females

588

40%

Total Emp by OverTime



Total Emp by Job Satisfaction



JobRole



JobRole	Total Emp	DueForPromotion	Retrench
Healthcare Representative	131	16	13
Human Resources	52	0	1
Laboratory Technician	259	3	5
Manager	102	22	44
Manufacturing Director	145	4	9
Research Director	80	8	20
Total	1470	72	117

DueForPromotion and Retrench by Department

● DueForPromotion ● Retrench

