

# OTH-DATA

## FILTER PANEL

Outlet Location Type

All

Outlet Size

All

Item Type

All

Clear all slicers

\$1.20M

TOTAL SALES



\$141

AVG SALES



9K

NO OF ITEMS



3.9

AVG RATING



Total Sales

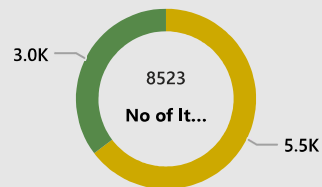
Avg Sales

No of Items

Avg Rating

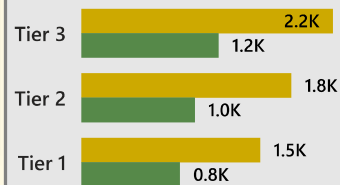
## FAT CONTENT

Low Fat Regular

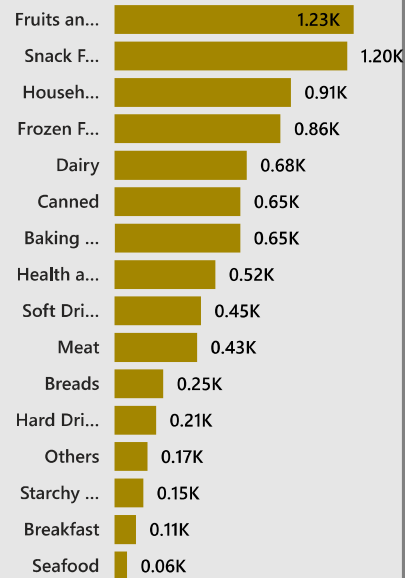


## FAT BY OUTLET

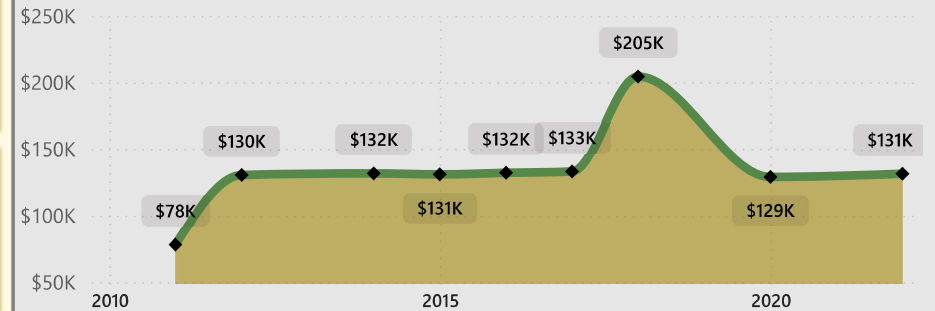
Low Fat Regular



## ITEM TYPE

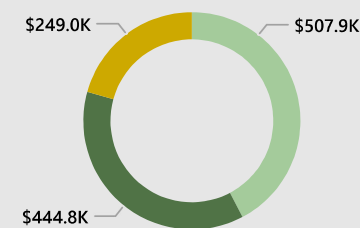


## OUTLET ESTABLISHMENT

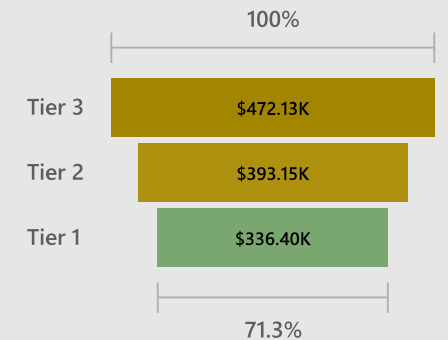


## OUTLET SIZE

Medium Small High



## OUTLET LOCATION



## OUTLET TYPE

| Outlet Type       | Total Sales | No of Items | Avg Sales | Avg Rating | Item Visibility |
|-------------------|-------------|-------------|-----------|------------|-----------------|
| Grocery Store     | \$151.94K   | 1083        | \$140.3   | 3.9        | 0.10            |
| Supermarket Type1 | \$787.55K   | 5577        | \$141.2   | 3.9        | 0.06            |
| Supermarket Type2 | \$131.48K   | 928         | \$141.7   | 3.9        | 0.06            |
| Supermarket Type3 | \$130.71K   | 935         | \$139.8   | 3.9        | 0.06            |