

OTH-DATA-HR

Age Group

18-25

26-35

36-45

46-55

Marital Status

All

Job Satisfaction

All

Gender

All

Total Employee

1423

Total Attribution

230.00

Total Gender

1423

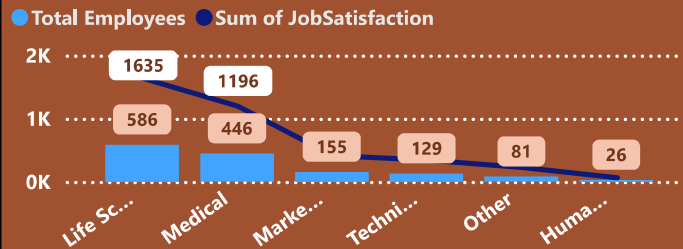
Month Income

9M

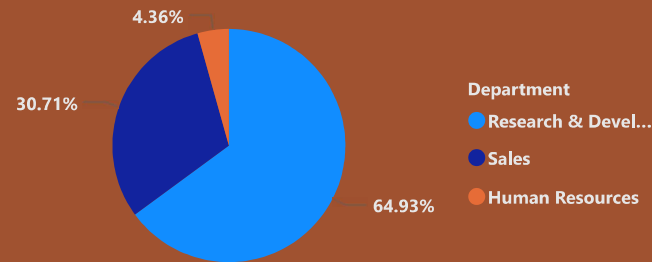
Education Field

6

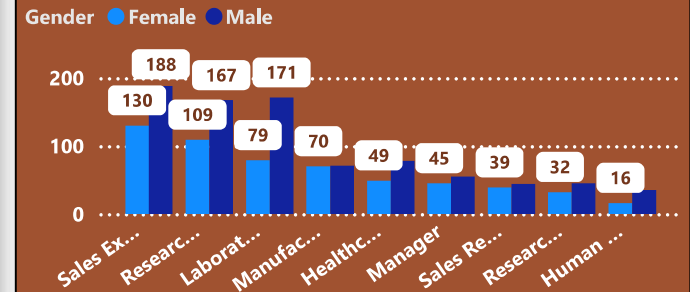
Total Employees By Job Satisfaction By Education Field



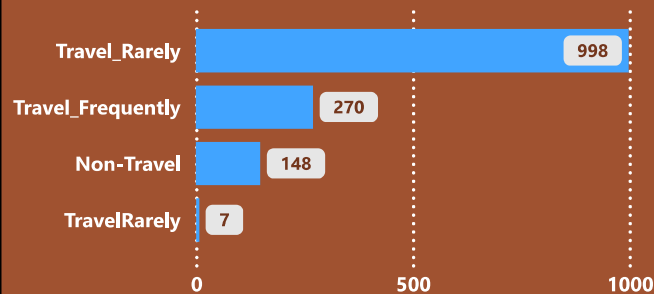
Total Employees by Department



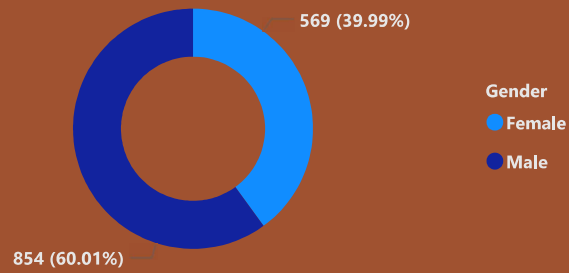
Total Employees by JobRole and Gender



Total Employees by BusinessTravel



Total Employees by Gender



Total Employees by AgeGroup and Gender

