

# Othmane-Data LLC Gross profit Performance

Gross profit
Quantity
sales

YTD

47.56K

YTD vs PYTD

-125.7...

PYTD

173.26K

GP%

40.9%

YTD

All

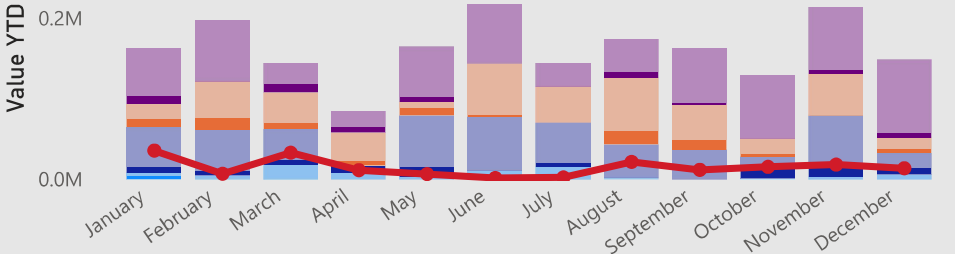
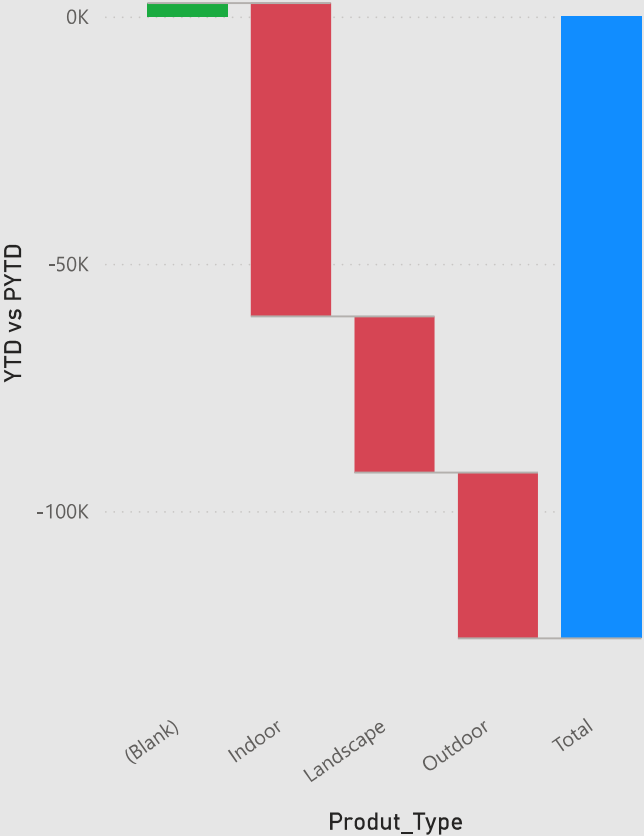
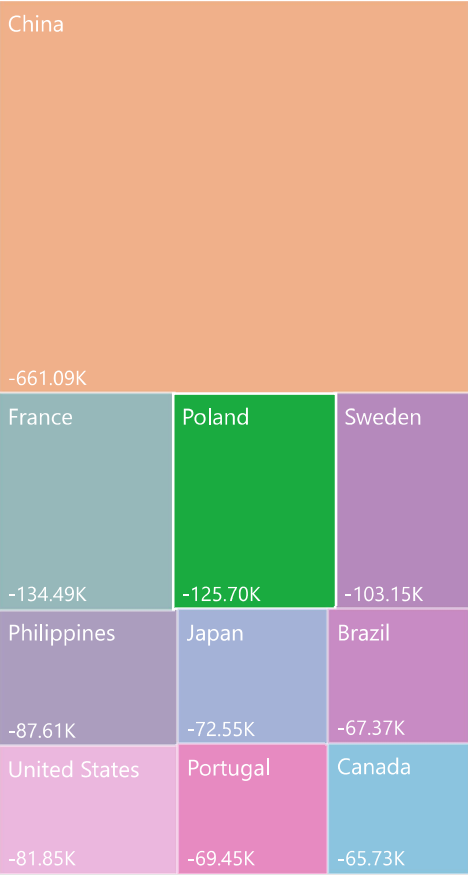
Gross profit YTD vs PYTD | Month - Country - Product

● Increase ● Decrease ● Total

Gross profit YTD & PYTD | Month

Product\_Type ● (Blank) ● Indoor ● Landscape ● Outdoor ● S\_PYTD

Bottom 10 YTD vs PYTD | Country



Account Profitability Segmentation | GP% and Gross profit

