

Years

2019

2020

127.41M

Total Revenue

39.04K

Average Revenue

3264

total country

3264

total transaction

Quarter

QTR 1

QTR 3

QTR 2

QTR 4

Rank

Store 1

Store 4

Store 2

Store 5

Store 3

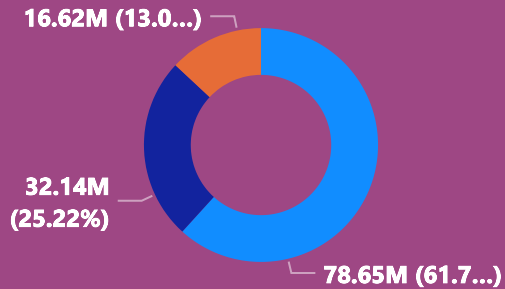
Total Revenue by Region

Region

Asia


U.K.

U.S.A.




Total Revenue and Average Revenue by Country and Region

Asia U.K. U.S.A. Average Revenue



Total Revenue by Rank

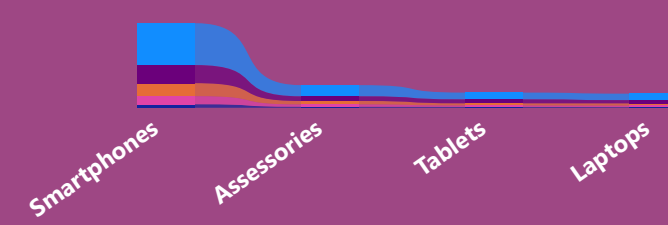


Total Revenue by Quarter



Total Revenue by Products and Rank

Store 1 Store 2 Store 3 Store 4 Store 5



Total Revenue and Average Revenue by Month

Total Revenue Average Revenue



Sales Reps total transaction Total

Aaron C.	192	2
Andrew T.	192	2,0
Bryan K.	192	8
Claire P.	192	6
Dennis C.	192	8
Edson L.	192	3
Emma J.	192	2
George C.	192	6
Jansen B.	192	1,3
Jason W.	192	8
Louis N.	192	1,9
Michelle L.	192	3
Simon W.	192	3
Total	3264	12,7