

---

# KRATTOS AI Enterprise System

## Monthly Performance Dashboard Summary




---


### ◆ Executive Summary

The KRATTOS AI Enterprise System provides a real-time snapshot of key enterprise metrics. The data below reflects current status and performance trend vs. the previous month.

---



### Project Metrics


Metric	Value	Trend
Total Projects	4	 +12% (vs. prev. month)
Active Projects	2	 +8% (vs. prev. month)
Total Tasks	24	 -5% (vs. prev. month)

 **Insight:** While total and active projects increased, total tasks declined by 5%, indicating either better task consolidation or a slowdown in operational assignments.

---

### Financial Metrics


Metric	Value	Trend
Budget	\$58,000,000.00	 +15% (vs. prev. month)
Procurement	\$750,000.00	 +2% (vs. prev. month)

 **Insight:** The significant budget increase (+15%) suggests expansion or new project onboarding. Procurement growth remains stable but modest.

---

### Human Resources

Metric	Value	Trend
Employees	48	 +3% (vs. prev. month)

 **Insight:** Employee count growth remains healthy, aligning with the increase in projects.



## Budget vs. Actual Spending Analysis (Monthly)

### Month Budget Actual Difference

Jan	\$2.1M	\$1.9M	-\$0.2M
Feb	\$1.8M	\$1.7M	-\$0.1M
Mar	\$2.4M	\$2.2M	-\$0.2M
Apr	\$1.9M	\$1.8M	-\$0.1M
May	\$2.0M	\$1.6M	-\$0.4M
Jun	\$2.6M	\$2.4M	-\$0.2M



**Insight:** Across all months, actual spending remains consistently below budget, reflecting good cost control. However, the largest gap appears in **May** with a \$0.4M underspend.

---



## Key Highlights

- Projects and budget are growing steadily month-over-month.
  - Task volume is slightly declining—needs review to ensure operational productivity isn't impacted.
  - Spending is within budget, suggesting financial discipline.
  - Employee growth supports the scaling project portfolio.
- 



## Recommendation







- Analyze reduction in task volume to identify if it's due to efficiency or project delays.
  - Consider reallocating unused budget portions for innovation, training, or rapid prototyping.
  - Maintain focus on balancing procurement growth with actual utilization.
- 

Here is a detailed breakdown of the dashboard image you uploaded, including all key metrics and numbers:

---

## KRATTOS AI Enterprise System Dashboard

Summary Metrics

Metric	Value	Change vs. Previous Month	Status
Total Projects	4	 +12%	Increased
Active Projects	2	 +8%	Increased
Total Tasks	24	 -5%	Decreased
Budget	\$58,000,000.00	 +15%	Increased
Employees	48	 +3%	Increased
Procurement	\$750,000.00	 +2%	Increased

---

Budget vs. Actual Spending (Monthly)

Month	Budget	Actual
Jan	\$2.1M	\$1.9M
Feb	\$1.8M	\$1.7M
Mar	\$2.4M	\$2.2M
Apr	\$1.9M	\$1.8M
May	\$2.0M	\$1.6M
Jun	\$2.6M	\$2.4M

---