

TACT
SWITCHESNAVIGATION
SWITCHESPUSHBUTTON
SWITCHESTOGGLE
SWITCHESROCKER
SWITCHESSLIDE
SWITCHESSNAP-ACTION
SWITCHESDIP
SWITCHESKEYLOCK
SWITCHESROTARY
SWITCHESDETECTOR
SWITCHESCAP
OPTIONS

SERIES EG SWITCHES

SLIDE SWITCHES



SPECIFICATIONS

Contact Resistance:	Less than 20 milliohms
Insulation Resistance:	500VDC – 100 milliohms
Dielectric Strength:	500V AC for 1 minute between any terminal and frame
Operating Temperature:	-20°C to +70°C (-4°F to +158°F)

FEATURES & BENEFITS

- ▶ Variety of package styles & sizes
- ▶ Up to 6 poles
- ▶ Variety of functions
- ▶ Positive detent
- ▶ SMT options

APPLICATIONS/MARKETS

- ▶ Computer servers/peripherals
- ▶ Consumer electronics
- ▶ Instrumentation
- ▶ Test & measurement

MATERIALS

Contact: Silver plated copper alloy

▶ ▶ ▶ Example Ordering Number
EG-1201A

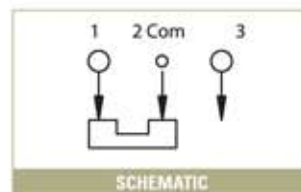
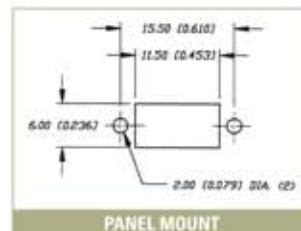
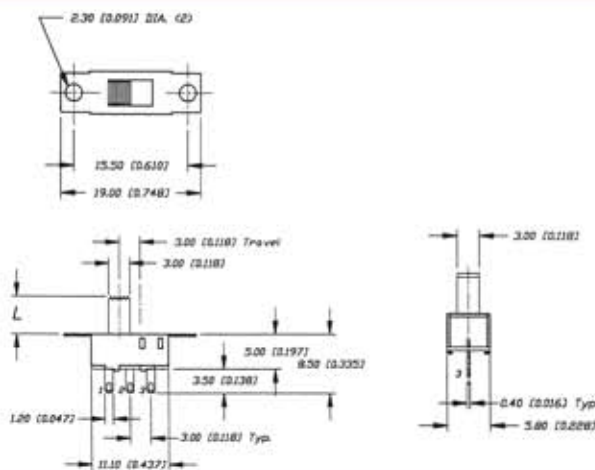
HOW TO ORDER

SERIES
EG

MODEL NO.
□ □ □ □ □

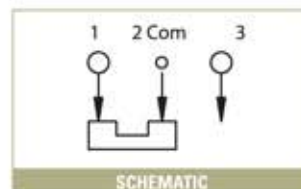
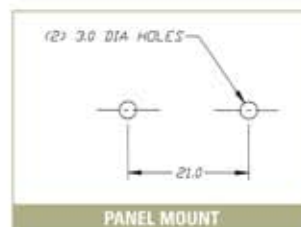
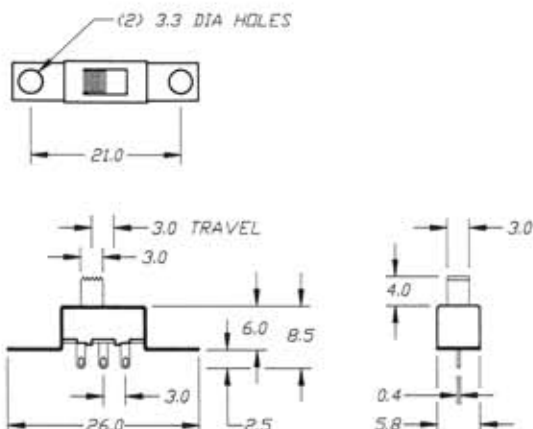
Specifications subject to change without notice.

EG 1201



Model No.	L
EG1201	4
EG1201A	5.5

EG 1205



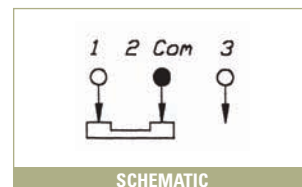
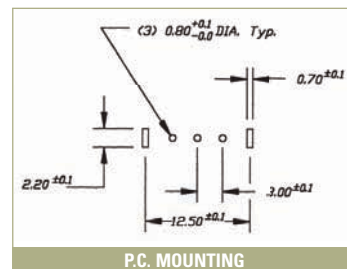
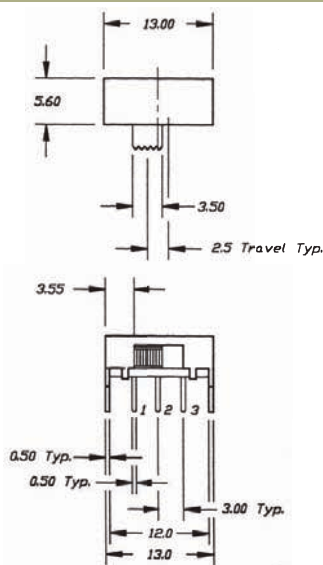
Model No.	L
EG1205	4
EG1205A	5.5



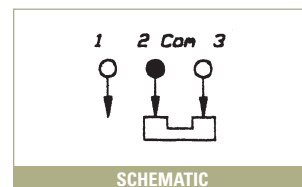
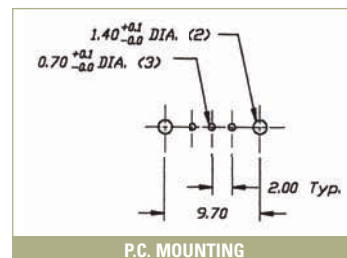
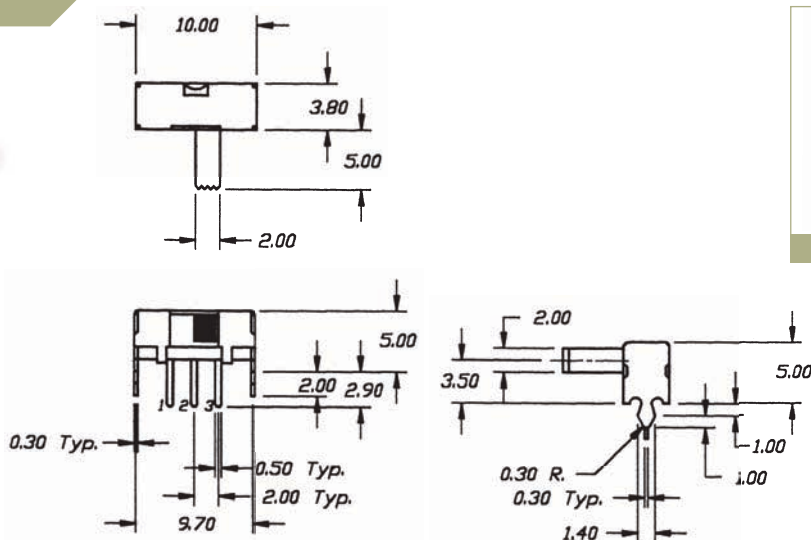
EG 1206



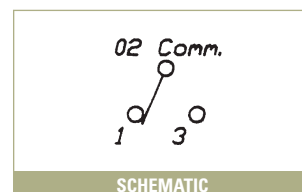
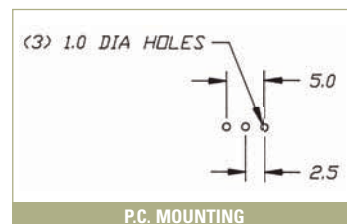
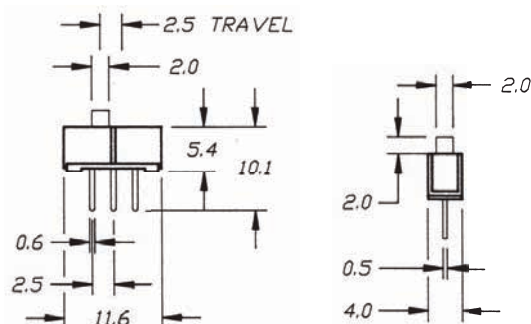
Model No.	L
EG1206	3
EG1206A	6



EG 1213



EG 1218

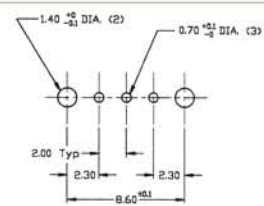
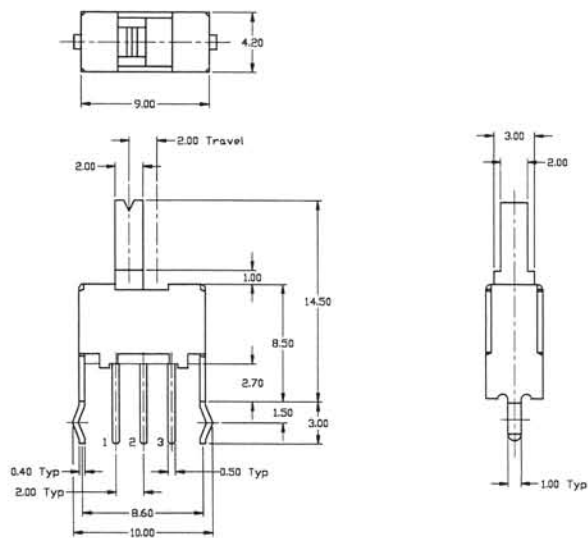


CAP
OPTIONS

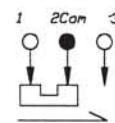
Fax: 763-531-8235



EG 1249



P.C. MOUNTING



SCHEMATIC

TACT
SWITCHES

NAVIGATION
SWITCHES

PUSHBUTTON
SWITCHES

TOGGLE
SWITCHES

ROCKER
SWITCHES

SLIDE
SWITCHES

SNAP-ACTION
SWITCHES

DIP
SWITCHES

KEYLOCK
SWITCHES

ROTARY
SWITCHES

DETECTOR
SWITCHES

CAP
OPTIONS

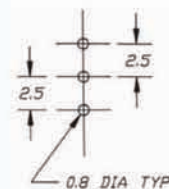
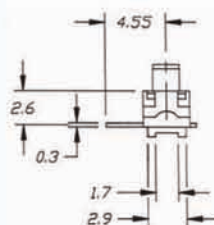
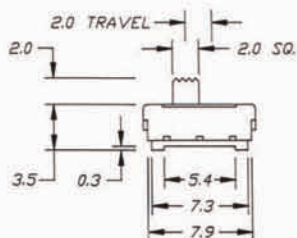
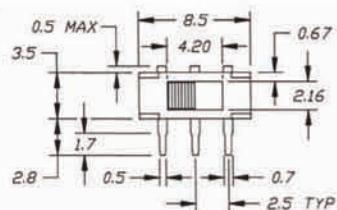


SERIES EG SWITCHES

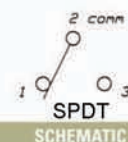
SLIDE SWITCHES

TACT
SWITCHESNAVIGATION
SWITCHESPUSHBUTTON
SWITCHESTOGGLE
SWITCHESROCKER
SWITCHESSLIDE
SWITCHESSNAP-ACTION
SWITCHESDIP
SWITCHESKEYLOCK
SWITCHESROTARY
SWITCHESDETECTOR
SWITCHESCAP
OPTIONS

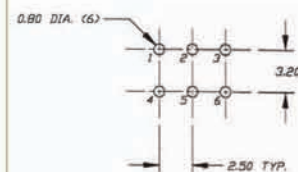
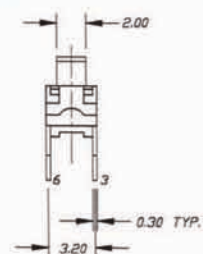
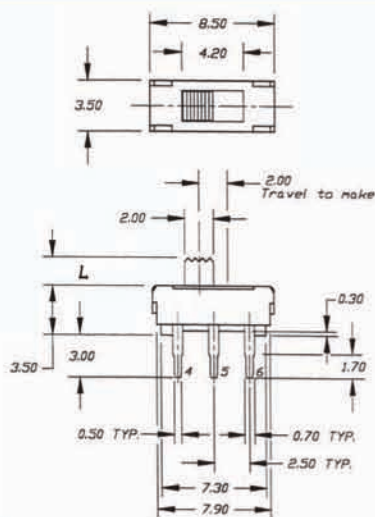
EG 1270



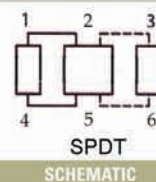
P.C. MOUNTING



EG 1271

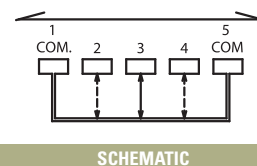
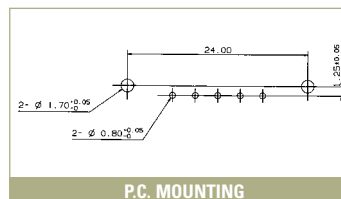
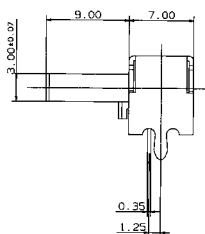
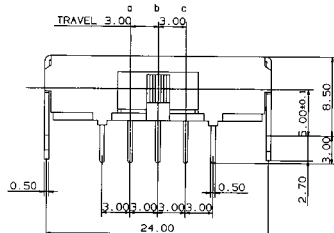
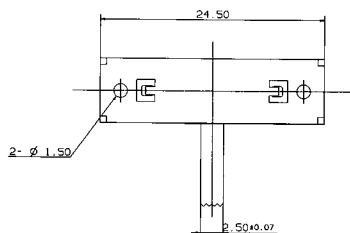


P.C. MOUNTING



Model No.	L
EG1271	2
EG1271A	4.4

EG 1307



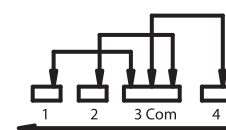
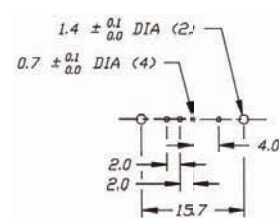
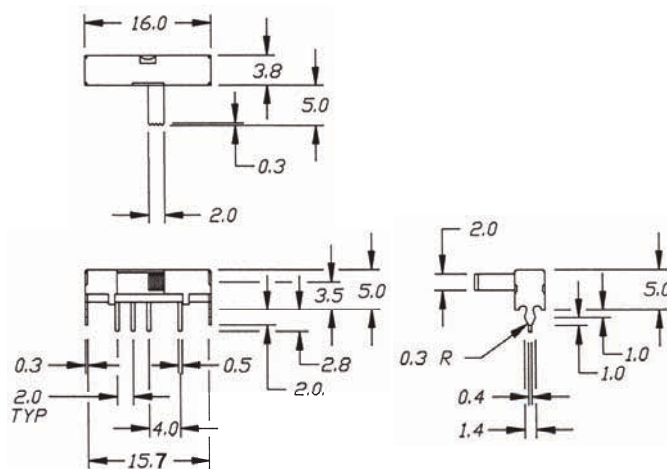
TACT SWITCHES

NAVIGATION SWITCHES

PUSHBUTTON SWITCHES

TOGGLE SWITCHES

EG 1313



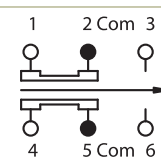
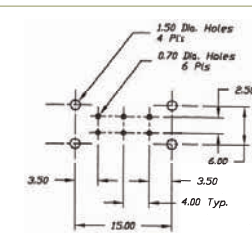
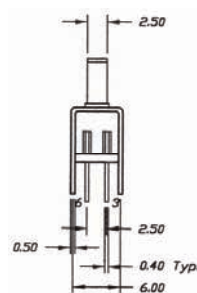
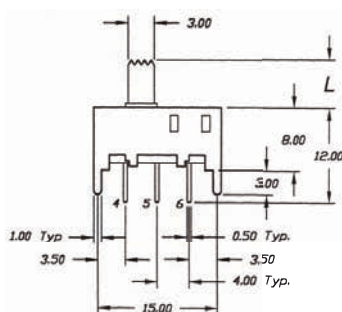
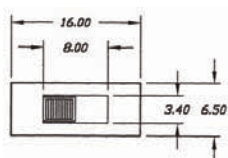
ROCKER SWITCHES

SLIDE SWITCHES

SNAP-ACTION SWITCHES

DIP SWITCHES

EG 2201



Model No.

L

EG2201	3
--------	---

3

EG2201A	6
---------	---

6

EG2201B	9
---------	---

9

EG2201C	12
---------	----

12

EG2201D	4.5
---------	-----

4.5

KEYLOCK
SWITCHES

ROTARY SWITCHES

DETECTOR
SWITCHESCAP
OPTIONS



SERIES EG SWITCHES

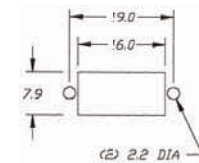
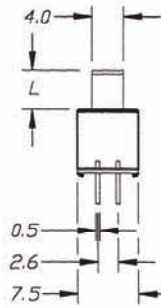
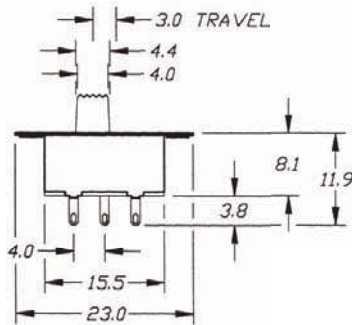
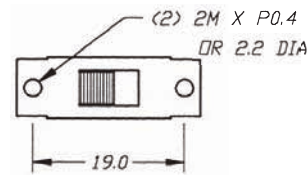
SLIDE SWITCHES

TACT
SWITCHESNAVIGATION
SWITCHESPUSHBUTTON
SWITCHESTOGGLE
SWITCHESROCKER
SWITCHESSLIDE
SWITCHESSNAP-ACTION
SWITCHESDIP
SWITCHESKEYLOCK
SWITCHESROTARY
SWITCHESDETECTOR
SWITCHESCAP
OPTIONS

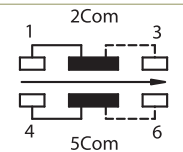
EG 2202



Model No.	L
EG2202	5
EG2202A	7.5
EG2202B	9



P.C. MOUNTING

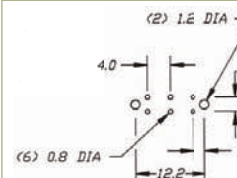
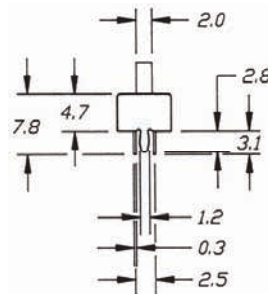
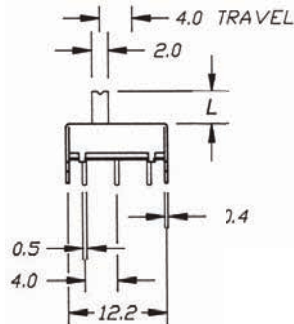
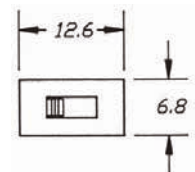


SCHEMATIC

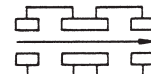
EG 2205



Model No.	L
EG2205	4
EG2205A	2

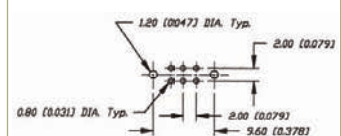
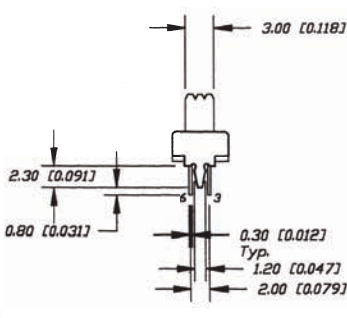
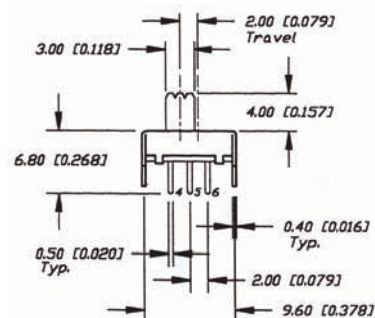
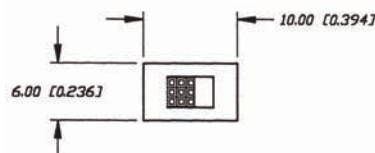


P.C. MOUNTING

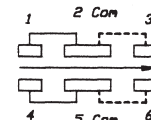


SCHEMATIC

EG 2207



P.C. MOUNTING



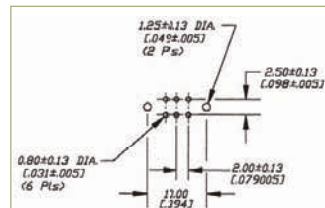
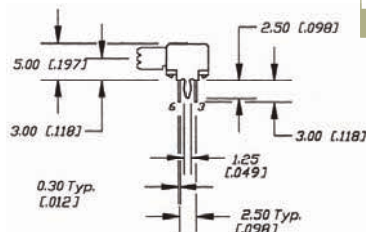
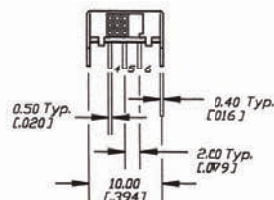
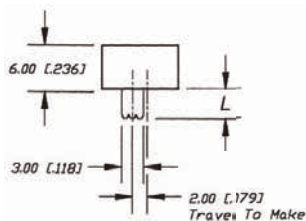
SCHEMATIC



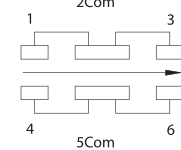
EG 2208



Model No.	L
EG2208	4
EG2208A	6



P.C. MOUNTING

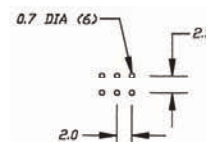
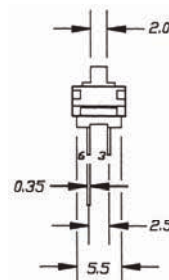
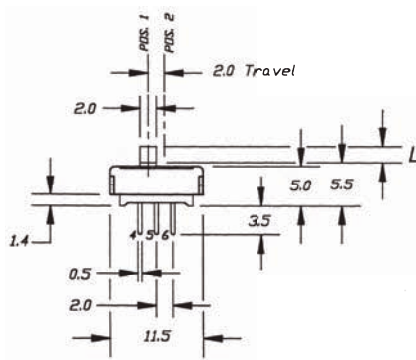
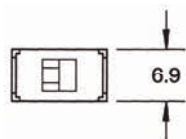


SCHEMATIC

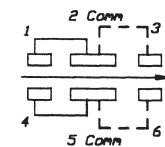
EG 2209



Model No.	L
EG2209	2
EG2209A	4




P.C. MOUNTING

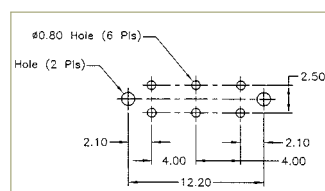
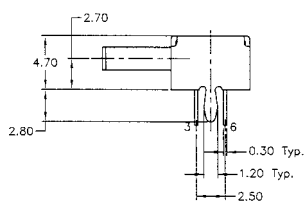
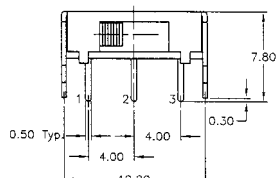
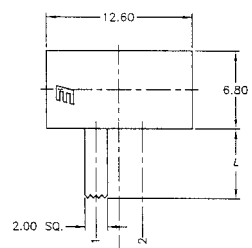


SCHEMATIC

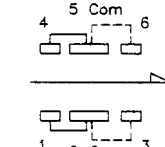
EG 2210



Model No.	L
EG2210	6
EG2210A	4
EG2210D	2



P.C. MOUNTING



SCHEMATIC



SERIES EG SWITCHES

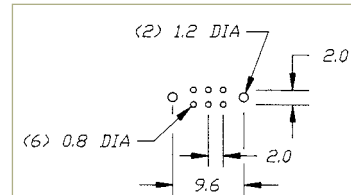
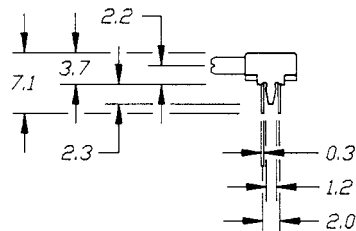
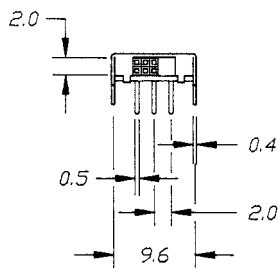
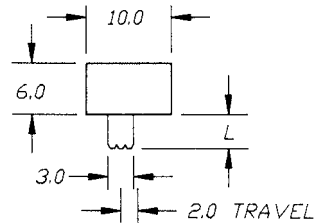
SLIDE SWITCHES

TACT
SWITCHESNAVIGATION
SWITCHESPUSHBUTTON
SWITCHESTOGGLE
SWITCHESROCKER
SWITCHESSLIDE
SWITCHESSNAP-ACTION
SWITCHESDIP
SWITCHESKEYLOCK
SWITCHESROTARY
SWITCHESDETECTOR
SWITCHESCAP
OPTIONS

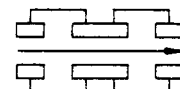
EG 2211



Model No.	L
EG2211	4
EG2211A	2

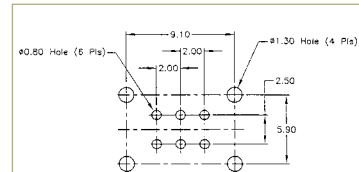
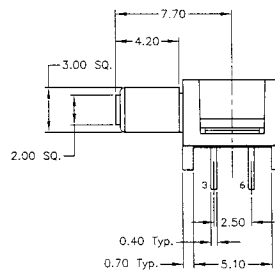
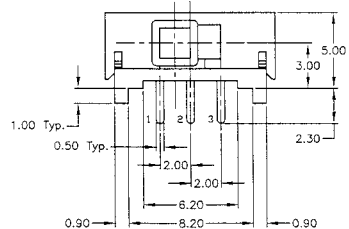
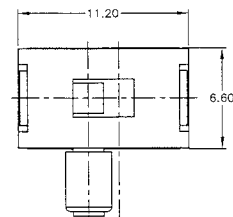


P.C. MOUNTING

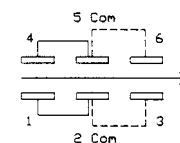


SCHEMATIC

EG 2214

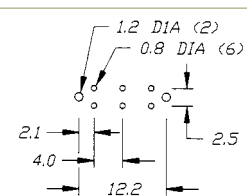
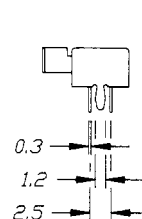
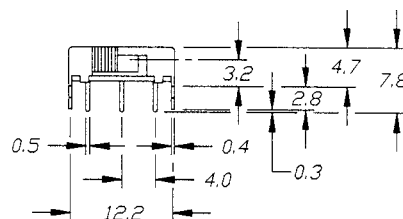
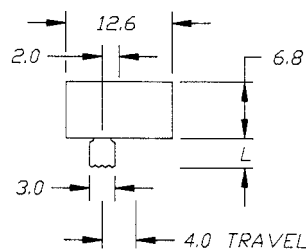


P.C. MOUNTING

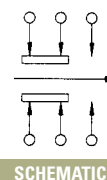


SCHEMATIC

EG 2215



P.C. MOUNTING

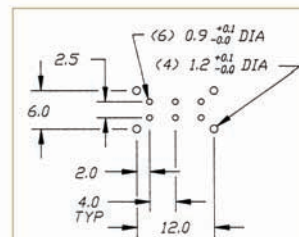
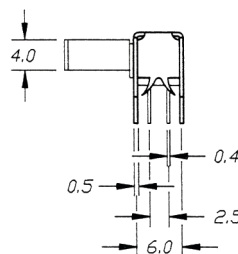
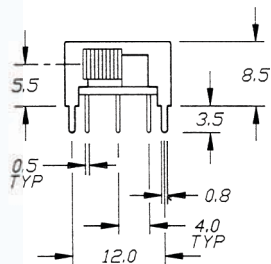
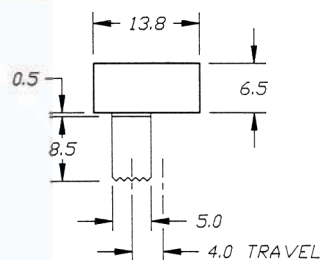


SCHEMATIC

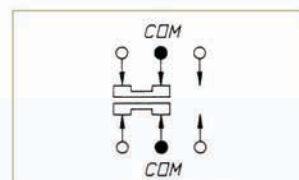
Model No.	L
EG2215	3.5
EG2215A	6



EG 2219

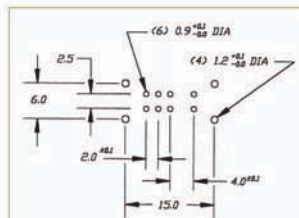
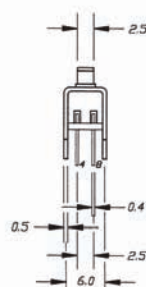
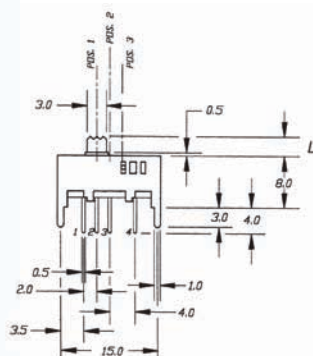
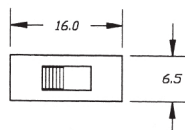


P.C. MOUNTING

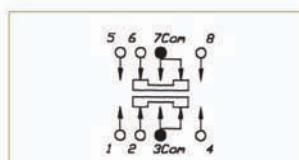


SCHEMATIC

EG 2301



P.C. MOUNTING



SCHEMATIC

Model No.	L
EG2301	3
EG2301A	6
EG2301B	9
EG2301C	12




SERIES EG SWITCHES

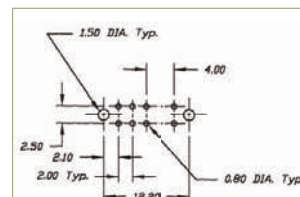
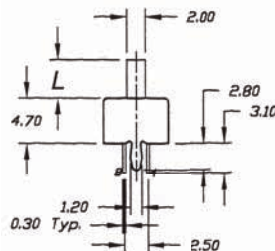
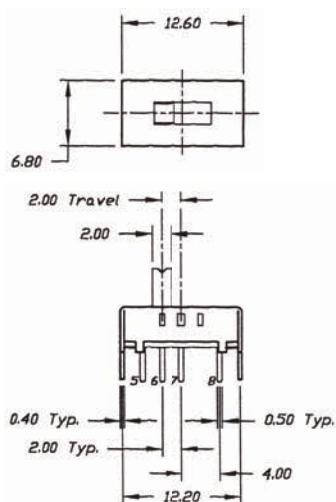
SLIDE SWITCHES

TACT
SWITCHESNAVIGATION
SWITCHESPUSHBUTTON
SWITCHESTOGGLE
SWITCHESROCKER
SWITCHESSLIDE
SWITCHESSNAP-ACTION
SWITCHESDIP
SWITCHESKEYLOCK
SWITCHESROTARY
SWITCHESDETECTOR
SWITCHESCAP
OPTIONS

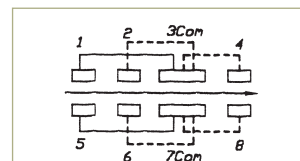
EG 2305



Model No.	L
EG2305	4
EG2305A	2



P.C. MOUNTING

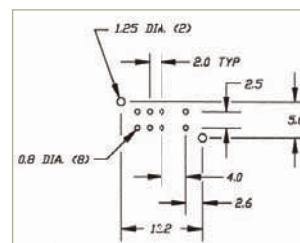
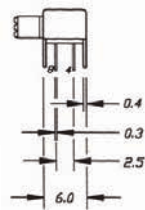
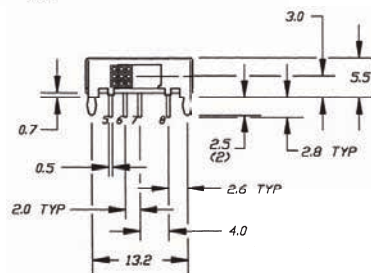
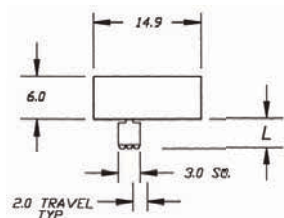


SCHEMATIC

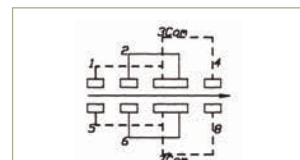
EG 2308



Model No.	L
EG2308	4
EG2308A	6



P.C. MOUNTING

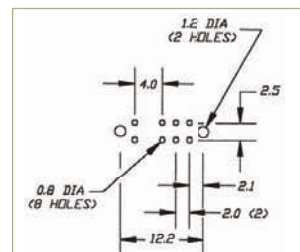
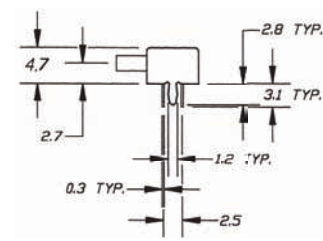
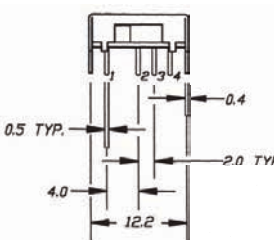
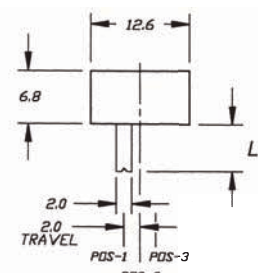


SCHEMATIC

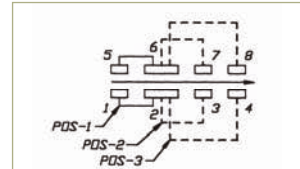
EG 2310



Model No.	L
EG2310	6
EG2310A	4



P.C. MOUNTING



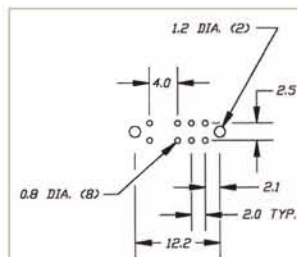
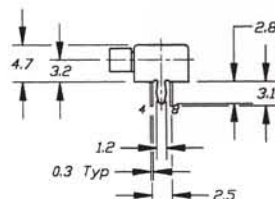
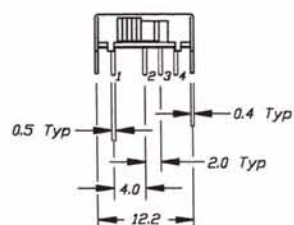
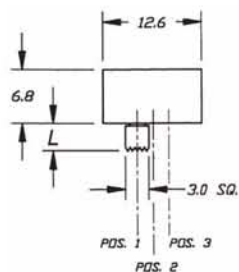
SCHEMATIC



EG 2315

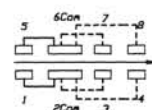


Model No.	L
EG2315	3.5
EG2315A	6

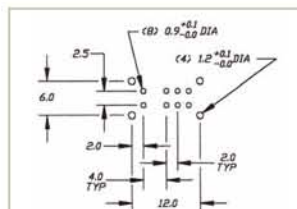
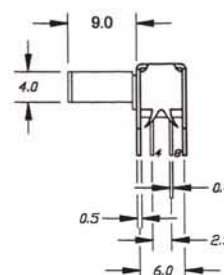
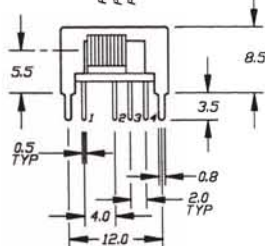
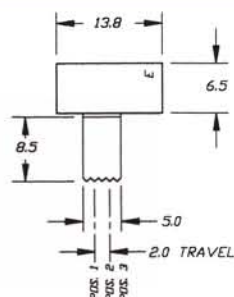


P.C. MOUNTING

SCHEMATIC

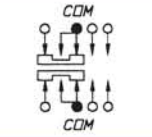


EG 2319

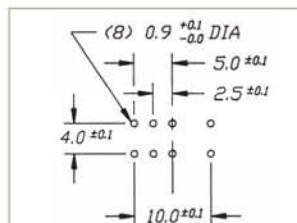
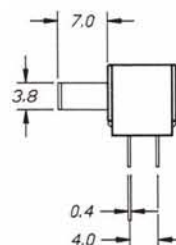
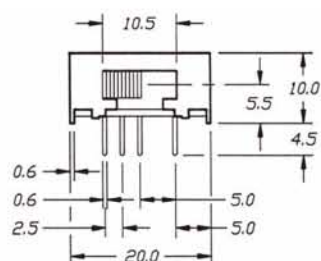
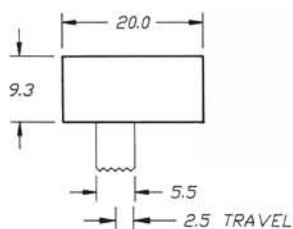


P.C. MOUNTING

SCHEMATIC

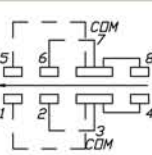


EG 2322



P.C. MOUNTING

SCHEMATIC





SERIES EG SWITCHES

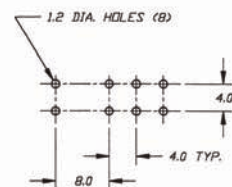
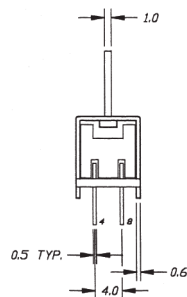
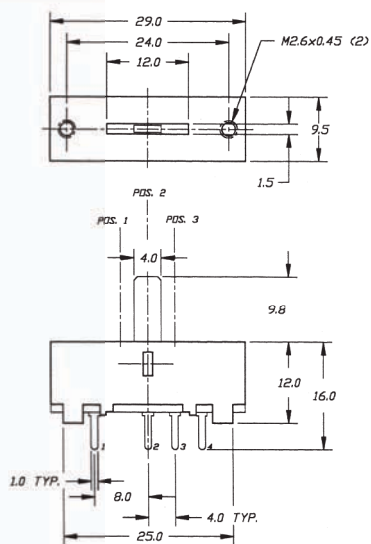
SLIDE SWITCHES

TACT
SWITCHESNAVIGATION
SWITCHESPUSHBUTTON
SWITCHESTOGGLE
SWITCHESROCKER
SWITCHESSLIDE
SWITCHESSNAP-ACTION
SWITCHESDIP
SWITCHESKEYLOCK
SWITCHESROTARY
SWITCHESDETECTOR
SWITCHESCAP.
OPTIONS

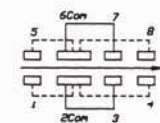
EG 2323



Model No.	Mtg. Hole
EG2323	None
EG2323A	M2.6 x P0.45



P.C. MOUNTING

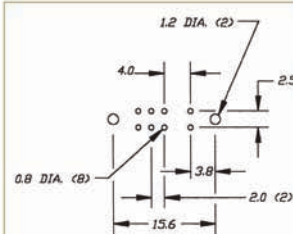
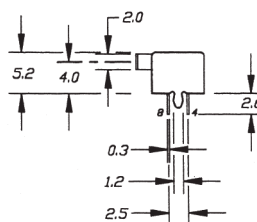
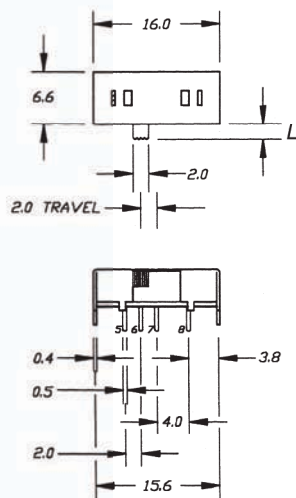


SCHEMATIC

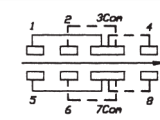
EG 2325



Model No.	L
EG2325	2
EG2325A	6



P.C. MOUNTING



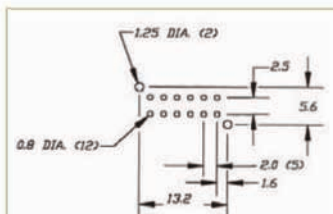
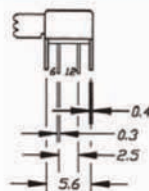
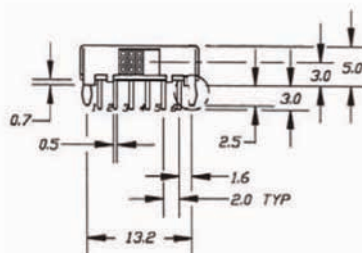
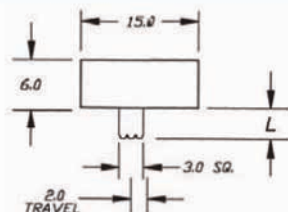
SCHEMATIC



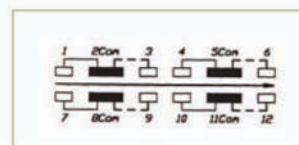
EG 4208



Model No.	L
EG4208	4
EG4208A	6

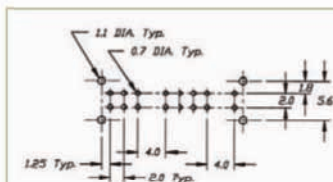
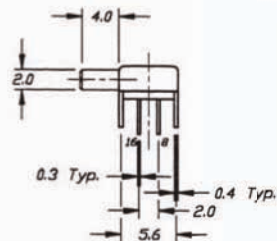
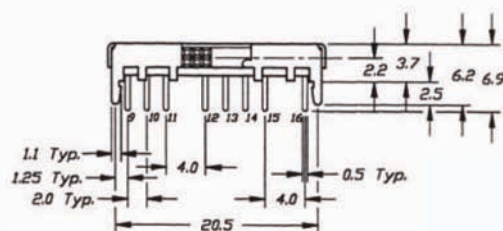
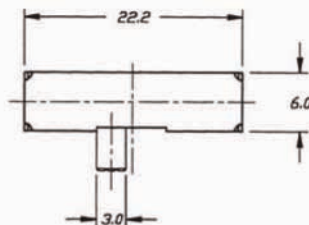


P.C. MOUNTING

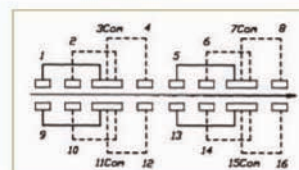


SCHEMATIC

EG 4311



P.C. MOUNTING



SCHEMATIC

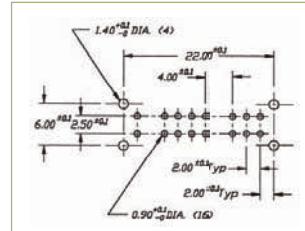
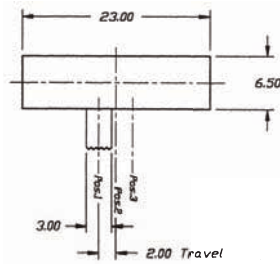



SERIES EG SWITCHES

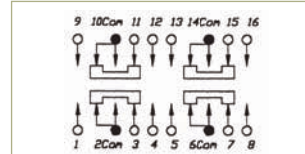
SLIDE SWITCHES

TACT
SWITCHESNAVIGATION
SWITCHESPUSHBUTTON
SWITCHESTOGGLE
SWITCHESROCKER
SWITCHESSLIDE
SWITCHESSNAP-ACTION
SWITCHESDIP
SWITCHESKEYLOCK
SWITCHESROTARY
SWITCHESDETECTOR
SWITCHESCAP
OPTIONS

EG 4319

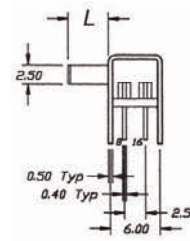
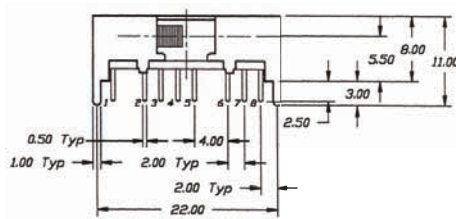


P.C. MOUNTING

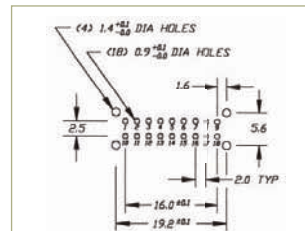
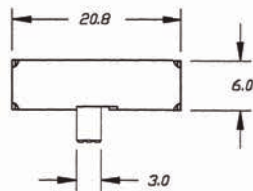


SCHEMATIC

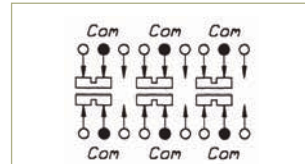
Model No.	L
EG4319	5
EG4319A	6



EG 6201



P.C. MOUNTING



SCHEMATIC

