

R1: Test Run 8/16/2022

Created On	8/16/2022			
Completed	No			
Passed	Blocked	Untested	Retest	Failed
43% (3/7)	0% (0/7)	0% (0/7)	29% (2/7)	29% (2/7)

Test Cases

Test Cases 7

T1: Registration with valid data

Status	Type	Priority	Estimate
Passed	Functional	High	3 minutes
References	Automation Type		
None	None		

Steps

1	Go to exdrive.com.ua	The site should open and the user can see the main page of the site
2	Go to the register tab	The page with registration fields should open
3	Enter correct email: oly.dfg@gmail.com Enter correct password: e45t6yhy	The user's data are valid
4	Click on the registration button	The user should be registered

Results

Passed	This test was marked as 'Passed'.	
Oxana S. 8/16/2022 12:07 PM	Steps	
Assigned To Oxana S.	1	Go to exdrive.com.ua
	Expected Result	
	The site should open and the user can see the main page of the site	
	2	Go to the register tab
	Expected Result	
	The page with registration fields should open	
	3	Enter correct email: oly.dfg@gmail.com Enter correct password: e45t6yhy
	Expected Result	



16.08.2022, 15:15		Test Run 8/16/2022 - TestRail	
		The user's data are valid	
		4 Click on the registration button	
		Expected Result	
		The user should be registered	
Untested		This test was marked as 'Untested'.	
Oxana S. 8/16/2022 12:07 PM			

T2: Registration with empty field

Status	Type	Priority	Estimate
Passed	Functional	High	3 minutes
References	Automation Type		
None	None		
Steps			
1	Go to exdrive.com.ua	The site should open and the user can see the main page of the site	
2	Click to registrate	The registration form should open	
3	Leave the email and password input fields empty	The user should see a validation error notification	
4	Click registration button	The user should not able to continue registration	
Results			
Passed		This test was marked as 'Passed'.	
Oxana S. 8/16/2022 12:08 PM		Steps	
Assigned To Oxana S.	1	Go to exdrive.com.ua	
	Expected Result		
	The site should open and the user can see the main page of the site		
	2	Click to registrate	
	Expected Result		
	The registration form should open		
	3	Leave the email and password input fields empty	
	Expected Result		
	The user should see a validation error notification		

5



16.08.2022, 15:15

Test Run 8/16/2022 - TestRail

4

Click registration button

Expected Result

The user should not able to continue registration

Untested

Oxana S.
8/16/2022 12:07 PM

This test was marked as 'Untested'.

T3: Registration with invailid data

Status	Type	Priority	Estimate
Passed	Functional	High	3 minutes
References	Automation Type		
None	None		

Steps

1	Go to the site exdrive.com.ua	The site should open and the user can see the main page of the site
2	Click to register	The registration page should open
3	Enter incorrect value like '12345678910' as login and leave the password field empty	The user should see error message "Username 1233456678910" is not registered on the site. If you forget your username, please use your email address instead'

Results

Passed

Oxana S.
8/16/2022 12:08 PM

This test was marked as 'Passed'.

Steps

1

Go to the site exdrive.com.ua

Expected Result

The site should open and the user can see the main page of the site

2

Click to register

Expected Result

The registration page should open

3

Enter incorrect value like '12345678910' as login and leave the password field empty

Expected Result

The user should see error message "Username 1233456678910" is not registered on the site.
If you forget your username, please use your email address instead'

Untested

This test was marked as 'Untested'.

5

T4: Adding the products to the cart from the category 'Мотоцикли'

Status	Type	Priority	Estimate
Failed	Functional	Medium	3 minutes
References	Automation Type		
None	None		

Steps

1	Open exdrive.com.ua	The site should open and the user can see the main page of the site
2	Click on category 'Мотоцикли'	The user should see all products from the category 'Мотоцикли' separated by page
3	Scroll down and add the last item to the cart	The product should add to the cart
4	Click on Review the cart	The shopping cart should open and the product should be on the shopping cart
5	Click on to order the product	The order page should open and the user can select the method of purchase order

Results

Failed	This test was marked as 'Failed'.
Oxana S. 8/16/2022 12:09 PM	Steps
Assigned To Oxana S.	1 Open exdrive.com.ua
Defects Bug is on the 3 step	Expected Result
	The site should open and the user can see the main page of the site
	2 Click on category 'Мотоцикли'
	Expected Result
	The user should see all products from the category 'Мотоцикли' separated by page
	3 Scroll down and add the last item to the cart
	Expected Result
	The product should add to the cart
	4 Click on Review the cart
	Expected Result
	The shopping cart should open and the product should be on the shopping cart
	5



16.08.2022, 15:15

Test Run 8/16/2022 - TestRail

Click on to order the product

Expected Result

The order page should open and the user can select the method of purchase order

Untested

Oxana S.
8/16/2022 12:07 PM

This test was marked as 'Untested'.

T5: Adding 10 products to the cart

Status	Type	Priority	Estimate
Failed	Functional	Medium	4 minutes
References	Automation Type		
None	None		
Steps			
1	Go to exdrive.com.ua	The site should open and the user can see the main page of the site	
2	Open the category 'Мотоцикли'	The products page should open and the user can see all products from the category 'Мотоцикли'.	
3	Sort products by increasing the price	The products should be filtered	
4	Scroll down and select product 'BAJAJ BOXER 100'	The page with product 'BAJAJ BOXER 100' should be open and user can add the product to the cart	
5	Add 'BAJAJ BOXER 100' product to the cart	The 'BAJAJ BOXER 100' product should be adding to the cart	
6	Open the shopping cart	The product should be on the shopping cart and the user can order this product	
7	Enter '100' in the count field and update the cart	The price should be changed according to the quantity and the user can continue to order	
8	Order the selected product	User can order the product and choose the payment method	

Results

Failed

Oxana S.
8/16/2022 12:11 PM

Assigned To
Oxana S.


This test was marked as 'Failed'.

Steps

1 Go to exdrive.com.ua

Expected Result

5



Defects
Bug is on the 5 step

The site should open and the user can see the main page of the site

2 Open the category 'Мотоцикли'

Expected Result

The products page should open and the user can see all products from the category 'Мотоцикли'.

3 Sort products by increasing the price

Expected Result

The products should be filtered

4 Scroll down and select product 'BAJAJ BOXER 100'

Expected Result

The page with product 'BAJAJ BOXER 100' should be open and user can add the product to the cart

5 Add 'BAJAJ BOXER 100' product to the cart

Expected Result

The 'BAJAJ BOXER 100' product should be adding to the cart

6 Open the shopping cart

Expected Result

The product should be on the shopping cart and the user can order this product

7 Enter '100' in the count field and update the cart

Expected Result

The price should be changed according to the quantity and the user can continue to order

8 Order the selected product

Expected Result

User can order the product and choose the payment method

Untested

This test was marked as 'Untested'.

Oxana S.
8/16/2022 12:07 PM

T6: Adding the invalid number of product to the cart field

Status

Retest

References

None

Type

Functional

Automation Type

None


Priority

Medium

Estimate

3 minutes

Steps



1	Go to exdrive.com.	The site should open and the user can see the main page of the site
2	Click on the header 'Мопеди' on the top of the page	The products from the category 'Мопеди' should open
3	Add the product to the cart	The user should see the message 'the product added to the cart'
4	Click on Review the cart	The shopping cart should opened and user can order the product
5	Enter '-' in the number input field	The user should see a message "Please type a number" and can't continue to order the product

Results

Retest Oxana S. 8/16/2022 12:11 PM	This test was marked as 'Retest'. Steps 1 Go to exdrive.com. Expected Result The site should open and the user can see the main page of the site 2 Click on the header 'Мопеди' on the top of the page Expected Result The products from the category 'Мопеди' should open 3 Add the product to the cart Expected Result The user should see the message 'the product added to the cart' 4 Click on Review the cart Expected Result The shopping cart should opened and user can order the product 5 Enter '-' in the number input field Expected Result The user should see a message "Please type a number" and can't continue to order the product
Untested Oxana S. 8/16/2022 12:07 PM	This test was marked as 'Untested'.

T7: Order with empty number field on the cart



16.08.2022, 15:15

Test Run 8/16/2022 - TestRail

Status	Type	Priority	Estimate
Retest	Functional	Medium	3 minutes
References	Automation Type		
None	None		

Steps

1	Go to exdrive.com.ua	The site should open and the user can see the main page of the site
2	Click on 'Квадроцикли' on the menu items	A list of the products from the category 'Квадроцикли' should be displayed
3	Add the first product on the shopping cart	The product should be in the shopping cart and the user can continue ordering
4	Set product "count" field to empty	Shopping cart should not contain any products
5	Update the shopping cart	The cart should be updated
6	Click "order" button	The message should be displayed "User can't order the product, please enter the count of the products"

Results

Retest

Oxana S.
8/16/2022 12:11 PM

This test was marked as 'Retest'.

Steps

1

Go to exdrive.com.ua

Expected Result

The site should open and the user can see the main page of the site

2

Click on 'Квадроцикли' on the menu items

Expected Result

A list of the products from the category 'Квадроцикли' should be displayed

3

Add the first product on the shopping cart

Expected Result

The product should be in the shopping cart and the user can continue ordering

4

Set product "count" field to empty

Expected Result

Shopping cart should not contain any products


5

Update the shopping cart

Expected Result

The cart should be updated

5



6

Click "order" button

Expected Result

The message should be displayed "User can't order the product, please enter the count of the products"

Untested

Oxana S.
8/16/2022 12:07 PM

This test was marked as 'Untested'.

