

HR ANALYTICS DASHBOARD

Count of Employees

1470

Count of Attrition

237

Attrition Rate

16.1%

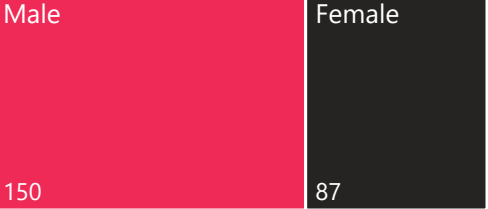
OverTime Rate

28.3%

Average Salary

7 tys.

Gender

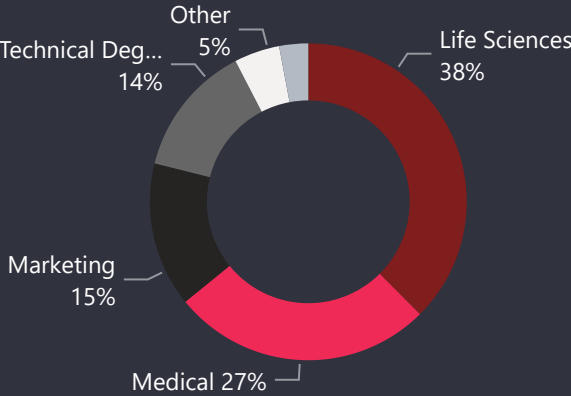


Human Resources

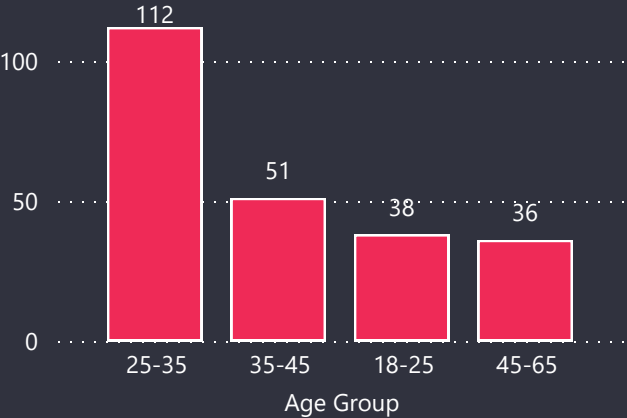
Research & Development

Sales

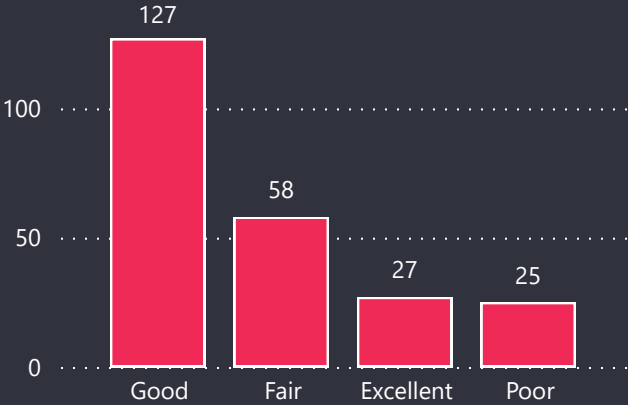
Attrition by Education



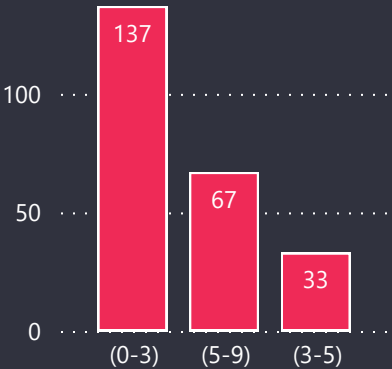
Attrition by Age



Attrition by Work-Life Balance



Attrition by Number of Companies Worked



JobRole	Dissatisfied	Satisfied	Very Dissatisfied	Very Satisfied	Suma
Healthcare Representative	2	1	2	4	9
Human Resources	2	3	5	2	12
Laboratory Technician	8	21	20	13	62
Manager	2	1	1	1	5
Manufacturing Director	2	4	2	2	10
Research Director	1	1	0	0	2
Research Scientist	10	15	13	9	47
Sales Executive	9	18	16	14	57
Sales Representative	10	9	7	7	33
Suma	46	73	66	52	237

Attrition by Job Role

