

# COVID19 DASHBOARD

Jan 2020 - June 2022

Confirmed Cases

151,333,743,548

Confirmed Deaths

2,652,817,061

Rate

1.75%

Year

2020.00  
2021.00  
2022.00

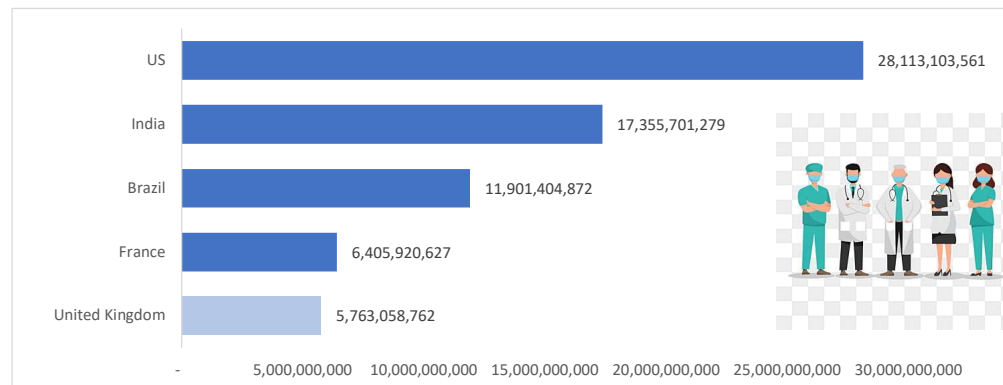
Month

Jan  
Feb  
Mar

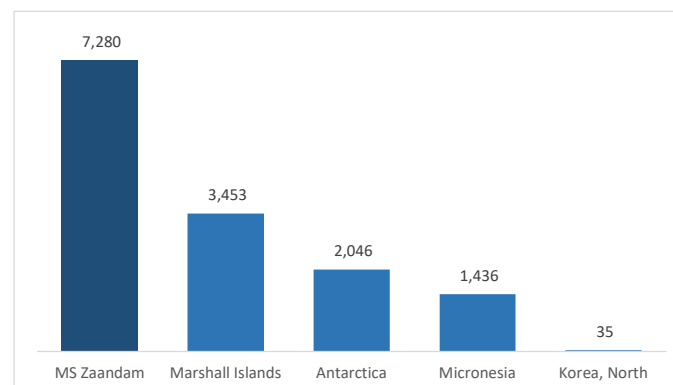
Day

1  
2  
3  
4

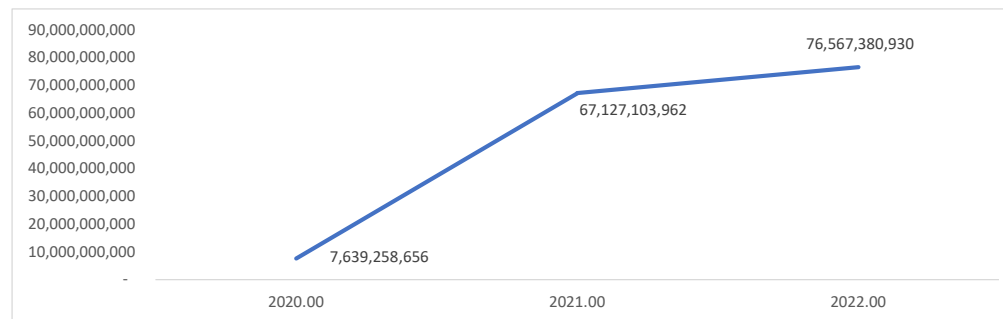
**Top 5 Countries with the Highest Prevalence of COVID19**  
United States have the highest prevalence (confirmed cases) of COVID19 infection



**Bottom 5 Countries with the Lowest Prevalence of COVID19**  
North Korea have the lowest prevalence (confirmed cases) of COVID19 infection



**Cummulative Yearly Confirmed Cases of COVID19 since 2020**



**Cummulative Monthly Confirmed Cases of COVID19 since 2020**



**Summary of Confirmed Cases of COVID19 since 2020**

Sum of Confirmed	Column Labels			
Row Labels	2020.00	2021.00	2022.00	Grand Total
Jan	38,557	2,923,435,525	10,271,812,365	13,195,286,447
Feb	1,672,161	3,061,920,061	11,567,556,254	14,631,148,476
Mar	8,978,631	3,768,214,400	14,375,482,899	18,152,675,930
Apr	63,426,829	4,207,765,524	15,090,113,487	19,361,305,840
May	145,051,619	5,050,253,943	16,181,751,366	21,377,056,928
Jun	246,749,081	5,319,878,419	9,080,664,559	14,647,292,059
Jul	431,733,070	5,895,986,649		6,327,719,719
Aug	672,087,254	6,466,423,215		7,138,510,469
Sep	895,479,393	6,811,513,087		7,706,992,480
Oct	1,229,371,490	7,472,577,316		8,701,948,806
Nov	1,647,983,185	7,654,758,978		9,302,742,163
Dec	2,296,687,386	8,494,376,845		10,791,064,231
Grand Total	7,639,258,656	67,127,103,962	76,567,380,930	151,333,743,548



