

Cucumber Report

26.Haz.2022 16:40:25

Start : Haz 26, 4:39:19.269 PM

End : Haz 26, 4:40:23.573 PM

Duration : 1 m 4.304 s

Features

Scenarios

Steps

PASSED - 1

FAILED - 0

SKIPPED - 0

PASSED - 1

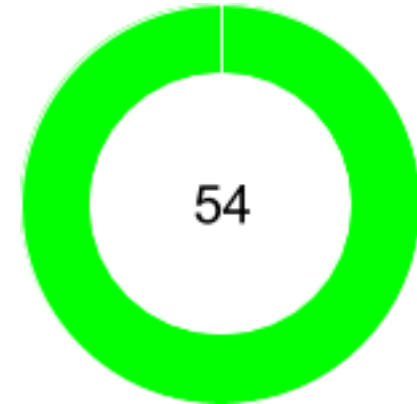
FAILED - 0

SKIPPED - 0

PASSED - 54

FAILED - 0

SKIPPED - 0

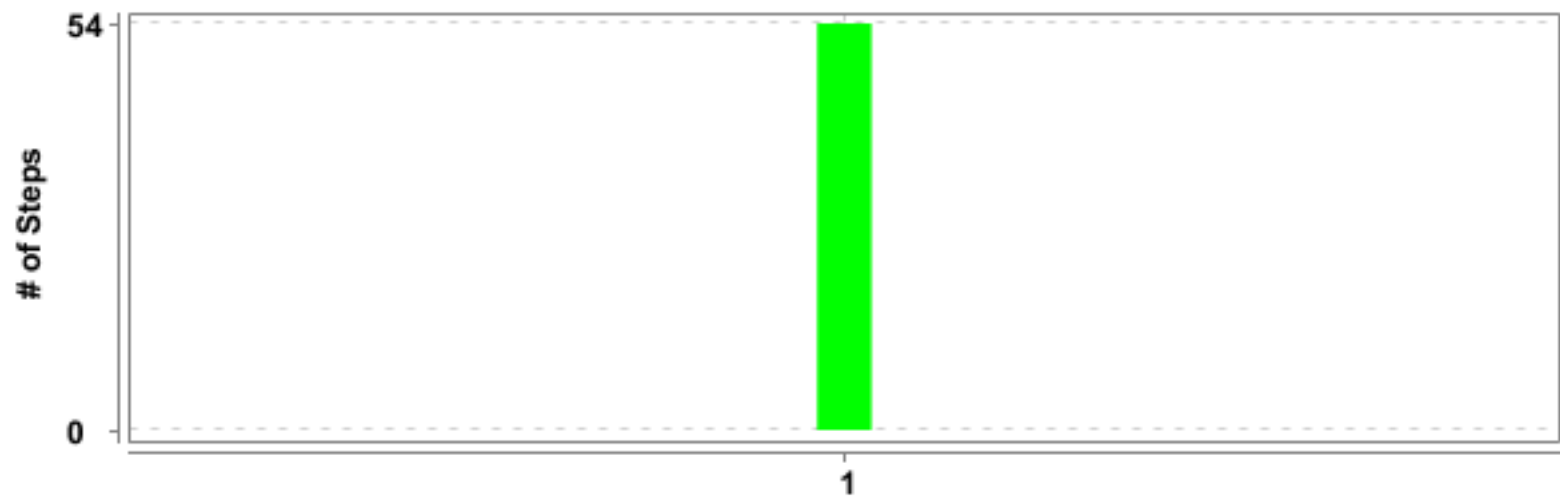


Feature		Scenario				Step			
Name	Duration	T	P	F	S	T	P	F	S
<u>Full Scenario</u>	1 m 4.304 s	1	1	0	0	54	54	0	0

Tag	Scenario				Feature			
Name	<i>T</i>	<i>P</i>	<i>F</i>	<i>S</i>	<i>T</i>	<i>P</i>	<i>F</i>	<i>S</i>
@FullScenario	1	1	0	0	1	1	0	0
@OrderAProduct	1	1	0	0	1	1	0	0





#	Feature Name	T	P	F	S	Duration
1	<u>Full Scenario</u>	1	1	0	0	1 m 4.304 s

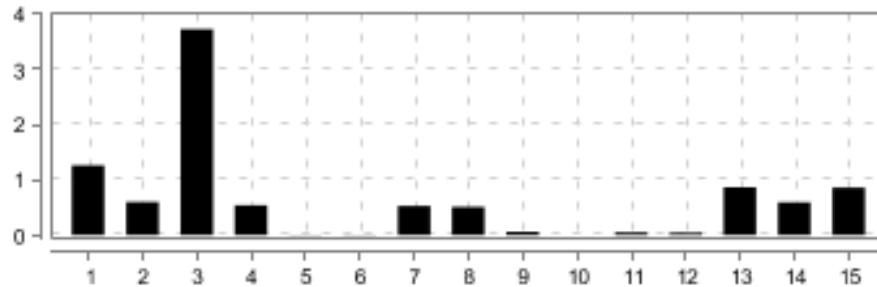
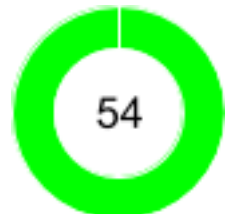


#	Feature Name	Scenario Name	T	P	F	S	Duration
1	Full Scenario	Login, Filter Products, Add a Product to the Cart, Complete the Order	54	54	0	0	1 m 4.294 s

Full Scenario

PASSED	DURATION - 1 m 4.304 s	Scenarios Total - 1 Pass - 1 Fail - 0 Skip - 0		Steps Total - 54 Pass - 54 Fail - 0 Skip - 0	
/ 4:39:19.269 PM // 4:40:23.573 PM /					

Login, Filter Products, Add a Product to the Cart, Complete the Order

<div>PASSED</div> <div>DURATION - 1 m 4.294 s</div>	<div></div>	<div>Steps</div> <div>Total - 54</div> <div>Pass - 54</div> <div>Fail - 0</div> <div>Skip - 0</div>	<div></div>
<div>/ 4:39:19.279 PM // 4:40:23.573 PM /</div>			
<div>Full Scenario</div>			
<div>@FullScenario @OrderAProduct</div>			

#	Step / Hook Details	Status	Duration
1	Given User opens LcWaikiki App	PASSED	1.262 s
2	When User clicks "Skip Button" element in tutorial page	PASSED	0.597 s
3	Then User should see "Hoş geldin" text in "Welcome Header" element in homepage	PASSED	3.731 s
4	When User clicks "Profile" bottom navigation button	PASSED	0.538 s
5	Then User should see "Email Radio Button" element in login page	PASSED	0.002 s
6	Then User should see "Phone Radio Button" element in login page	PASSED	0.001 s
7	Then User should see "Email Input Container" element in login page	PASSED	0.525 s
8	Then User should see "Password Input Container" element in login page	PASSED	0.507 s
9	Then User should see "Show Password Icon" element in login page	PASSED	0.056 s
10	Then User should see "Forgot Password Link" element in login page	PASSED	0.000 s
11	Then User should see "Login Button" element in login page	PASSED	0.046 s
12	Then User should see "Sign Up Button" element in login page	PASSED	0.042 s
13	When User fills out the "Email" input container with "vba98041@zcrd.com" in login page	PASSED	0.861 s
14	When User fills out the "Password" input container with "3ZxP9PEkn2tYQad" in login page	PASSED	0.589 s
15	When User clicks "Login Button" element in login page	PASSED	0.856 s

#	Step / Hook Details	Status	Duration
16	When User clicks "Categories" bottom navigation button	PASSED	2.569 s
17	Then User should see "Kategoriler" text in "Page Title" element in categories page	PASSED	1.321 s
18	When User clicks "Kadın" element in categories page	PASSED	0.643 s
19	When User clicks "Bluz" subcategory in "Giyim" category in categories page	PASSED	6.633 s
20	Then User should see "Bluz" text in "Page Title" element in productList page	PASSED	1.504 s
21	When User clicks "Filtre" element in productList page	PASSED	0.531 s
22	Then User should see "FİLTRE" text in "Page Title" element in productList page	PASSED	0.985 s
23	When User filters "Renk" of the products by "Siyah" in productList page	PASSED	8.452 s
24	When User clicks the 1. item in the product list	PASSED	2.414 s
25	Then User should see "Product Image" element in product page	PASSED	2.717 s
26	Then User should see "Close Button" element in product page	PASSED	0.036 s
27	Then User should see "Expand Button" element in product page	PASSED	0.038 s
28	Then User should see "Product Name" element in product page	PASSED	0.039 s
29	Then User should see "Product Price" element in product page	PASSED	0.067 s
30	Then User should see "Add Favorites Button" element in product page	PASSED	0.031 s
31	Then User should see "Share Button" element in product page	PASSED	0.033 s
32	Then User should see "AddToCart Button" element in product page	PASSED	0.042 s
33	When User clicks the "Expand Button" element in product page	PASSED	1.728 s
34	Then User should see "Size Options" element in product page	PASSED	0.048 s
35	When User chooses "M" size in product page	PASSED	2.459 s
36	When User clicks the "AddToCart Button" element in product page	PASSED	3.124 s
37	Then User should see "GotoCart Pop Up" element in product page	PASSED	0.045 s
38	When User clicks the "GotoCart Button" element in product page	PASSED	0.394 s
39	Then User should see "Sepetim" text in "Page Title" element in cart page	PASSED	3.552 s
40	Then User should see "Product Name" element in cart page	PASSED	0.167 s
41	Then User should see "Product Code" element in cart page	PASSED	0.200 s
42	Then User should see "Product Quantity" element in cart page	PASSED	0.170 s
43	Then User should see "Product Size" element in cart page	PASSED	0.147 s
44	Then User should see "Complete Order Button" element in cart page	PASSED	0.041 s
45	Then User should see "Product Price" element in cart page	PASSED	0.026 s
46	Then User should see "Clear Basket Button" element in cart page	PASSED	0.033 s
47	Then User should see "Grand Total" element in cart page	PASSED	0.034 s
48	Then User should see "Apply Coupon Button" element in cart page	PASSED	0.034 s

#	Step / Hook Details	Status	Duration
49	Then User should see "Apply Coupon Input Area" element in cart page	PASSED	0.041 s
50	Then User should see "Close Button" element in cart page	PASSED	0.029 s
51	Then User should see "Order Summary" element in cart page	PASSED	0.033 s
52	Then User should see "Siyah" text in "Product Color" element in cart page	PASSED	0.168 s
53	When User clicks "Complete Order Button" element in cart page	PASSED	0.195 s
54	Then User should see "Delivery Type Selection Card" element in checkout page	PASSED	2.907 s