

# Cucumber Report

22.Haz.2022 00:04:58

**Start : Haz 22, 12:04:46.450 AM**

**End : Haz 22, 12:04:57.405 AM**

**Duration : 10.955 s**

*Features*

*Scenarios*

*Steps*

**PASSED - 1**

**FAILED - 0**

**SKIPPED - 0**

**PASSED - 1**

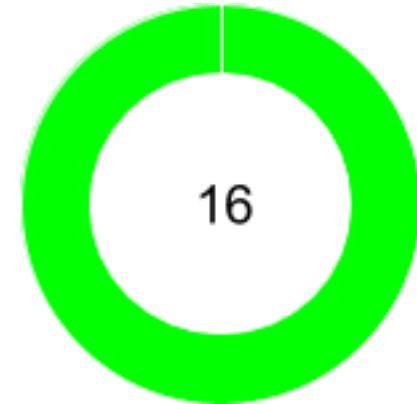
**FAILED - 0**

**SKIPPED - 0**

**PASSED - 16**

**FAILED - 0**

**SKIPPED - 0**

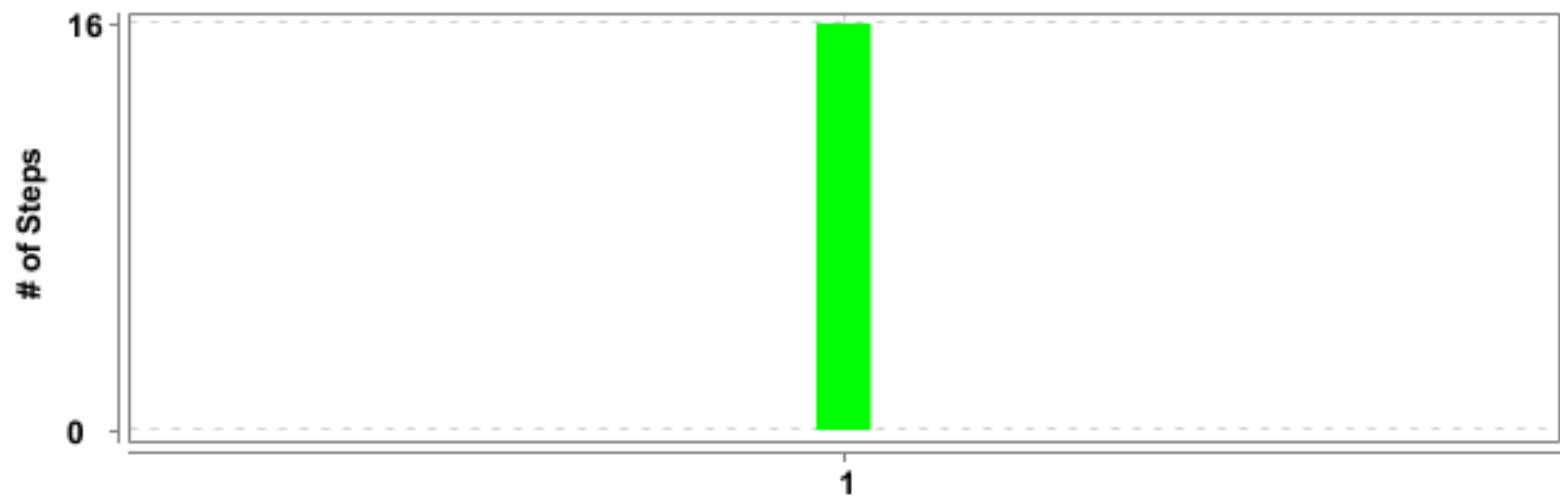


Feature		Scenario				Step			
Name	Duration	T	P	F	S	T	P	F	S
<u>Sign Up Page</u>	10.955 s	1	1	0	0	16	16	0	0

<b>Tag</b>	<b>Scenario</b>				<b>Feature</b>			
<b>Name</b>	<b><i>T</i></b>	<b><i>P</i></b>	<b><i>F</i></b>	<b><i>S</i></b>	<b><i>T</i></b>	<b><i>P</i></b>	<b><i>F</i></b>	<b><i>S</i></b>
@SignUpPage	1	1	0	0	1	1	0	0
@SignUp	1	1	0	0	1	1	0	0


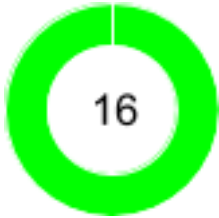


#	Feature Name	T	P	F	S	Duration
1	<u>Sign Up Page</u>	1	1	0	0	10.955 s

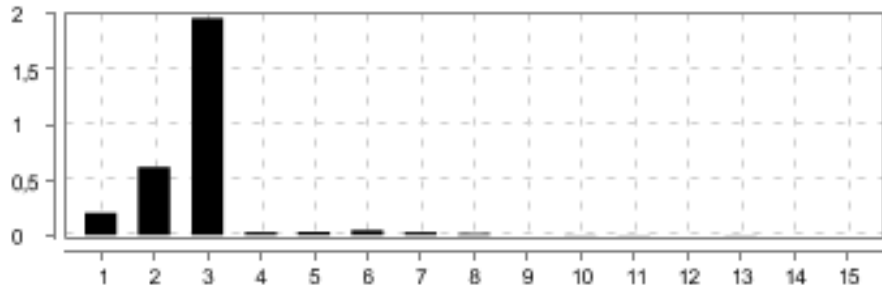
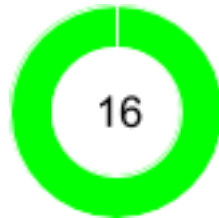


#	Feature Name	Scenario Name	T	P	F	S	Duration
1	<u>Sign Up Page</u>	<u>New User Registration</u>	16	16	0	0	10.955 s

## Sign Up Page

<b>PASSED</b>	<b>DURATION - 10.955 s</b>	Scenarios		Steps	
/ 12:04:46.450 AM // 12:04:57.405 AM /		Total - 1		Total - 16	
		Pass - 1		Pass - 16	
		Fail - 0		Fail - 0	
		Skip - 0		Skip - 0	

## New User Registration

<div>PASSED</div>	<div>DURATION - 10.955 s</div>	<div></div>	<div>Steps</div>	<div></div>
<div>/ 12:04:46.450 AM // 12:04:57.405 AM /</div>			<div>Total - 16</div>	
<div>Sign Up Page</div>			<div>Pass - 16</div>	
<div>@SignUpPage @SignUp</div>			<div>Fail - 0</div>	
			<div>Skip - 0</div>	

#	Step / Hook Details	Status	Duration
1	Given User is on home page	PASSED	0.201 s
2	When User hovers over Login button and clicks Sign Up Button	PASSED	0.615 s
3	Then User should see "Üye Ol - LC Waikiki" pageTitle	PASSED	1.967 s
4	Then User should see "SignUp Form Title" element	PASSED	0.026 s
5	Then User should see "Email Input Container" element	PASSED	0.028 s
6	Then User should see "Password Input Container" element	PASSED	0.043 s
7	Then User should see "Show Password Icon" element	PASSED	0.025 s
8	Then User should see "Phone Number input container" element	PASSED	0.015 s
9	Then User should see "Email CheckBox " element	PASSED	0.000 s
10	Then User should see "Call CheckBox " element	PASSED	0.001 s
11	Then User should see "SMS CheckBox " element	PASSED	0.001 s
12	Then User should see "Register Info Container " element	PASSED	0.000 s
13	Then User should see "Terms of Use CheckBox " element	PASSED	0.001 s
14	Then User should see "Clarification Text " element	PASSED	0.000 s
15	Then User should see "Sign Up Button " element	PASSED	0.000 s

#	Step / Hook Details	Status	Duration
16	Then User should see "Login Button " element	PASSED	0.001 s