

# Credit Card Transaction Report

Q4

Q3

Q2

Q1

Week\_Start\_Date

All



Revenue

57M

Total Interest

8M

Transaction  
Amount

46M

Transaction Count

667K

Low

Med

High

F

M

Gold

Blue

Silver

Platinum

Card_Category	Sum of Revenue	Sum of Total_Trans_Amt	Sum of Interest_Earned
---------------	----------------	------------------------	------------------------

Blue	47188612	37840749	66,14,172.62
------	----------	----------	--------------

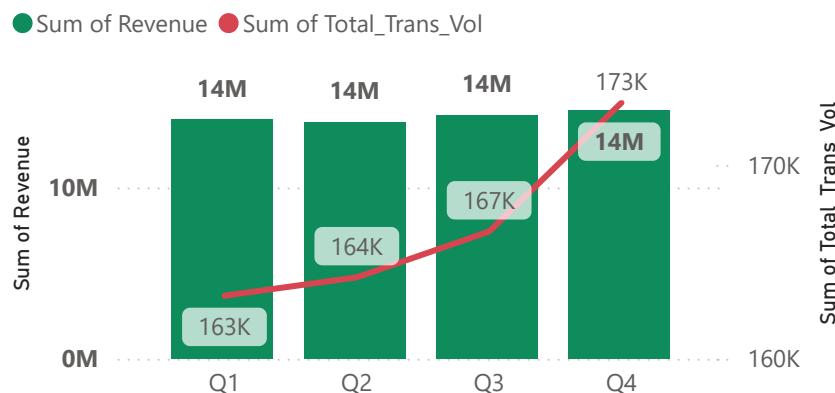
Silver	5659109	4647596	8,21,922.98
--------	---------	---------	-------------

Gold	2533682	2091362	3,84,755.16
------	---------	---------	-------------

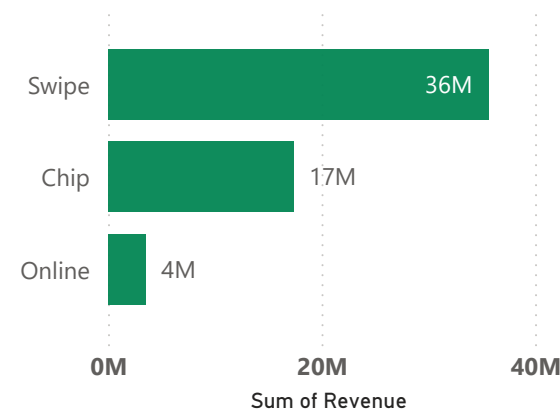
Platinum	1135608	953314	1,61,629.05
----------	---------	--------	-------------

Total	56517011	45533021	79,82,479.81
-------	----------	----------	--------------

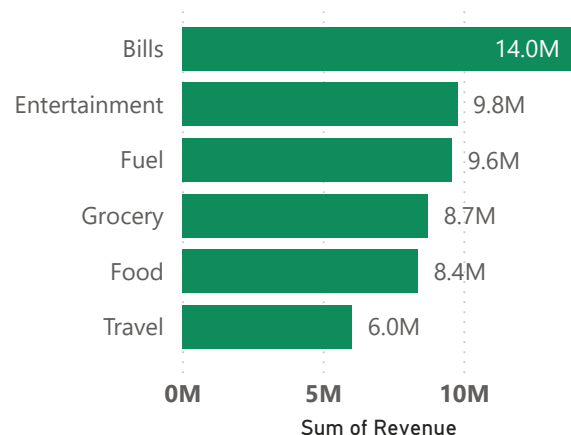
## QTR Revenue and Total Trans count



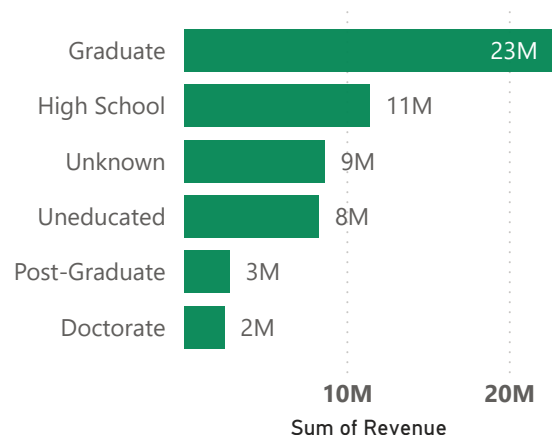
## Revenue by Transaction Type



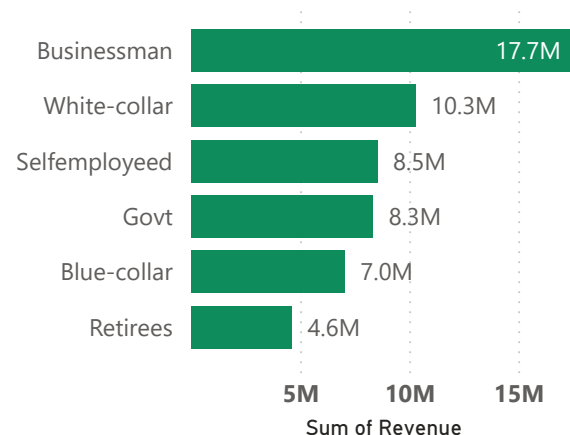
## Revenue by Expenditure Type



## Revenue by Education



## Revenue by Customer Job



## Revenue by Card Category

