

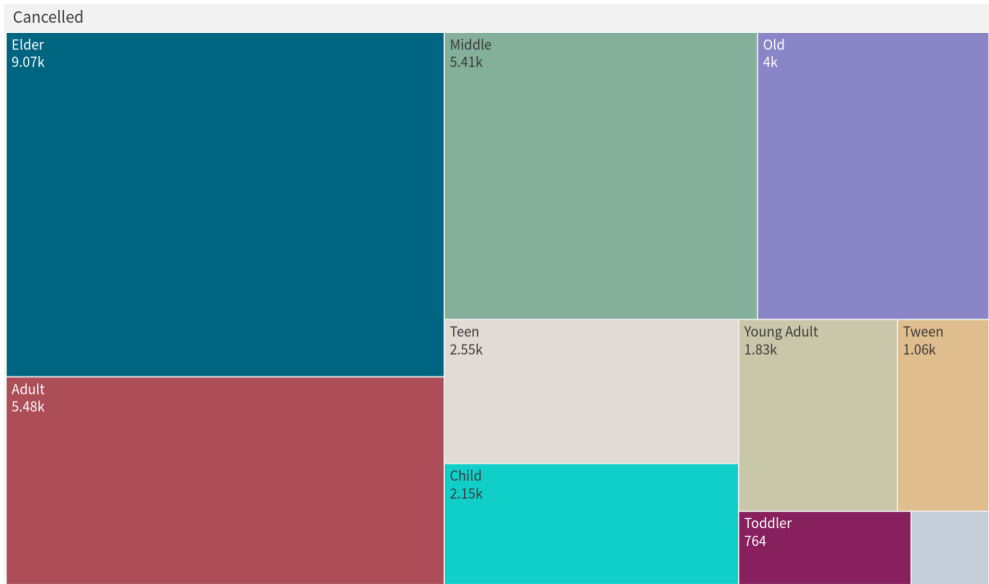
Total No. of Passengers

98.62k

No of Passengers effected b...

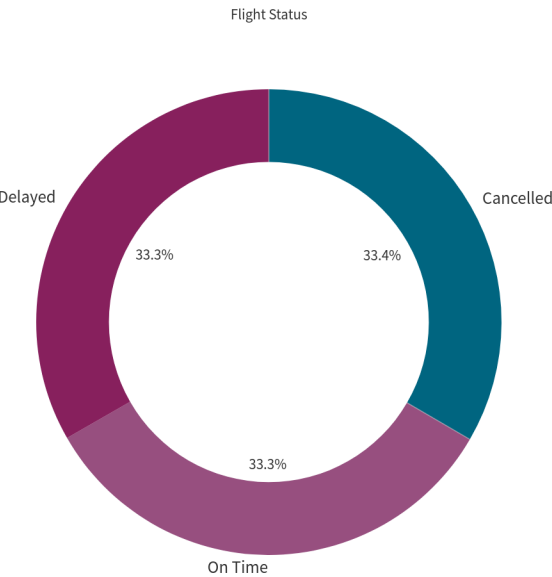
32.94k

Flight Status and AgeGroup

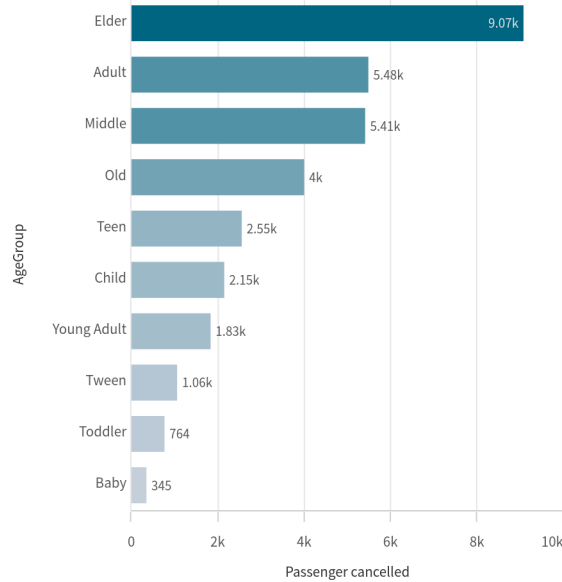


Flight Status: Cancelled

Flight Status

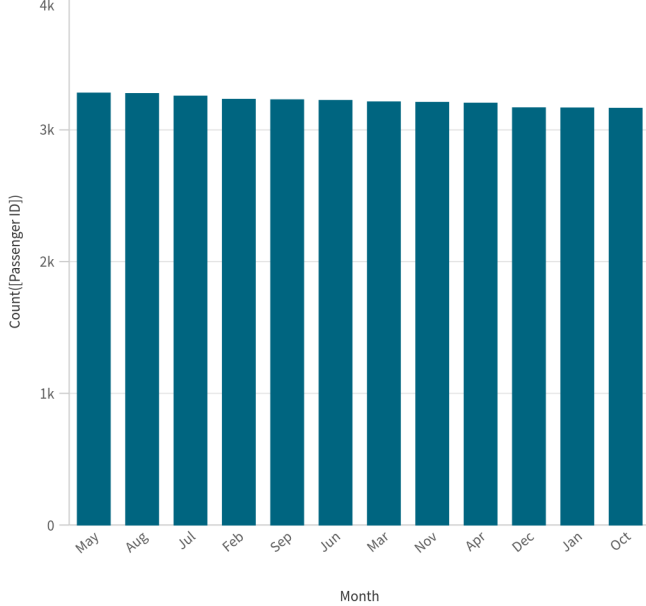


Passengers Cancelled



Flight Status: Cancelled

Monthly data



Week	countDistinct PassengerId
W19	1.97k
W24	1.96k
W28	1.93k
W15	1.93k
W11	1.91k
W50	1.91k
W07	1.9k
W37	1.9k
W46	1.89k
W41	1.84k
W02	1.84k
W32	1.68k
W33	1.63k
W45	1.36k
W06	1.35k
W20	1.34k
W10	1.33k



Data -YearQuarter

157.72k  
Count([Flight Statu...)

0 100



AgeGroup	age
Adult	18000
Baby	2000
Child	8000
Elder	28000
Middle	18000
Old	14000
Teen	10000
Toddler	3000
Tween	4000
Young A...	6000
	60000



North America			Oceania		Europe	
Delayed		On Time	Delayed	On Time	Delayed	Cancelled
Cancelled			Cancelled		On Time	
Asia			Africa		South America	
On Time	Cancelled	Delayed	On Time	Delayed	Cancelled	Delayed
			Cancelled		On Time	



passengers - nationality

Nationality

China 18.6%

Indonesia

Russia

Philippines

Brazil

Armenia

Ireland

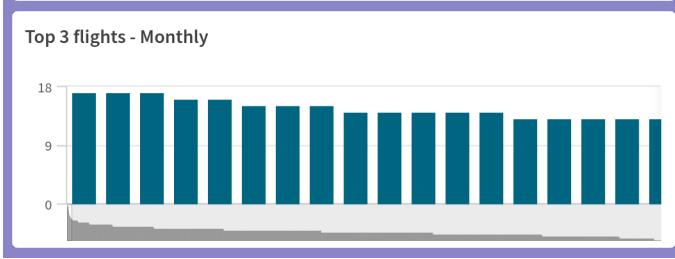
Venezuela

Albania

Norway

Malaysia

Croatia





# Exploring Insights from Synthetic Airline Data Analysis with Qlik



Total no . of Passenger

98.62k

No of Passengers effected by cancelled flights

32.94k

No of flights On time

32.85k

No of Passengers effected by Delayed flights

32.83k

Female Passenger

0

Male Passenger

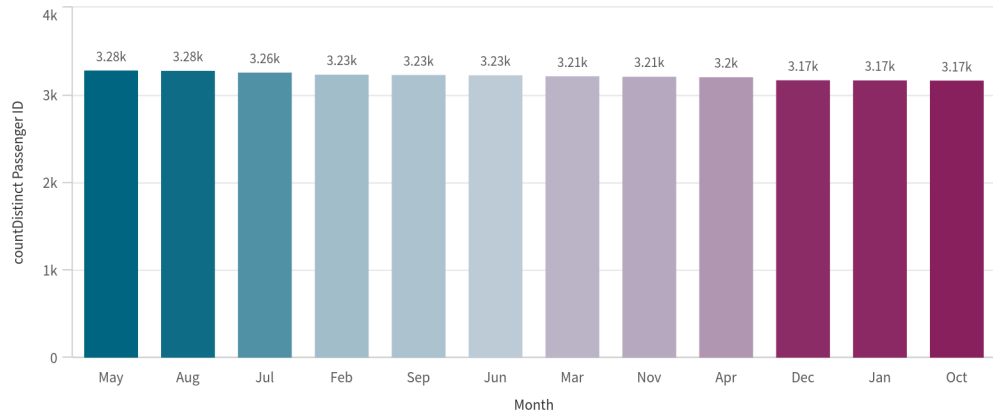
0

Gender

Female

Male

Total No of Passengers Travelled - Month Wise



Flight Status and AgeGroup

