

# ROAD ACCIDENT ANALYSIS

Road Surface

Dry

Weather Conditions

All

Total CY Casualties

132.0K

-10.5%

Total CY Accidents

98.7K

-10.5%

CY Fatal Casualties

1.9K

-29.0%

CY Serious Casualties

18.8K

-13.7%

CY Slight Casualties

111.2K

-9.5%

## CASUALTIES BY VEHICLE TYPE



Agricultural

263



Bike

10850



Bus

4470



Car

104702



Other

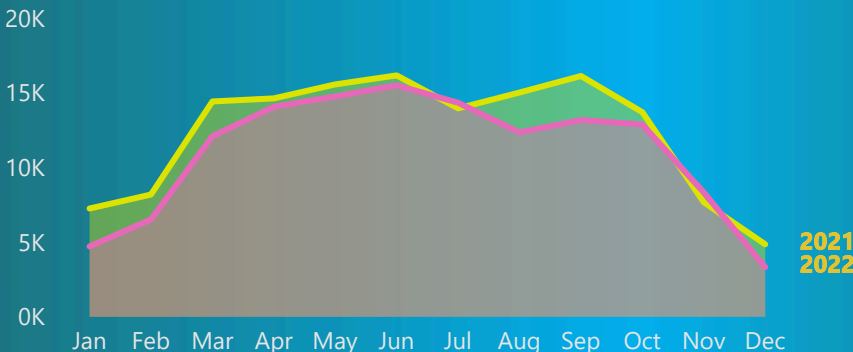
983



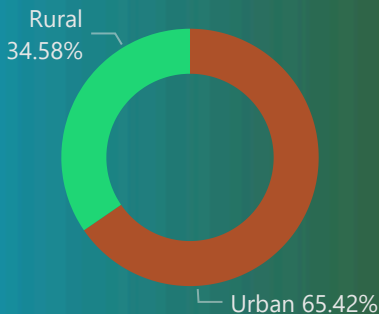
Van

10708

## CY Casualties vs PY Casualties Monthly Trend




## Casualties by Urban/Rural



## Casualties By Location



## Casualties by Road Type



CY Casualties

## Casualties by Light Condition

