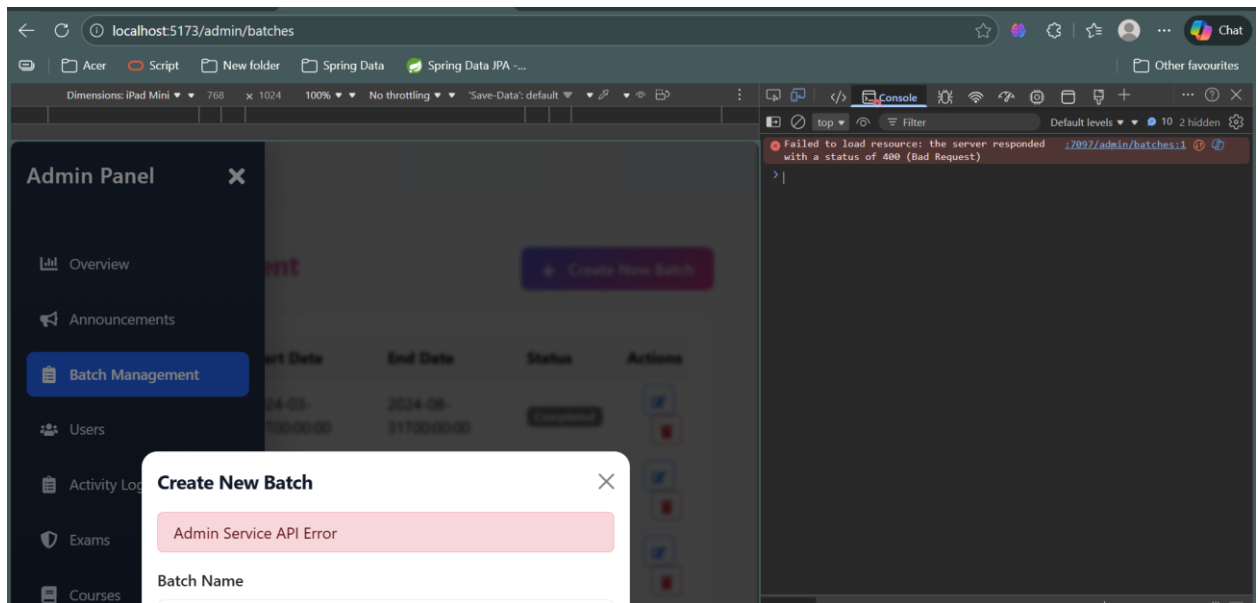
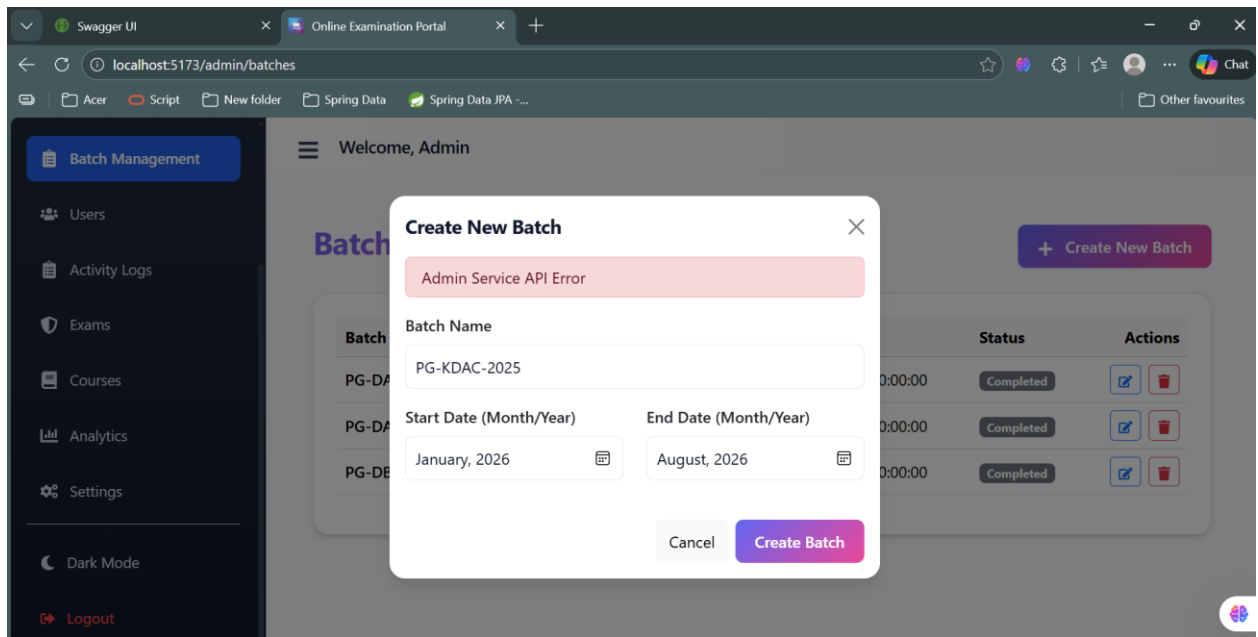
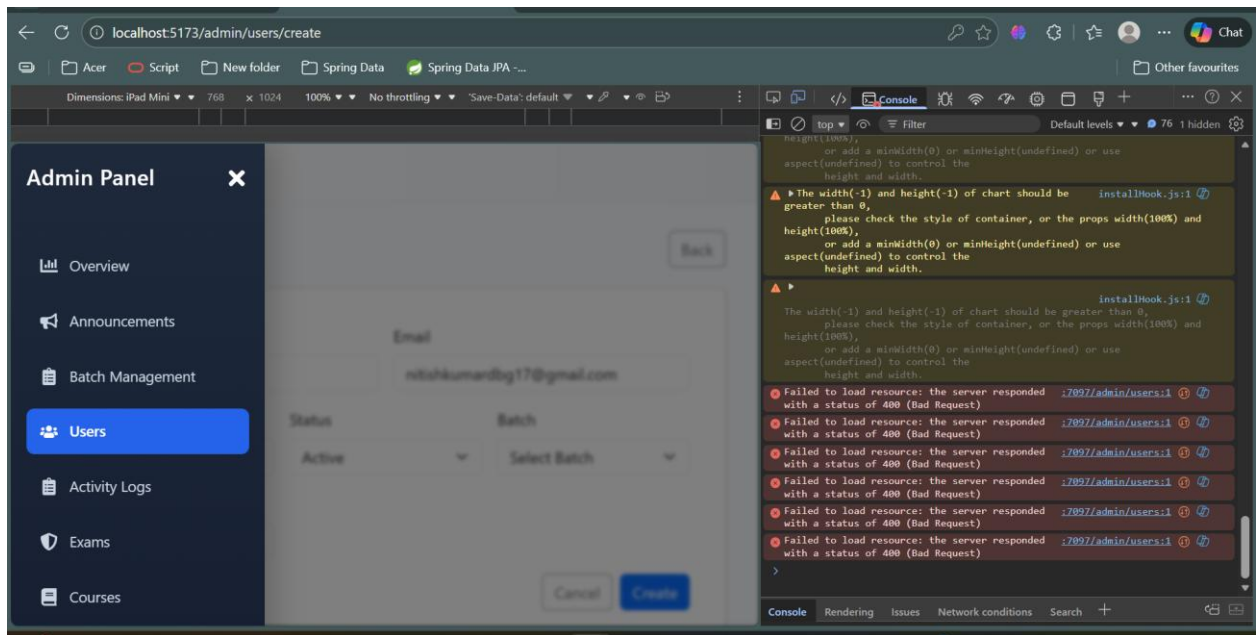


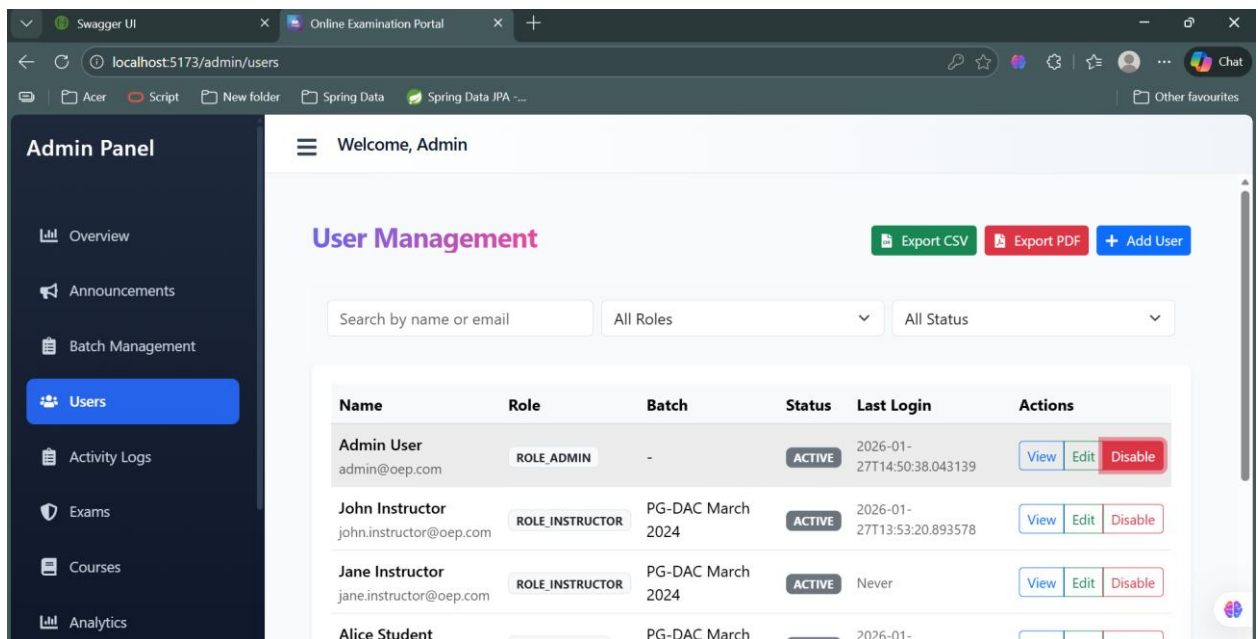
When I am trying to download the pdf, It is giving me this error.



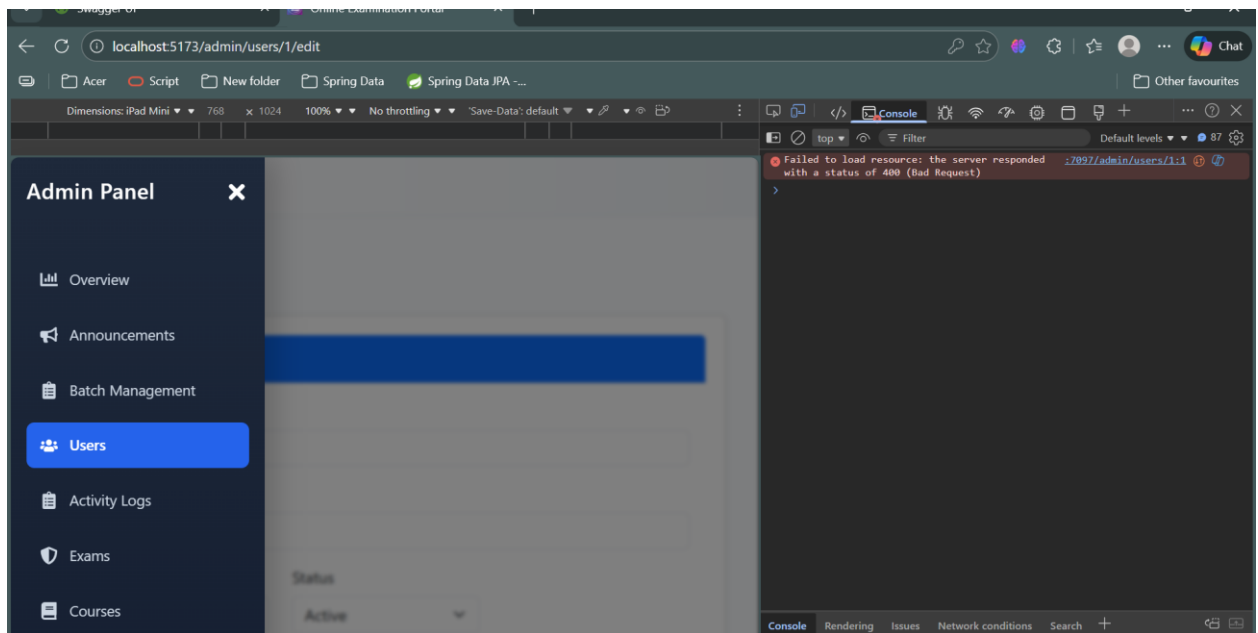
When I clicked on the create batch it is not doing anything and rendering the changes.



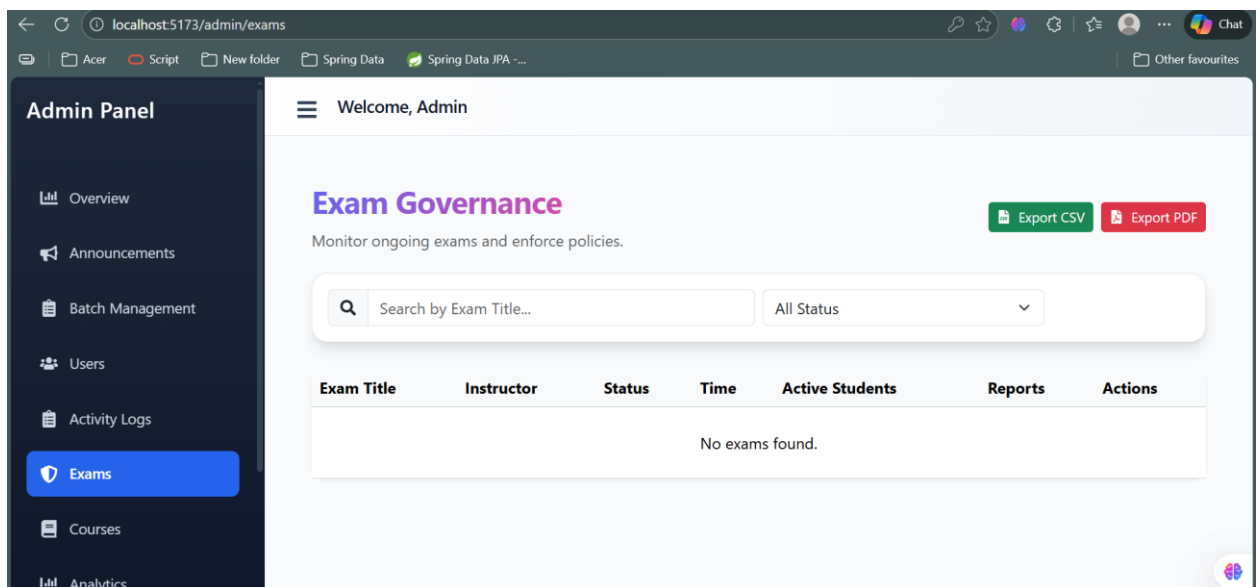
I am not able to create any user, and in the dropdown of selecting batch, there is no batches list coming.



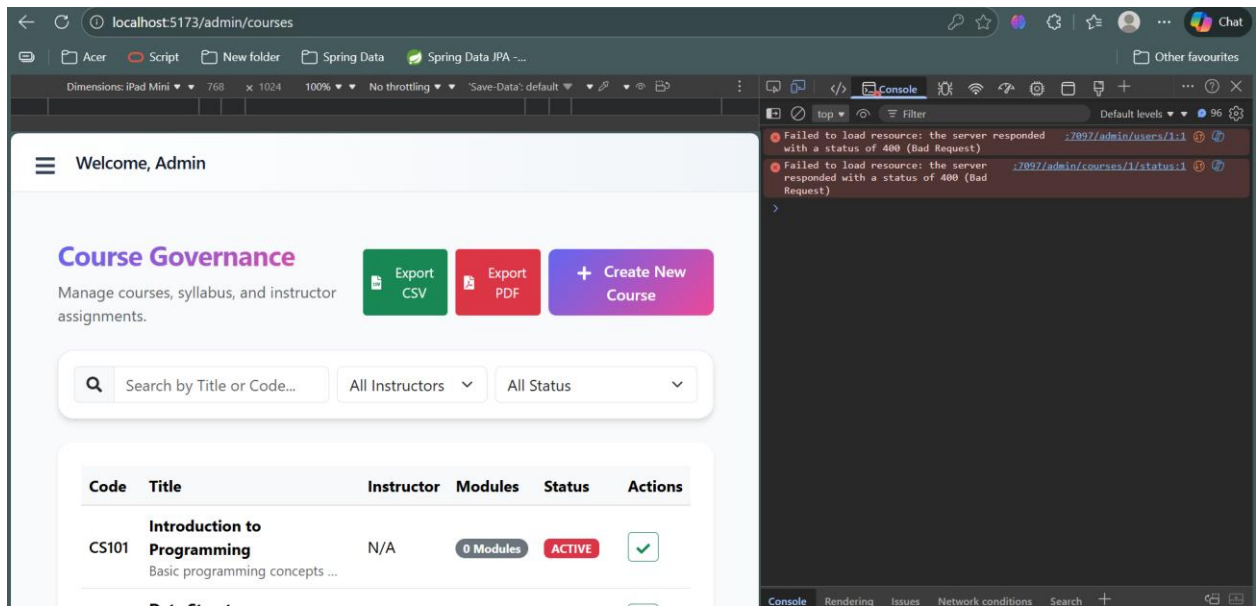
Disable button is not clickable.



When clicking on save changes in the user edit page in the admin dashboard, it is not saving the data.



There is no data on the exams page in the admin.



When clicking the tick mark icon the actions are not rendering the changes nor it is updating in the database.

localhost:5173/admin/analytics

AcercScriptNew folderSpring DataSpring Data JPA ...

Dimensions: iPad Mini768 x 1024100%No throttling'Save-Data': default

Welcome, Admin

System Analytics

0

All Students

0

All Instructors

Batch Distribution (Students)

Failed to load resource: the server responded with a status of 404 () :8080/osp/results:1

Failed to load resource: the server responded with a status of 404 () :8080/osp/results:1

The width(-1) and height(-1) of chart should be greater than 0, please check the style of container, or the props width(100%) and height(100%), or add a minWidth(0) or minHeight(undefined) or use aspect(undefined) to control the height and width. installHook.js:1

The width(-1) and height(-1) of chart should be greater than 0, please check the style of container, or the props width(100%) and height(100%), or add a minWidth(0) or minHeight(undefined) or use aspect(undefined) to control the height and width. installHook.js:1

The width(-1) and height(-1) of chart should be greater than 0, please check the style of container, or the props width(100%) and height(100%), or add a minWidth(0) or minHeight(undefined) or use aspect(undefined) to control the height and width. installHook.js:1

The width(-1) and height(-1) of chart should be greater than 0, please check the style of container, or the props width(100%) and height(100%), or add a minWidth(0) or minHeight(undefined) or use aspect(undefined) to control the height and width. installHook.js:1

ConsoleRenderingIssuesNetwork conditionsSearch

Welcome, Admin

PG-DAC March 2024PG-DAC September 2024PG-DBDA March 2024

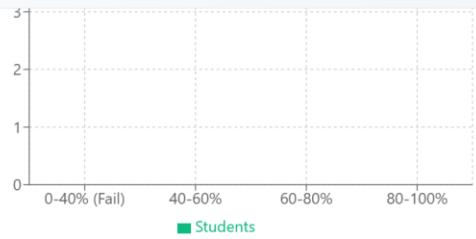
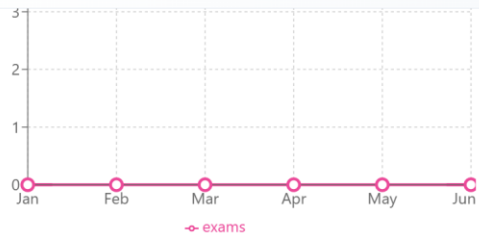
Students

AdminsInstructorsStudents

Exams Conducted (Monthly Trend)

Results Distribution

Batch-wise Detailed Analytics



Batch-wise Detailed Analytics

Batch Name	Total Students	Total Instructors	Exams Conducted	Avg. Score	Pass Rate
PG-DAC March 2024	0	0	0	0	0%
PG-DAC September 2024	0	0	0	0	0%
PG-DBDA March 2024	0	0	0	0	0%

The system analytics is not rendering any data and charts, nor the batch-wise detailed analysis table is rendering any data.

Batch Management

Users

Activity Logs

Exams

Courses

Analytics

Settings

Dark Mode

Logout

Welcome, Admin

System Settings

Configure global security and system parameters.

Security Policies

Enable Tab Switch Detection

Enable Fullscreen Enforcement

System Maintenance

Maintenance Mode (Locks all user access)

localhost5173/admin/logs

Summarise

Chat

Admin Panel

Overview

Announcements

Batch Management

Users

Activity Logs

Exams

Courses

Analytics

Welcome, Admin

Time	User	Role	Action	Service Name	Status
27/1/2026, 12:35:15 pm	admin@oep.com	ROLE_ADMIN	LOGIN	USER SERVICE	Success
27/1/2026, 12:35:15 pm	admin@oep.com	ROLE_ADMIN	CREATE USER	USER SERVICE	Success
27/1/2026, 12:35:15 pm	admin@oep.com	ROLE_ADMIN	CREATE COURSE	COURSE SERVICE	Success
27/1/2026, 12:35:15 pm	john.instructor@oep.com	ROLE_INSTRUCTOR	LOGIN	USER SERVICE	Success
27/1/2026, 12:35:15 pm	admin@oep.com	ROLE_ADMIN	UPDATE USER	USER SERVICE	Success
27/1/2026, 9:50:15 am	Admin	ROLE_ADMIN	LOGIN	SYSTEM SERVICE	Success
27/1/2026, 9:27:17 am	Admin	ROLE_ADMIN	DELETE USER	ANNOUNCEMENT SERVICE	Success

When I clicked on the maintenance mode, the logs is not generated for that.