

\$817,860  
Revenue

49,574  
# of Pizza Sold


21,350  
# of Orders

4  
# of categories

32  
# of pizza tastes

\$38.31  
Average Order...

### When did customers make orders

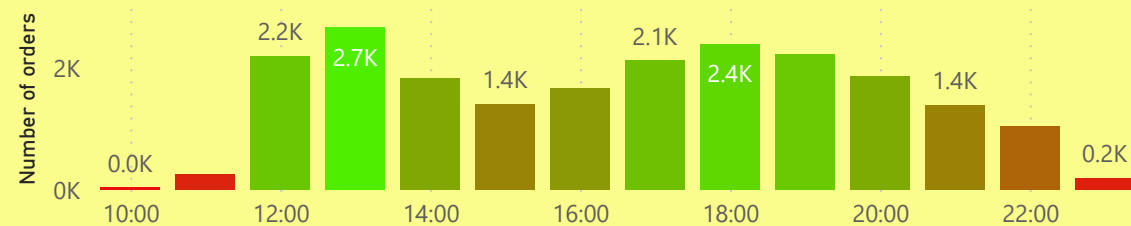


Weekday	10:00:00	11:00:00	12:00:00	13:00:00	14:00:00	15:00:00	16:00:00	17:00:00	18:00:00	19:00:00	20:00:00	21:00:00	22:00:00	23:00:00	Total
Friday		48	344	458	302	179	228	278	383	387	327	287	243	74	3,538
Monday		57	379	393	225	167	229	273	326	267	224	139	105	10	2,794
Saturday		1	186	250	231	250	255	313	348	367	376	306	212	63	3,158
Sunday		2	195	234	242	233	227	301	338	302	233	181	126	10	2,624
Thursday	1	55	382	472	307	210	262	331	388	312	249	159	98	13	3,235
Total	2	259	2,212	2,686	1,836	1,411	1,669	2,130	2,409	2,238	1,875	1,393	1,041	189	21,350

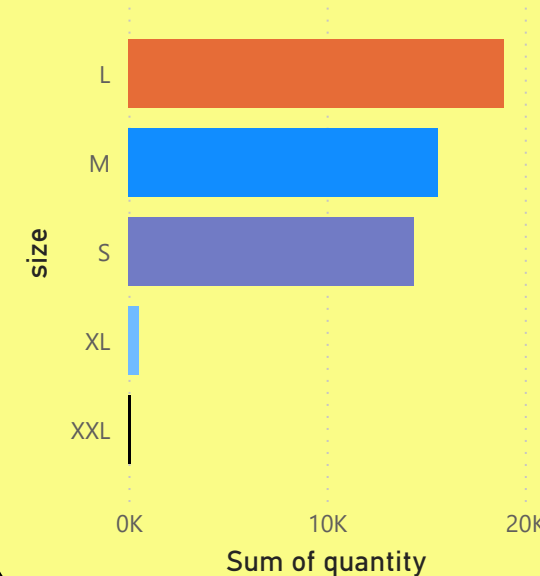
name	Sum of Sales
The Brie Carre Pizza	\$11,588.50
The Green Garden Pizza	\$13,955.75
The Mediterranean Pizza	\$15,360.50
The Spinach Pesto Pizza	\$15,596.00
Total	\$71,778.50

name	Sum of Sales
The Thai Chicken Pizza	\$43,434.25
The Spicy Italian Pizza	\$34,831.25
The Classic Deluxe Pizza	\$38,180.50
The California Chicken Pizza	\$41,409.50
Total	\$200,623.50

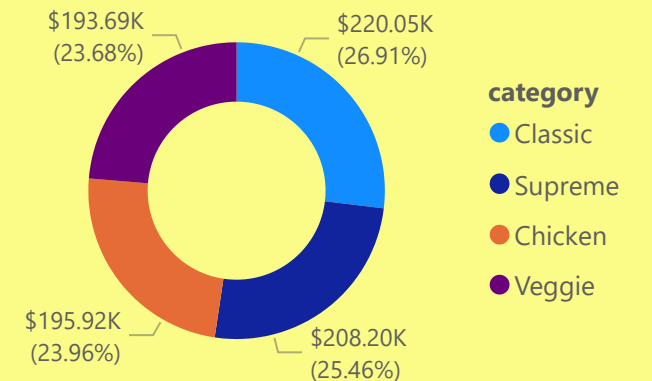
### When did customers make orders



### No. of Pizza | Size



### Sales by Taste of Pizza



Sum of price by pizza\_id

