



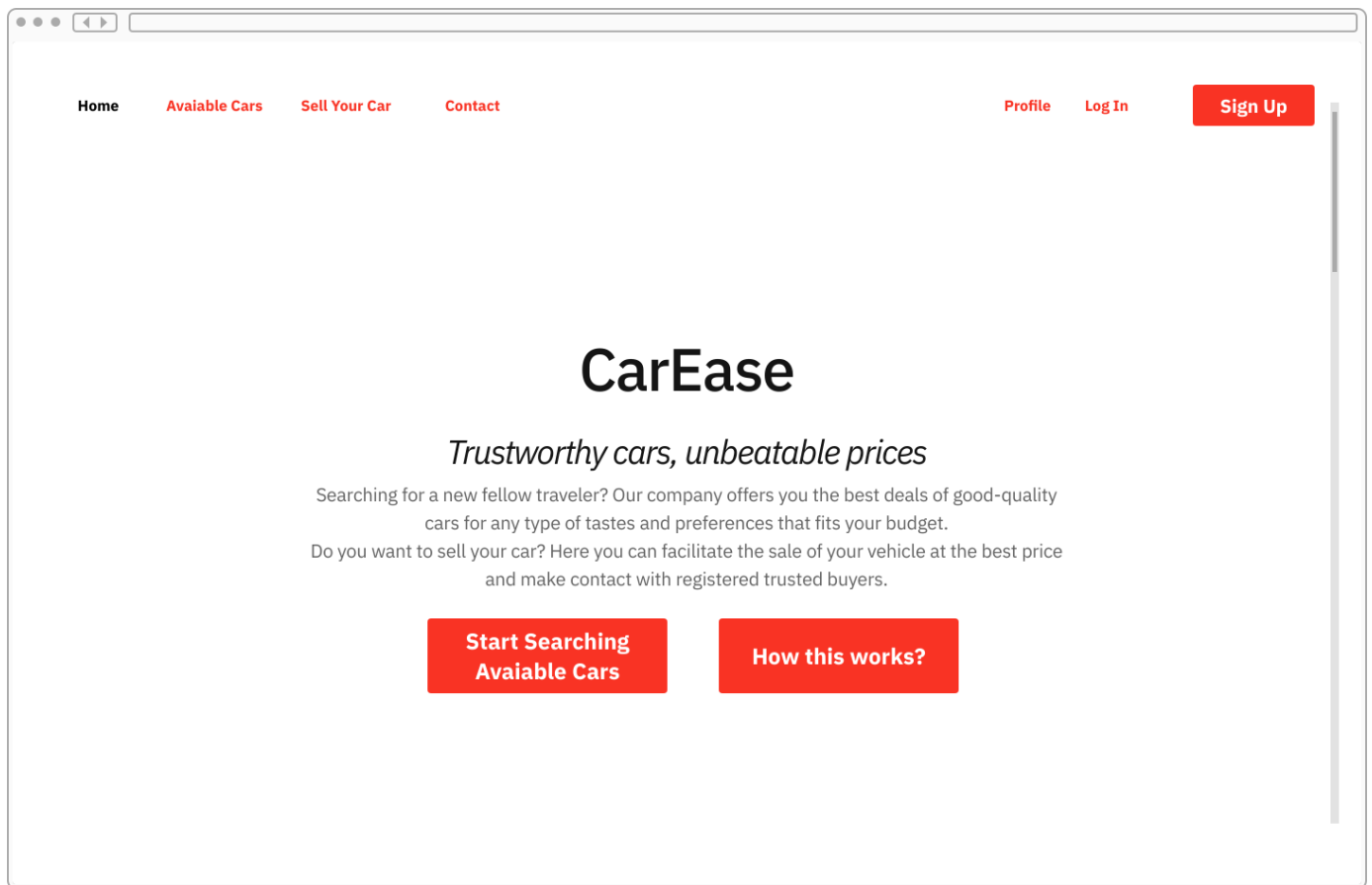
# Capstone Project

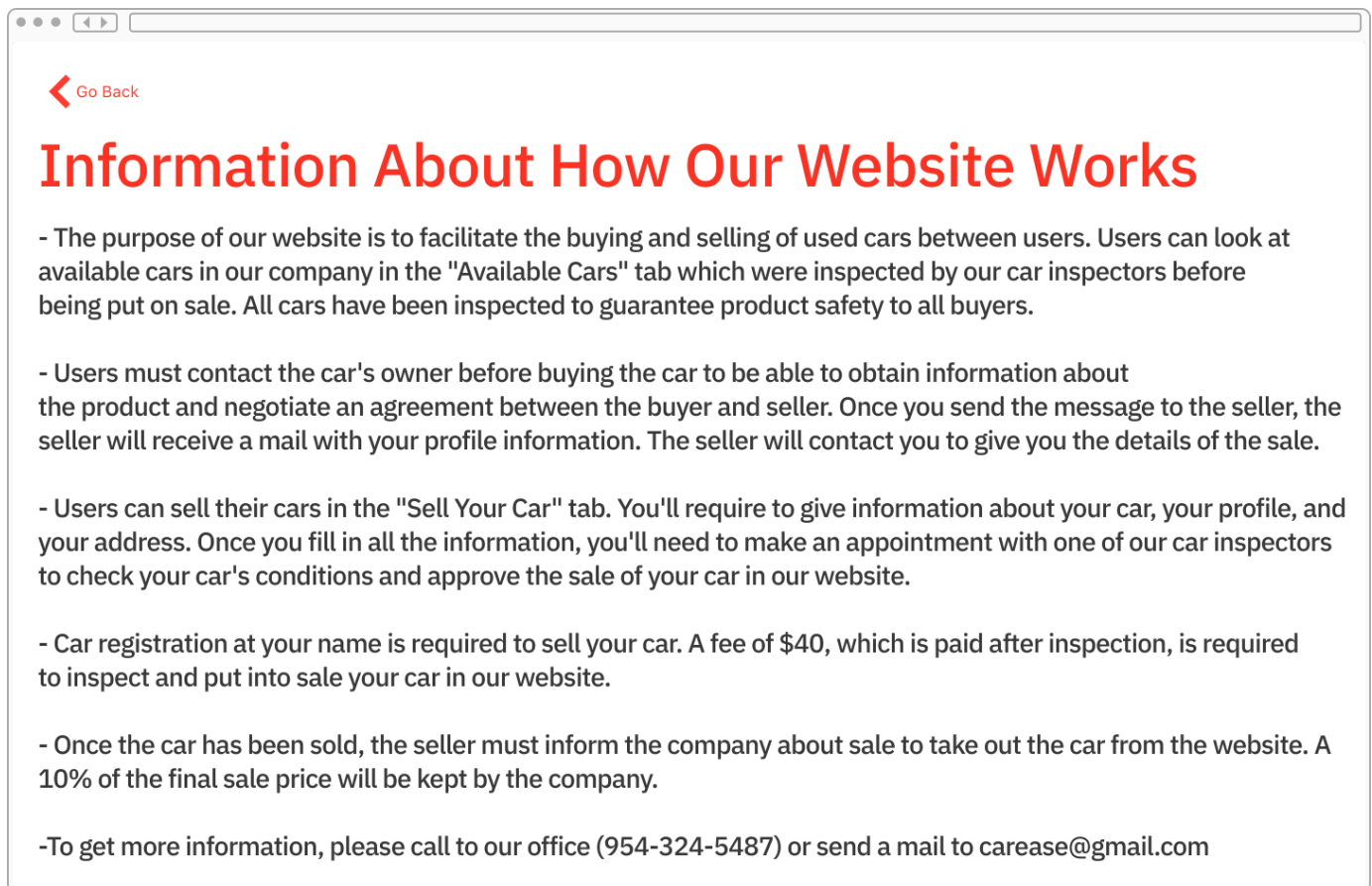
Pablo Layna

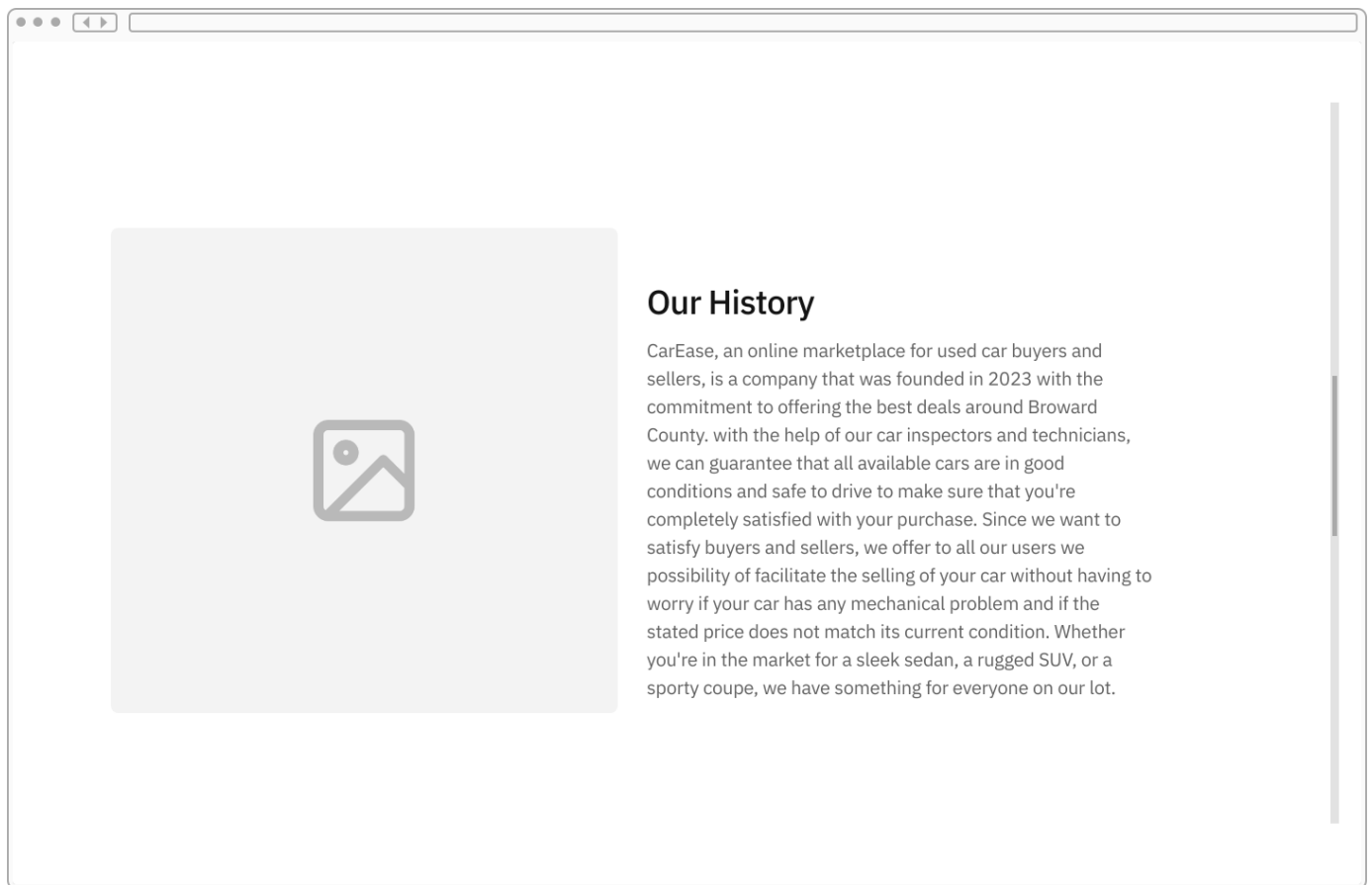


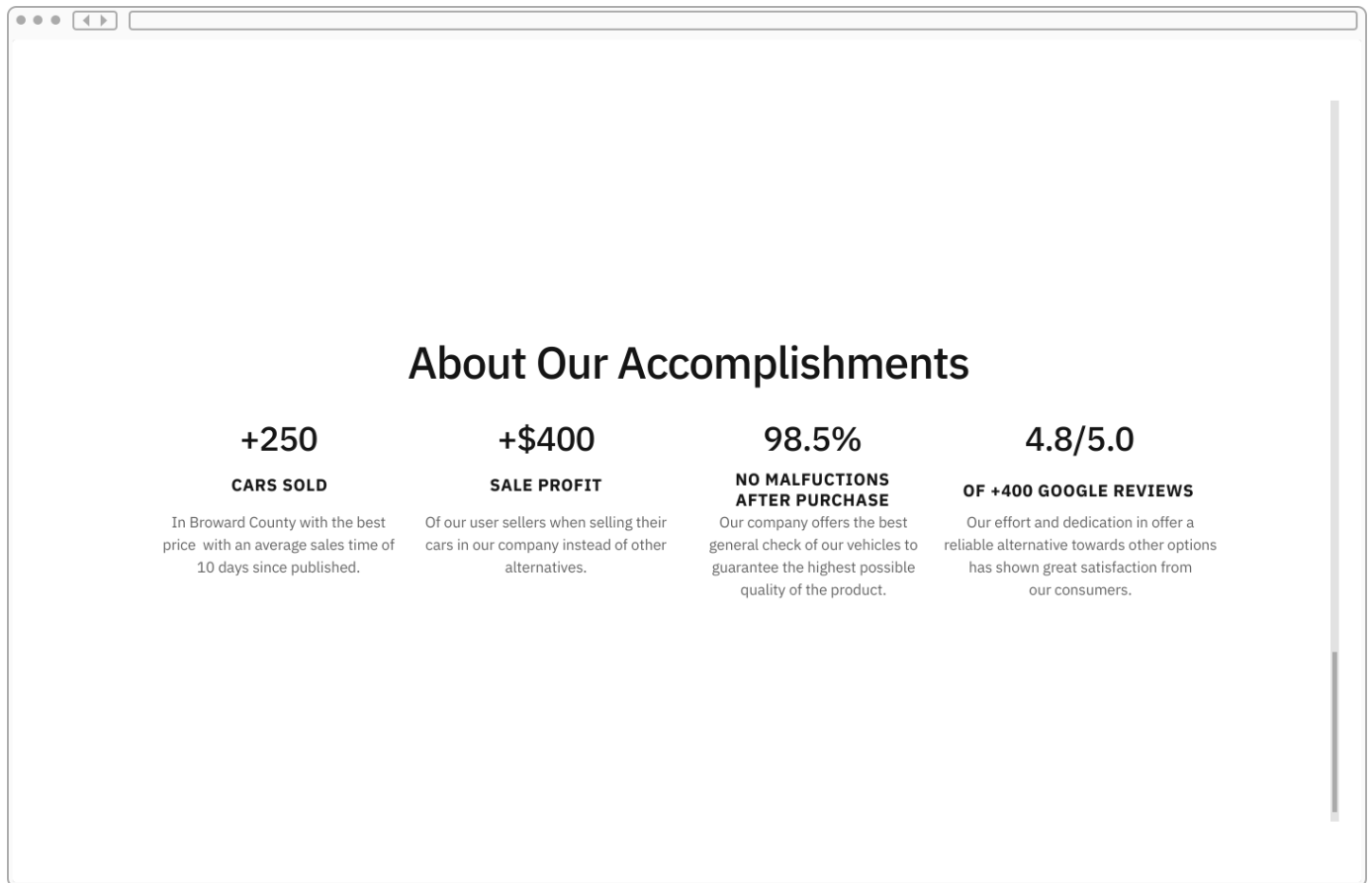
29

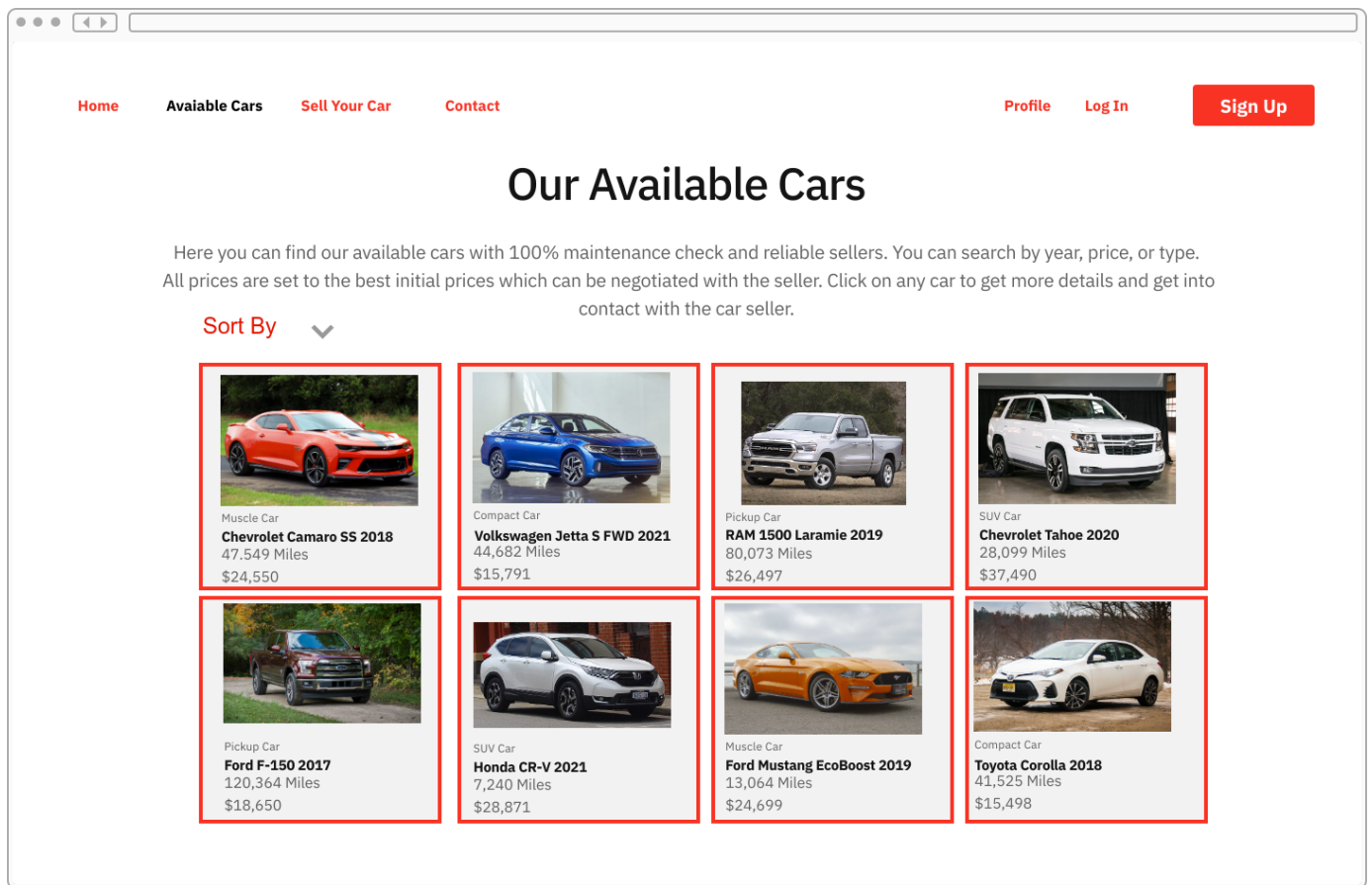
screens











[Go Back](#)

## Information About Car



### Chevrolet Camaro SS 2018

Class: Muscle Car

Miles: 24.194


Owner: Jacob Steward

Initial Price:

**\$24.550**

2018 Chevrolet Camaro SS with 6-Speed Automatic with TapShift 3.6L V6 DGI DOHC VVT 20" x 8" Front & 20" x 9" Rear Aluminum Wheels, 4-Wheel Antilock 4-Wheel Disc Brakes, 6-Way Power Driver Adjuster w/Power Recline, no prior accidents reported,...

[Contact the Owner](#)

 Go Back

# Contact The Owner

## Information About Car

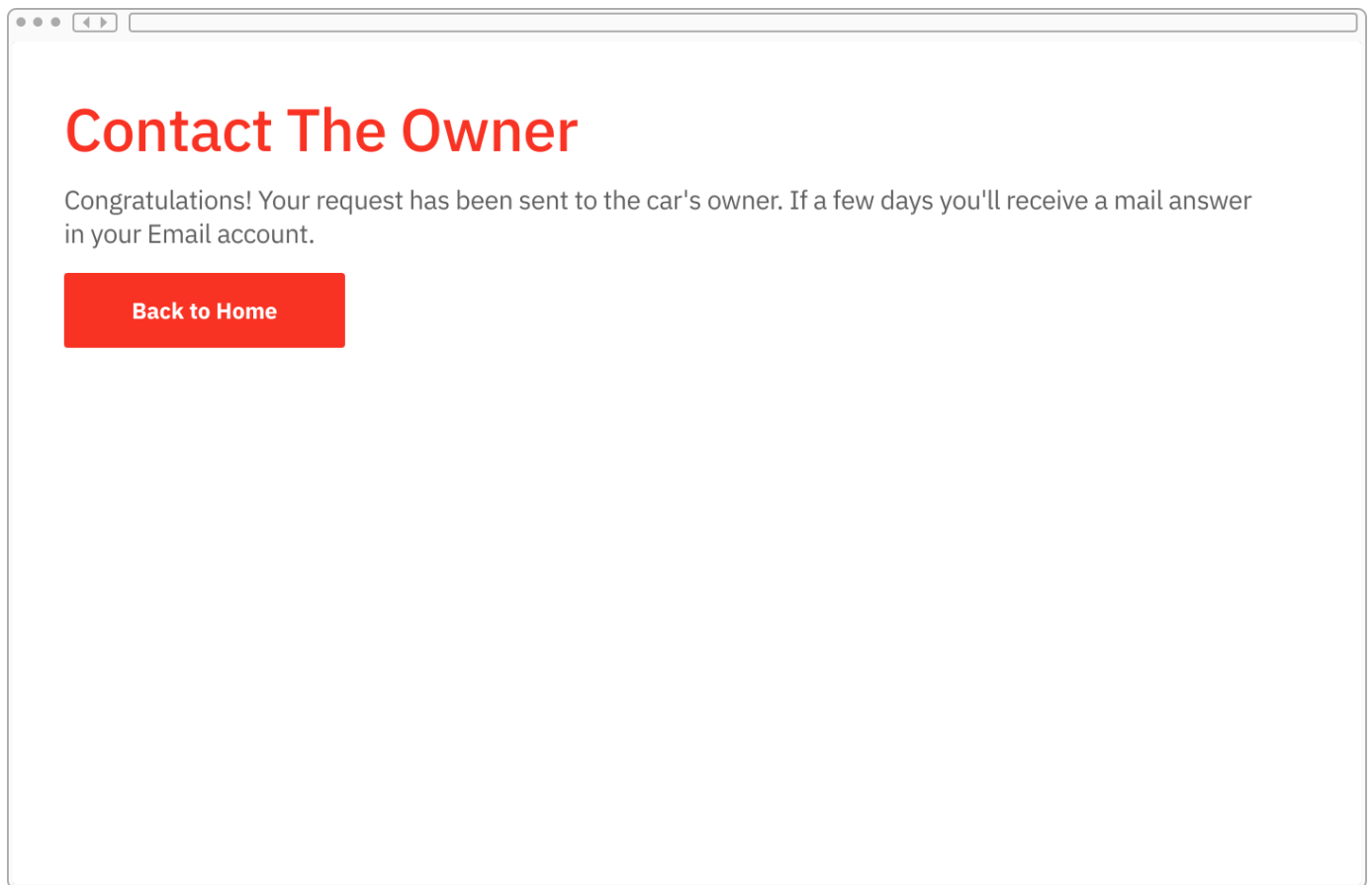
Make: Chevrolet  
Model: Camaro SS  
Year: 2018  
Class: Muscle Car  
Miles: 24.194  
Owner: Jacob Steward  
Initial Price: \$24.550

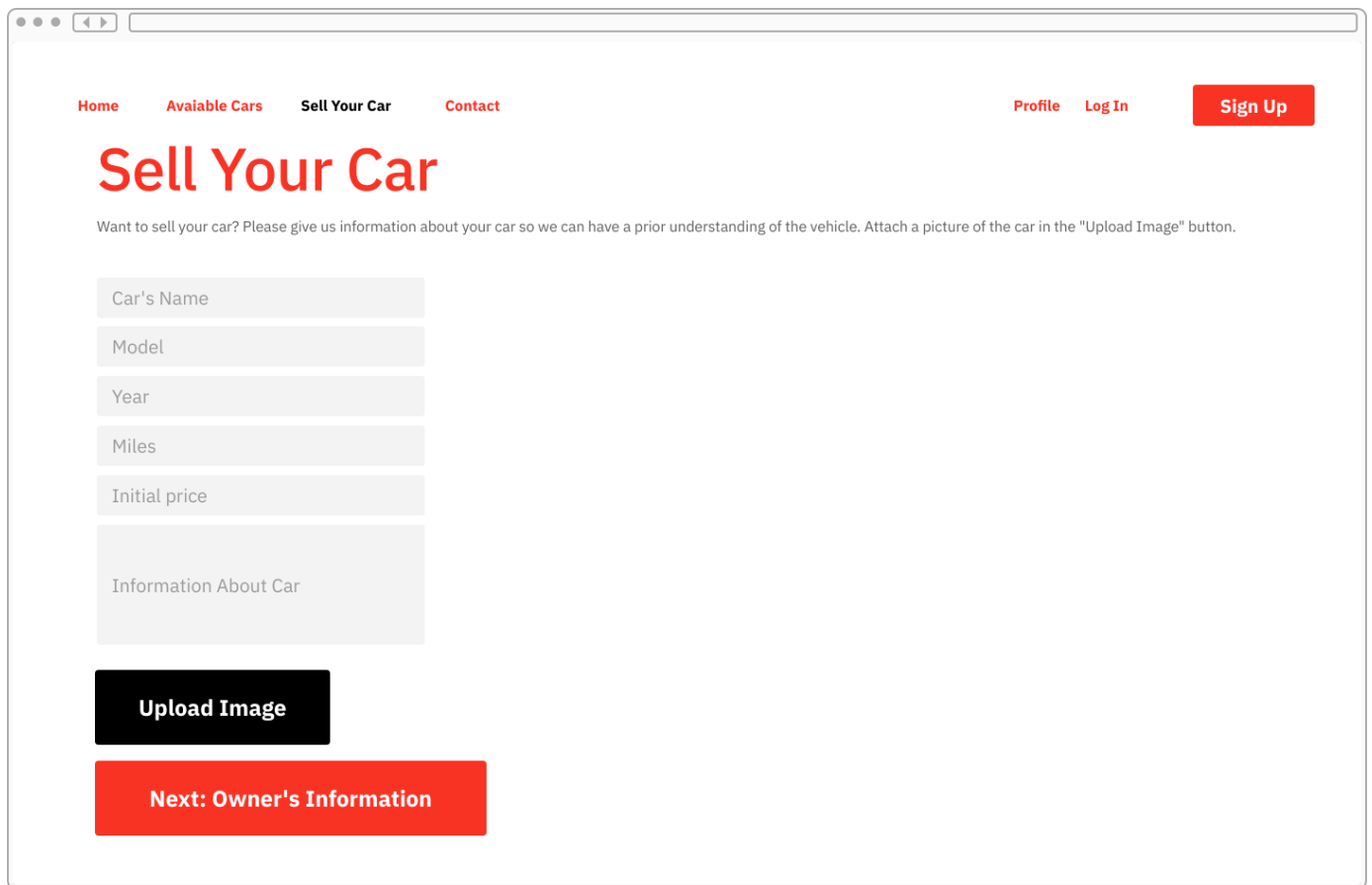
**Please write a request message to the owner about your interest towards the car and any details you want to know about it.**

Information

Send request message







The screenshot shows a web browser window with a navigation bar at the top. The navigation bar includes links for 'Home', 'Avaible Cars', 'Sell Your Car', and 'Contact'. On the right side of the navigation bar, there are links for 'Profile', 'Log In', and a red 'Sign Up' button. The main heading is 'Sell Your Car' in a large, bold, red font. Below the heading, there is a paragraph of text: 'Want to sell your car? Please give us information about your car so we can have a prior understanding of the vehicle. Attach a picture of the car in the "Upload Image" button.' The form consists of several input fields: 'Car's Name', 'Model', 'Year', 'Miles', 'Initial price', and a larger text area labeled 'Information About Car'. Below these fields is a black button labeled 'Upload Image'. At the bottom of the form is a red button labeled 'Next: Owner's Information'.

Home   Avaible Cars   **Sell Your Car**   Contact   Profile   Log In   **Sign Up**

# Sell Your Car

Want to sell your car? Please give us information about your car so we can have a prior understanding of the vehicle. Attach a picture of the car in the "Upload Image" button.

Car's Name

Model

Year

Miles

Initial price

Information About Car

**Upload Image**

**Next: Owner's Information**

[Go Back](#)

# Sell Your Car

Please give us information about the car's owner to make an appointment and be in contact with the seller. If your required information is the same as your profile information, just active the "Use your profile information to fill out owner's information" checkbox.

☐ Use your profile information to fill out owner's information.

First Name

Last Name

Middle Name (Optional)

Address

City

State

Zip Code

Phone Number

Next: Make an Appointment

[Go Back](#)

# Sell Your Car

Please select the date and time for an appointment. Make sure our office hours are: Monday-Friday 8:00 am-6:00 pm, Saturday: 8:00 am-5:00 pm, Sundays we are close. Once send your appointment, one of our car inspectors will contact you through your profile email.

**Select date for apointment:**

Calendar

Pick a date

June 2021						
Su	Mo	Tu	We	Th	Fr	Sa
30	31	1	2	3	4	5
6	7	8	9	10	11	12
13	14	15	16	17	18	19
20	21	22	23	24	25	26
27	28	29	30	1	2	3
4	5	6	7	8	9	10

**Select time:**

2:45 PM

1	7	00	30
2	8	05	35
3	9	10	40
4	10	15	45
5	11	20	50
6	12	25	55

AM PM

Done

Finish and Send Information

# Appointment Confirmation

Congratulations! Your appointment along with the information about your car and user has been send to one of our car inspectors to study your request. You'll receive a mail from your car inspector with all details about your request.

[Back to Home](#)

[Home](#)[Avaible Cars](#)[Sell Your Car](#)[Contact](#)

[Profile](#)[Log In](#)

Sign Up

# Contact Information

Do you have any questions? You can visit our office during office hours or contact us through our email or phone number.

ADDRESS

707 N State Rd 7, Plantation, FL 33317, United States

EMAIL

carease@gmail.com

PHONE

675-324-5487

SOCIALS

OFFICE HOURS

Monday - Friday: 8:00 AM - 6:00 PM

Saturday: 8:00 AM - 4:00 PM

Sunday: Close

## Our Employees

Steve Miller

Company Director

Email: SMiller@gmail.com

Phone: 675-342-9840

Erik Williams

Customer Service

Email: EWilliams@gmail.com

Phone: 675-273-3489

Maria Rodriguez

Car Inspector

Email: MRodriguez@gmail.com

Phone: 672-574-2893

David Clark

Car Inspector

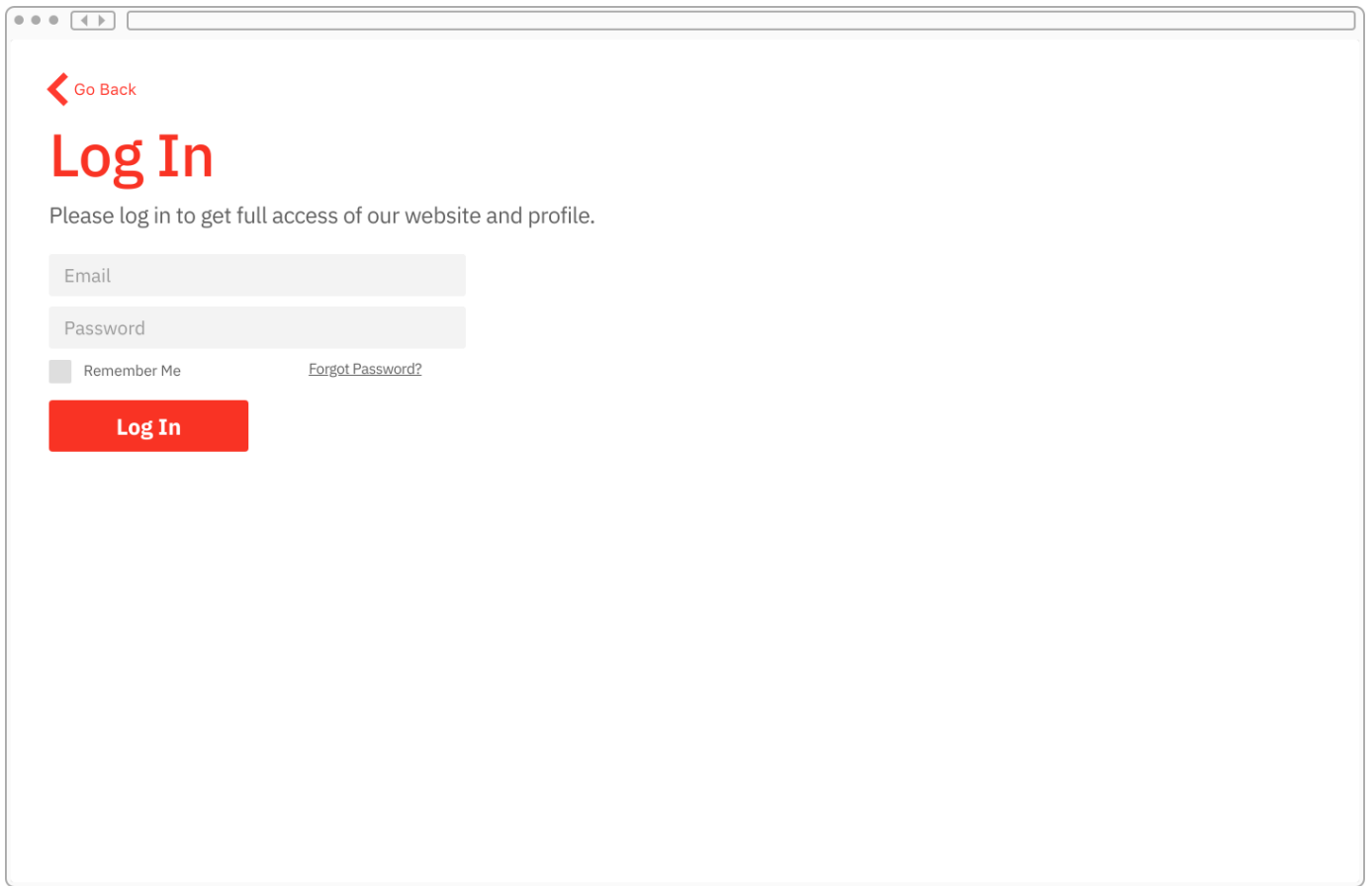
Email: DClark@gmail.com

Phone: 678-231-4587

made with proto.io

exported on 13/04/2023, 11:47

14/30



[Go Back](#)

# Log In


Please log in to get full access of our website and profile.

Email

Password


☐ Remember Me [Forgot Password?](#)

**Log In**

 Go Back

# Sign Up

New user? Sign up to be registered in our website. You can start looking for available cars or sell your car once registered.

State 

## Create Your Password

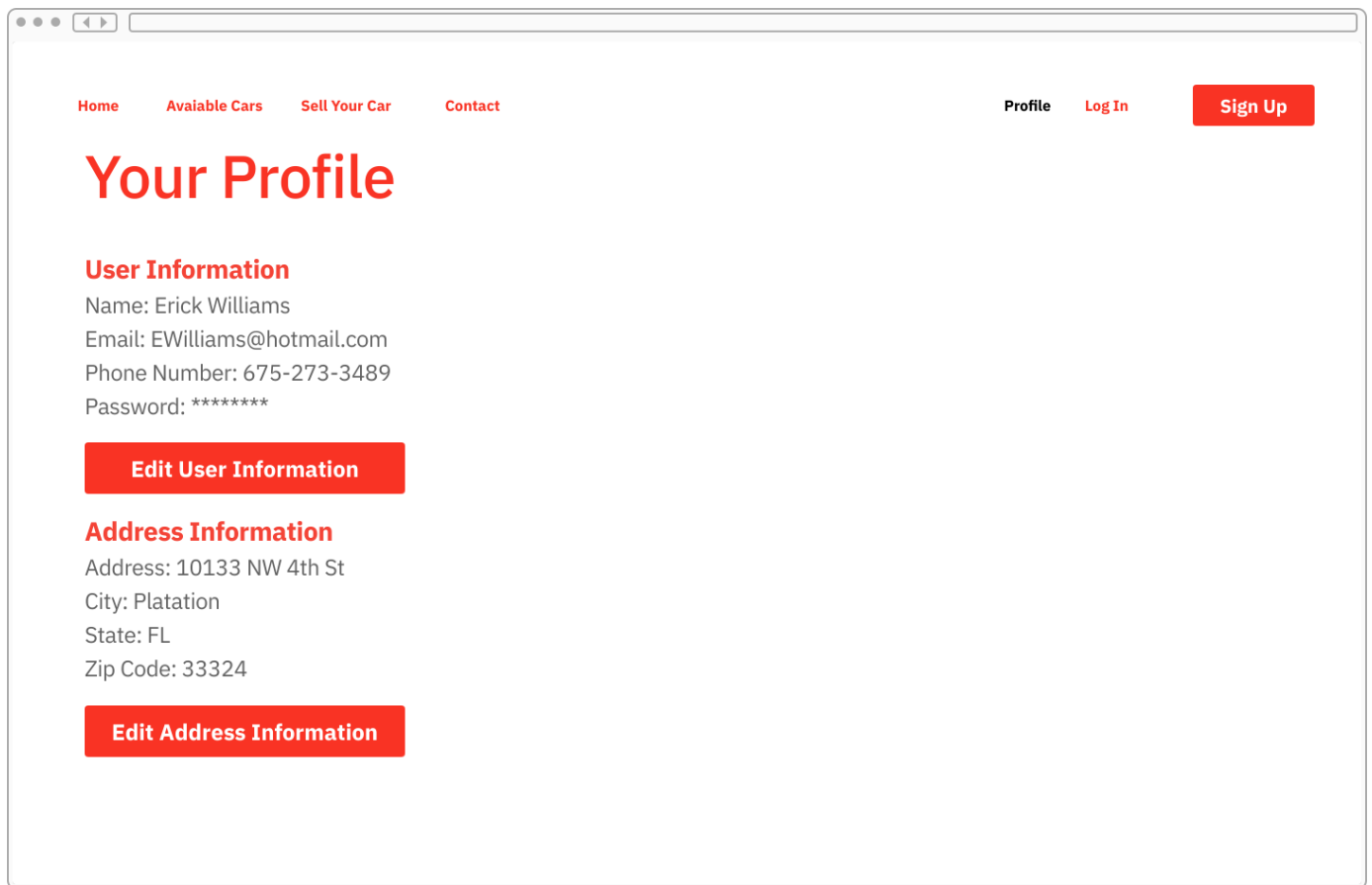
**Your password must contain:**


- A length of 8 characters or more.
- One uppercase letter
- One digit number
- One special character (-@!?\$#@)

☐ By clicking you agree to the [Terms and Conditions](#)  
☐ By clicking you agree to receive a weekly mail about new cars available and upcoming offers

Sign Up





 Go Back


# Edit User Information

## User Information

**If changing your password, it must contain:**

- A length of 8 characters or more.
- One uppercase letter
- One digit number
- One special character (-@!?\$#@)

Save Changes


 Go Back

# Edit Address Information

## Address Information

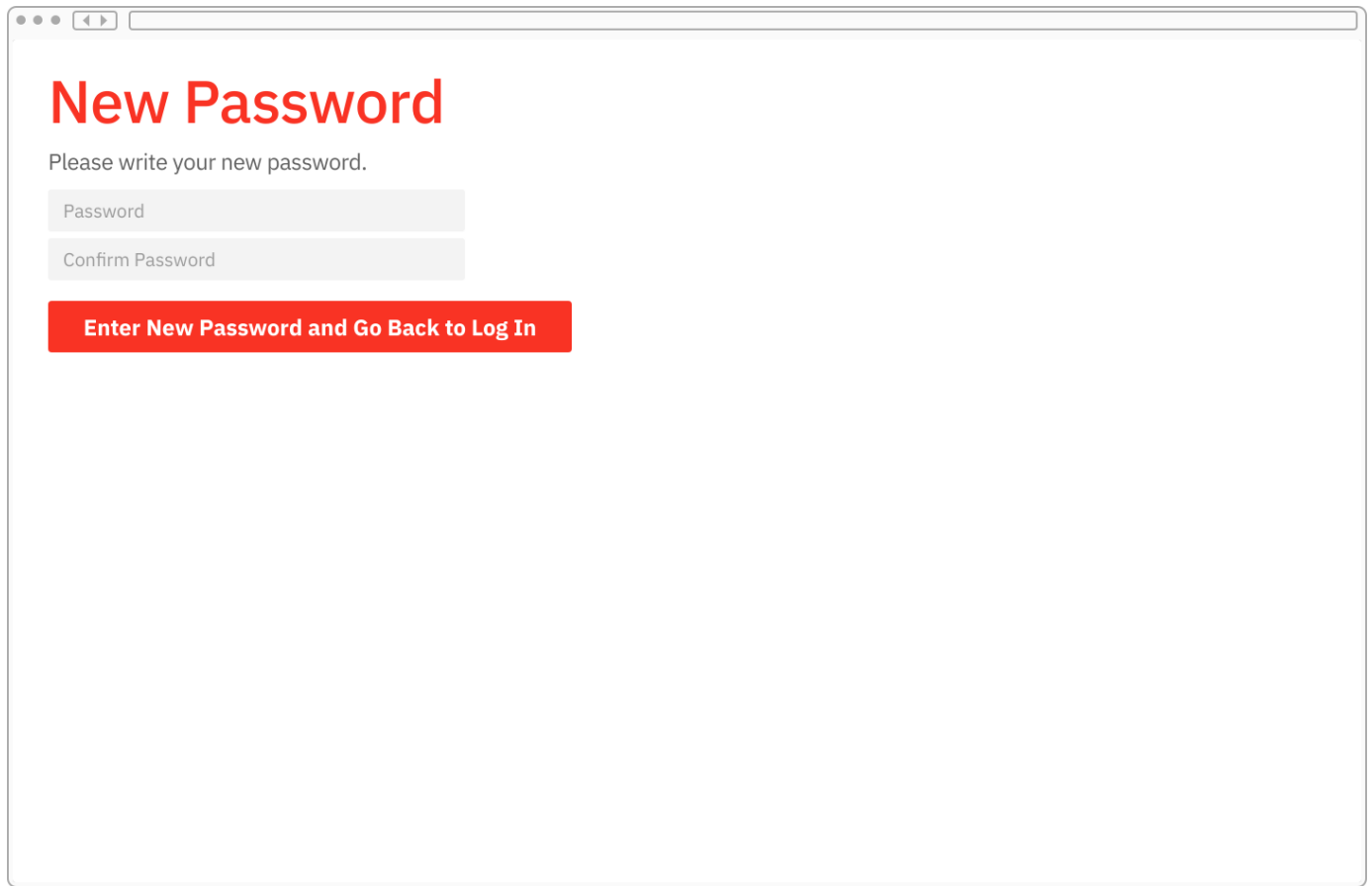
Address

City

State 

Zip Code

Save Changes



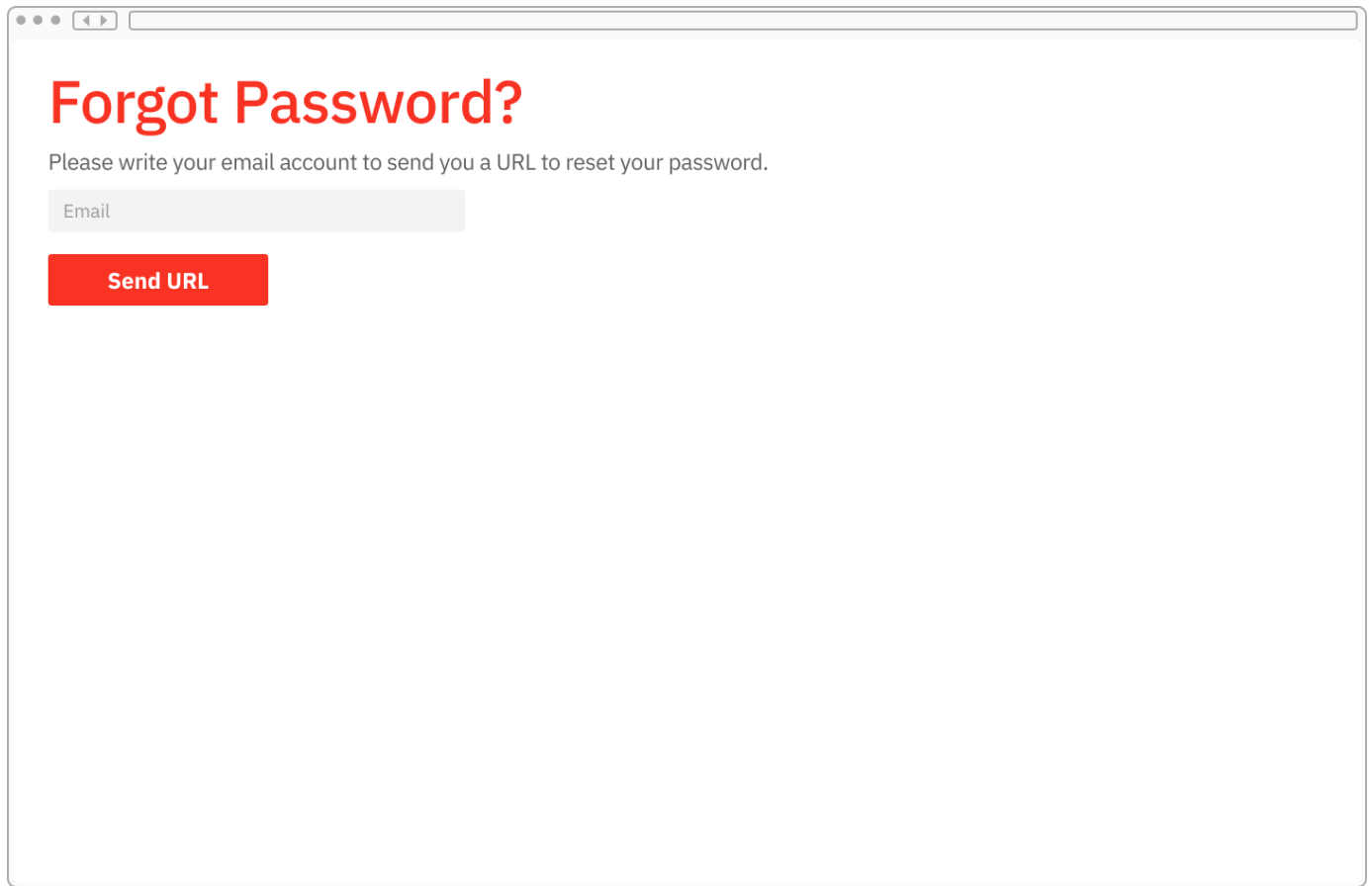
A mockup of a web browser window displaying a 'New Password' screen. The browser window has a title bar with three dots and navigation arrows. The page content includes a large red heading 'New Password', a subtext 'Please write your new password.', two light gray input fields labeled 'Password' and 'Confirm Password', and a red button with white text 'Enter New Password and Go Back to Log In'.

# New Password

Please write your new password.

**Enter New Password and Go Back to Log In**

A web browser window displaying a 'Forgot Password' form. The form has a title 'Forgot Password?' in red, a subtitle 'Please write your email account to send you a URL to reset your password.', an email input field with a placeholder 'Email', and a red 'Send URL' button.

# Forgot Password?

Please write your email account to send you a URL to reset your password.

