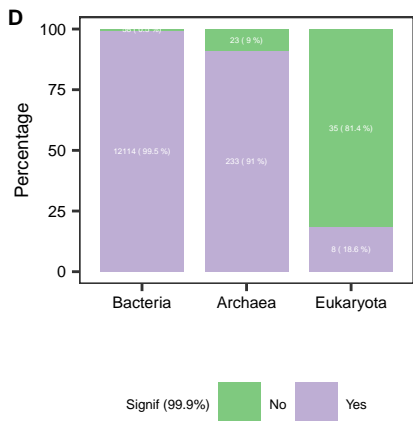
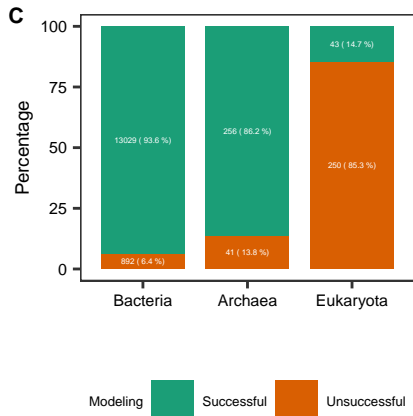
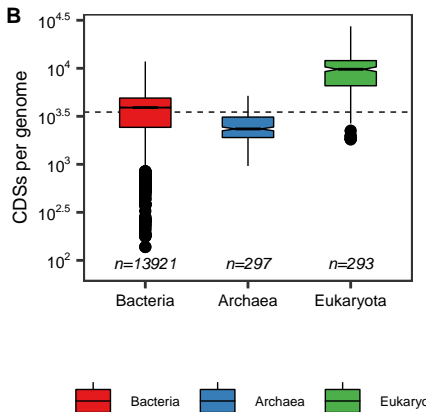
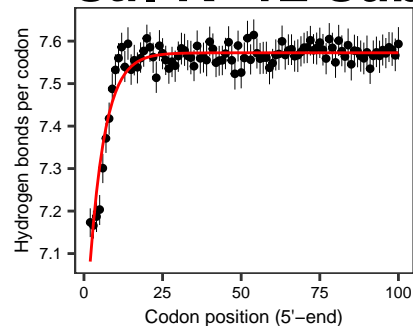


# A

## Escherichia c str. K-12 sub



E

	Bacteria	Archaea	Eukaryota
GC3_mean	0.31	0.39	0.15
GC2_mean	0.19	0.46	-0.13
GC1_mean	0.28	0.47	-0.01
GC_mean	0.29	0.43	0.06
Length_mean	-0.11	0.43	-0.3
Length_total	0.58	0.59	-0.31
No_of_CDSs	0.59	0.54	-0.26

Significance of Rate parameter

