


# US births in 1910, 1946, 1982 and 2018

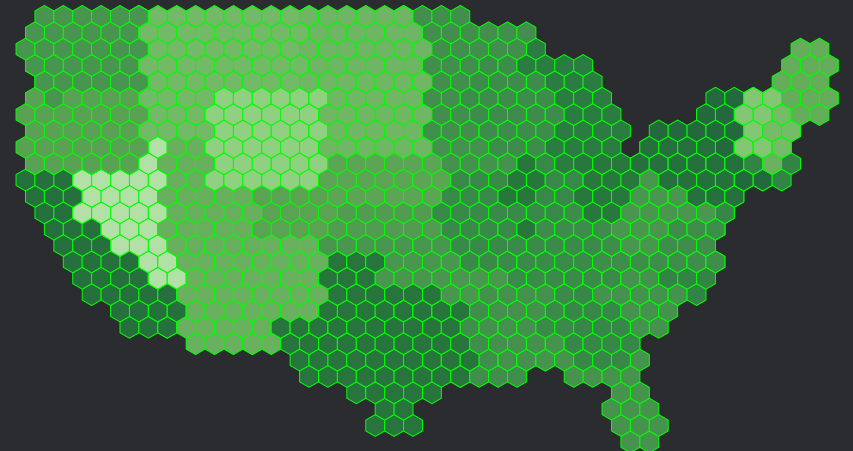
**1910**



Number of births

100 1 000 10 000

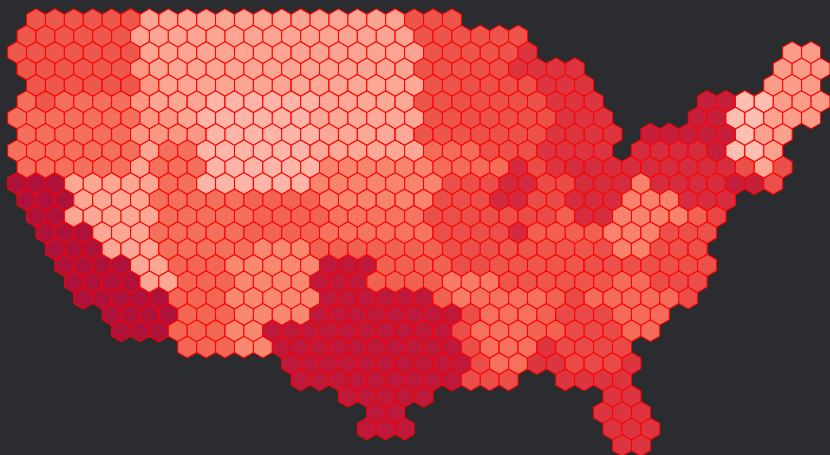
**1946**



Number of births

3 000 10 000 30 000 100 000

**1982**



Number of births

10 000 30 000 100 000 300 000

**2018**



Number of births

3 000 10 000 30 000 100 000 300 000