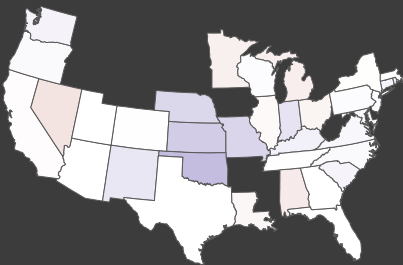


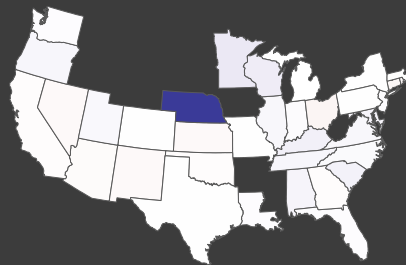
# The state of the restaurant industry in the USA: a comparison between 2019 and 2020

Data interpretation: *For year-over-year comparisons by day, we compare to the same day of the week from the same week in the previous year. For example, we'd compare Tuesday of week 11 in 2020 to Tuesday of week 11 in 2019. Only states or cities with 50+ restaurants in the sample are included.*

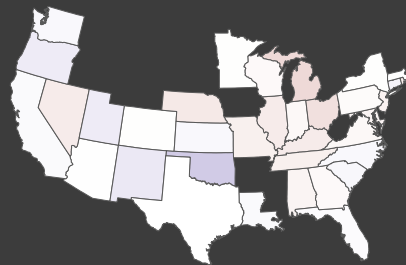
2020-02-18



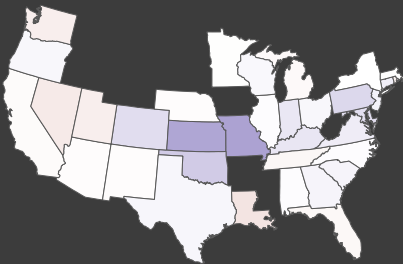
2020-02-22



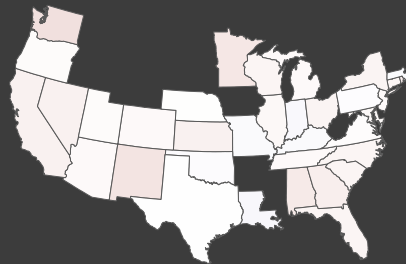
2020-02-26



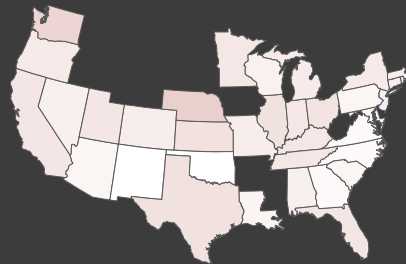
2020-03-01



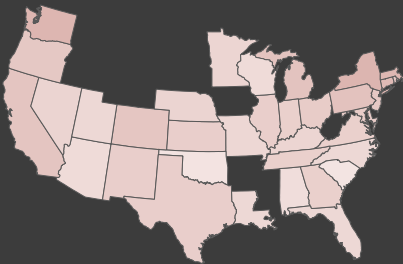
2020-03-05



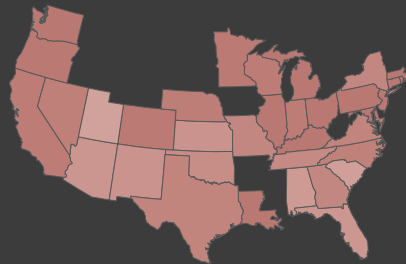
2020-03-09



2020-03-13



2020-03-17



2020-03-21

