
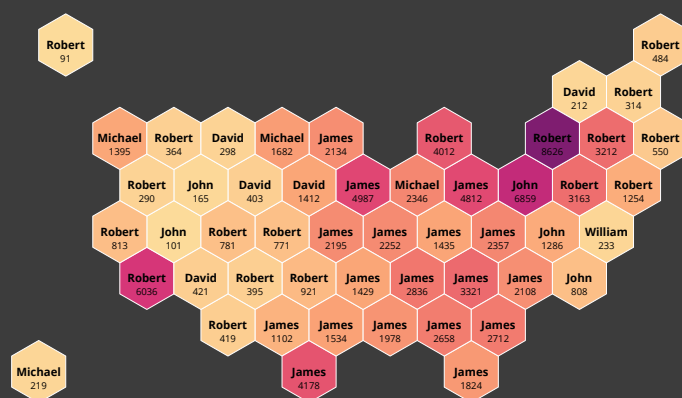


The hexagons show the most popular name given at birth in each state. The number below each name indicates the number of babies with that name.


Male



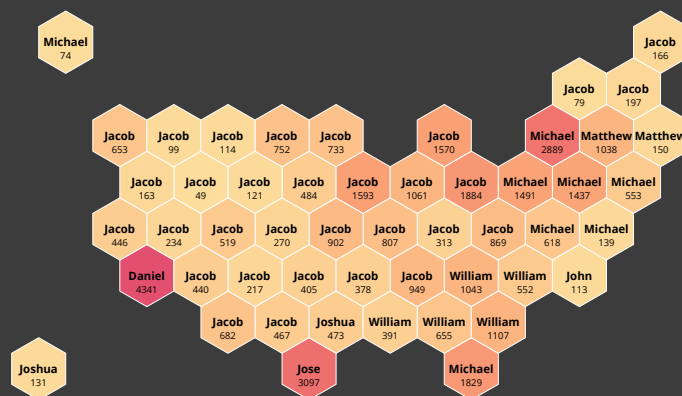
1925



1950



1975



2000

Age Group	Percentage
18-24	25%
25-34	20%
35-44	15%
45-54	10%
55-64	10%
65-74	10%
75-84	10%
85+	10%

8000

SWD challenge: JAN 2020 (small multiples)
Data: <https://www.ssa.gov/OACT/babynames/limits.html>
Visualization: @philmassicotte