


Use of Force by the IMPD



By Paul V. Narducci

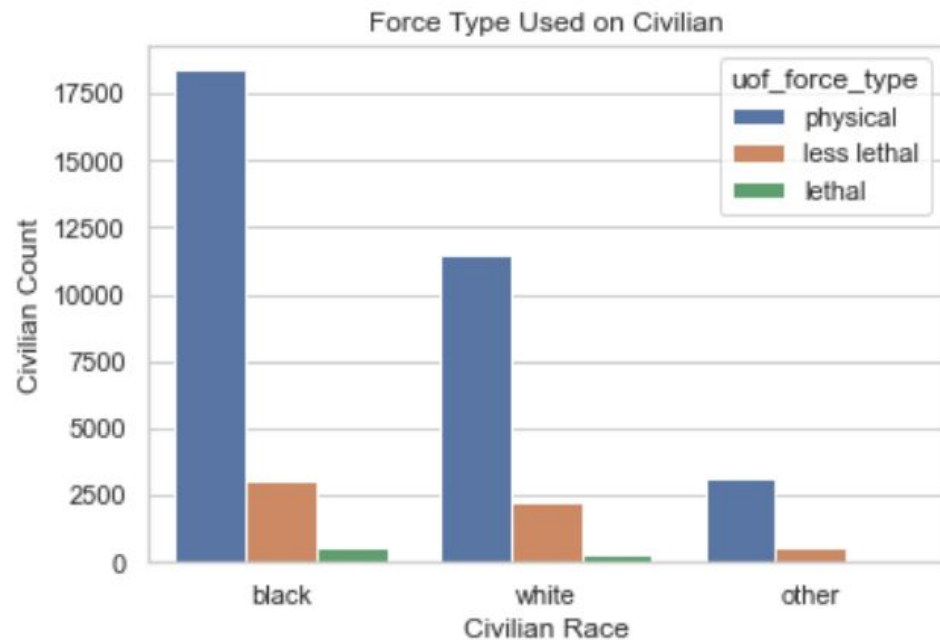
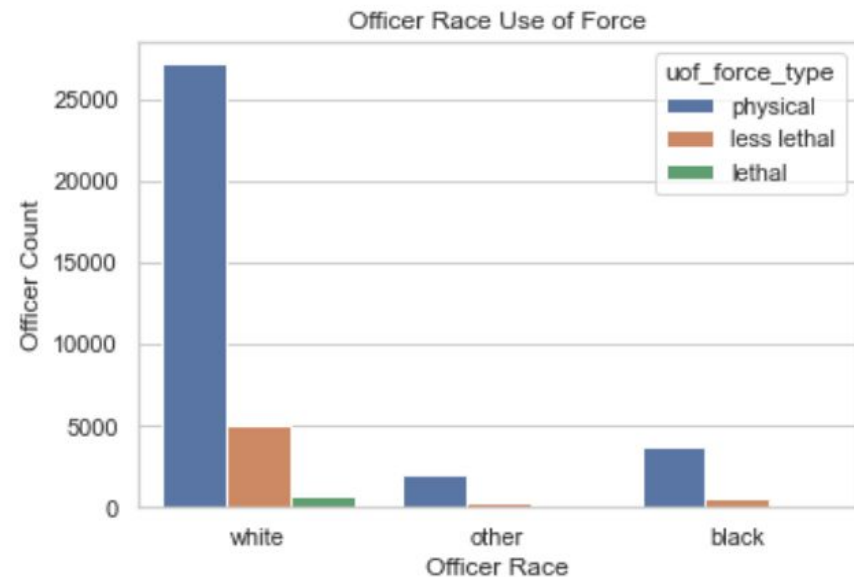
What is Use of Force?

- Use of Force by the IMPD is categorized into three subcategories:
 - Physical
 - Less lethal
 - Lethal


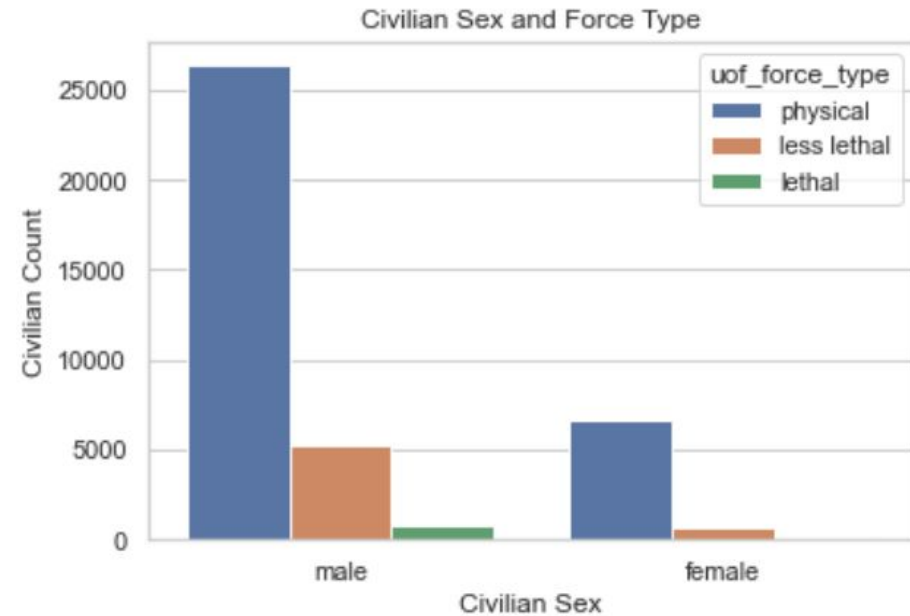
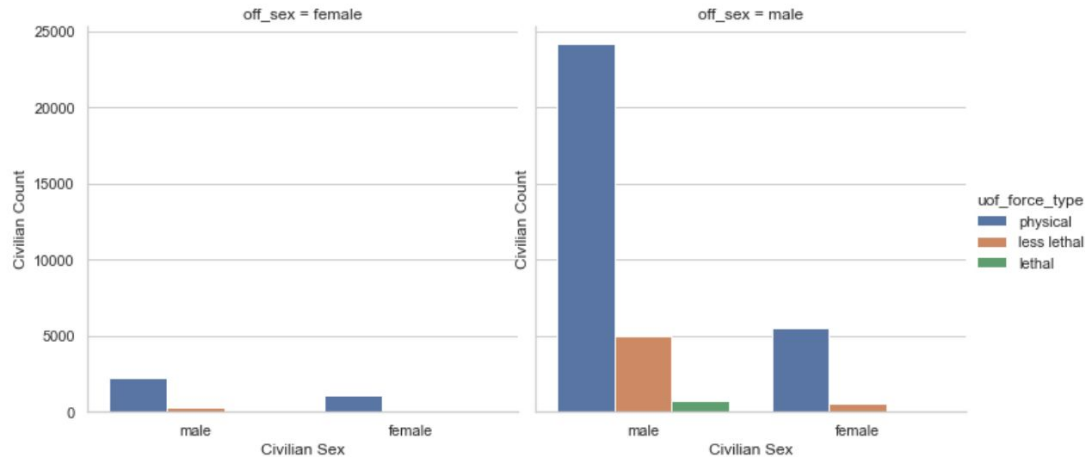


Why does understanding UOF matter?

- White cops are much more likely to perform acts of use of force on black civilians



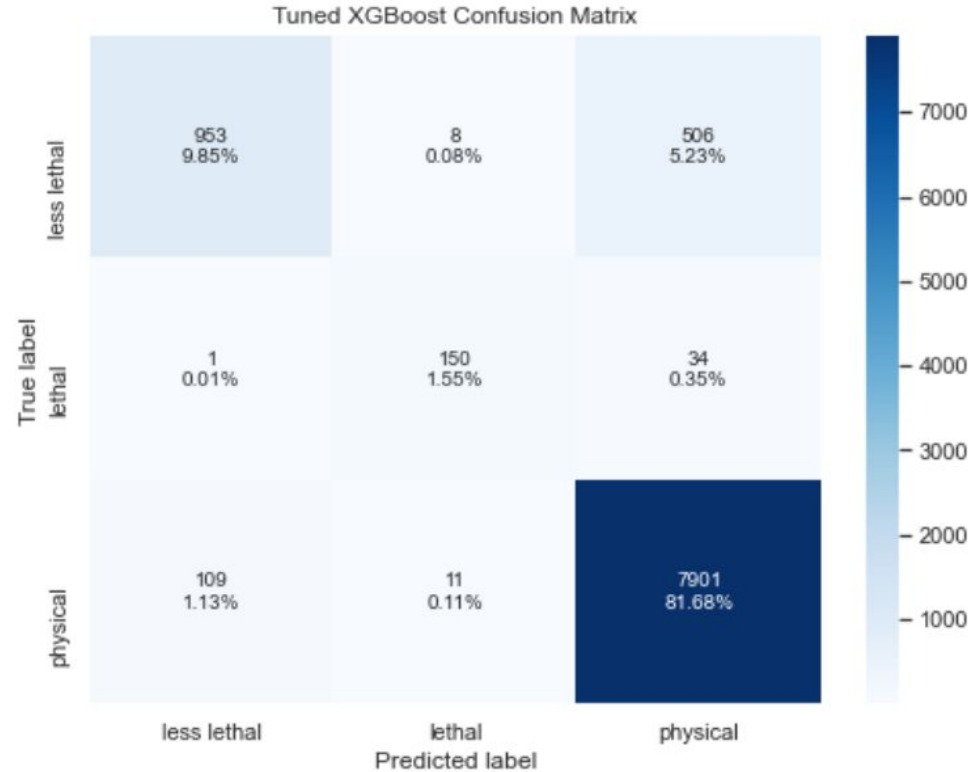
- Male cops are much more likely to use force on male civilians than their female counterparts



Model Exploration

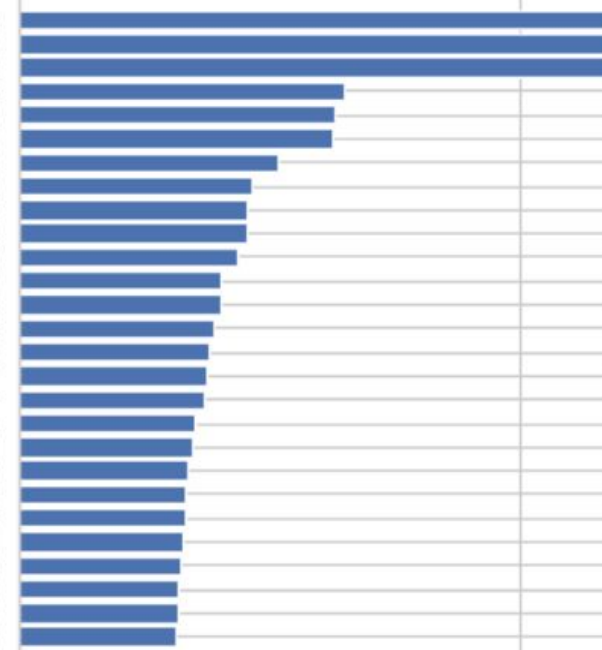
- A tuned XGBoosted model was able to accurately predict 93% of the data

uof_force_type	
physical	8021
less lethal	1467
lethal	185





uof_reason_felony stop/apprehension
 cit_cond_type_canine bite
 service_type_swat incident
 uo_designation_administration division training bureau recruiting unit
 uo_designation_operations division park rangers ranger section unit (evening)
 sex male
 uof_reason_resisting arrest
 uo_designation_other assignments temporary manpower pool administrative discretion
 service_type_other
 uo_designation_other assignments temporary manpower pool military leave
 uo_designation_criminal investigation division homicide and robbery robbery/agg assault section unit (middle)
 uo_designation_operations division downtown district neighborhood impact vice/narcotics
 uo_designation_operations division southwest district sw late tactical shift
 uo_designation_operations division southeast district se day tactical shift
 citcharge_type_drug possession and use
 disposition_other
 cit_cond_type_other
 uo_designation_administration division training bureau recruit section 10th class
 off_injured
 off_yr_employ
 uof_reason_fleeing
 occurred_month_other
 uo_designation_homeland security division bureau/tactical canine section unit - day tactical
 uo_designation_operations division downtown district dt late tact foot and bicycle
 uo_designation_homeland security division bureau/tactical swat section unit
 uo_designation_operations division southeast district se day shift 2nd rc
 cit_hospital



Looking Ahead

- Exploring the large amount of canine attacks by the IMPD
- Why did felony stops weigh so heavily on this model?
- Why does the training and recruiting designation of the IMPD have such a large impact on the model?



Thank You for Attending

