POETS Orchestrator architecture

Design notes

Volume III(B) – On Softswitches, the Supervisor and Composer: Bridging the gap to the Orchestrator

Ver 01	24 October 2019
Ver 02	20 October 2020
Ver 03	20 February 2021
Ver 04	21 April 2021

Graeme Bragg, Mark Vousden, Andrew Brown

Revision history

Revision history		
Date	Description	
20 October 2020	Added Supervisor and Composer initial documentation.	
20 February 2021	Added build control features, made sure that docs and source align, added some polish and beautification.	
21 April 2021	Add documentation regarding the Supervisor's binary blob. Addressed comments from review.	
	Date20 October202020 February202121 April	

This is an evolving set of documents, and the level of detail varies wildly throughout, from syntax diagrams to "...and then a miracle occurred....".

Throughout the lifetime of the project, the intention is that more and more details will be included, things will change, and the miracles will morph into hard quantitative details.

New stuff will appear, almost as if it had been intended to be there all along.

This is an Orchestrator design document. It is not an overall POETS design, or a hardware design, or a front-end design document. These require higher-order magic.

S	Co	ntents	
		ntroduction	4
	1.1.	Related Documentation	
	1.2.	Document Structure	
	2. TI	he Softswitch	
	2.1.	Operation	
	2.2.	XML-derived Handlers	
	2.3.	Device Identification	
	2.4.	Log Packets	
	2.5.	Instrumentation	
	2.6.	Data Structure	
	2.7.	Configuration Options	
	2.8.	Alternative Backends	
	3. TI	he Supervisor	24
	3.1.	Supervisor API	
	3.2.	XML-derived Handlers	
	3.3.	Supervisor Data Structure	
	4. C	ompilation	
	4.1.	Source Files	
	4.2.	Prerequisites	
	4.3.	Paths and Environment Variables	
	4.4.	Configuration options	
S	4.5.	Default flags	
	4.6.	Linker Scripts	
Ja	5. C	omposer	
	5.1.	Commands	
	5.2.	Default Values	
lnte	5.3.	Data Structure	
	5.4.	Output Directory	
	5.5.	Composer Internals	
_	5.6.	Error Handling	
0	6. Fi	uture Work	44
÷	6.1.	Softswitch	
Ø	6.2.	Supervisor	
/	6.3.	Composer	

1. Introduction

<Insert punchy intro here>

1.1. Related Documentation

This document discusses or refers to concepts that are more fully described in other documentation. Where this happens, the text will point you in the right direction. Other documents that may need to be consulted are:

- The Mothership documentation
- The Packet format documentation
- Orchestrator Documentation Volume III
- Tinsel documentation (<u>https://github.com/POETSII/tinsel</u>)

1.2. Document Structure

The remainder of this document is divided into five main sections: Section 2 details the innerworkings of the Softswitch; Section 3 provides an overview of the Supervisor, though this should be read in conjunction with the Mothership and Supervisor API documentation; Section 4 discusses the stand-alone compilation process for the Softswitches and Supervisor shared object involved in an application and details the required prerequisites; Section 5 describes the Composer, the Orchestrator component responsible for generating source files and compiling them; finally Section 6 discusses areas of future work and improvement.



2. The Softswitch

The Softswitch is the code that executes when a POETS application is run. It is a combination of general control code and code assembled from the device handler C-fragments and application definition provided by the XML. The Softswitch can be thought of as a very simple operating system that routes inbound packets to the correct device, sends any queued packets and executes device-specific handlers at appropriate times as shown in Figure 1. On a Tinsel-based POETS system, this is the code that executes on the RISC-V soft-cores with each hardware thread executing its own instance of the Softswitch.

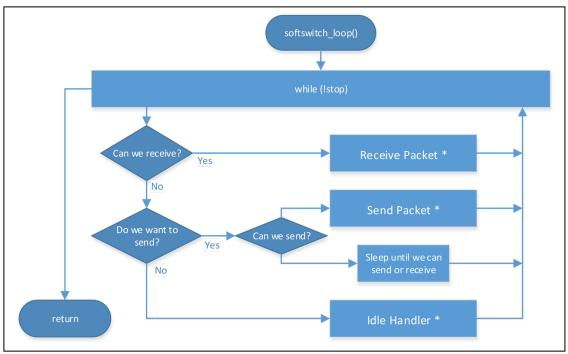


Figure 1: Abstract softswitch loop. Activities marked with a * call usersupplied handler code and execute the ReadyToSend handler.

The original Softswitch design was intended to host up to 1024 devices per Softswitch, however the data structure can support significantly more but actual real-world experience with Tinsel has shown that we may want to run considerably fewer devices per thread. The data structure supports hosting multiple device types on a single Softswitch; however the current implementation only supports executing a single device type per Tinsel core-pair¹ due to the limited instruction space available.

A note on terminology: In POETS Orchestrator parlance, the Softswitch deals in packets and not messages. Tinsel uses the term "message" to refer to what we would call packets. This document, the Softswitch source, Supervisor source and Composer uses the Orchestrator nomenclature where possible, however there are some instances where "message" is used to refer to a POETS Packet rather than a PMsg_p

¹ On Tinsel, instruction space is shared between pairs of cores. e.g. core 0 and core 1 share instruction space.

2.1. **Operation**

Once running, the Softswitch is fundamentally a large continuous control loop that that handles device interaction with the underlying hardware. This subsection describes the intricacies of this behaviour.

2.1.1. **Operating Modes**

The Softswitch can be operated in one of two modes (set at compile time) that affect how sent packets are handled:

In "Normal", or non-buffering, mode, a pin may only appear once in the list of pins wishing to send and the Softswitch assembles the packet to be sent (via a call to the pin's OnSend handler) immediately before it is emitted over the network. This means that the device's latest state used to assemble a packet and this may be different to the state that was used to determine that a pin wished to send a packet – if an application requires one packet per state update, then the application designer must account for this. A pin may only appear once in the list of pins wishing to send – it is up to the application to handle any required repeat transmissions. On Tinsel, the packet is assembled directly in the mailbox's send slot.

In Buffering mode, the Softswitch assembles the packet immediately after the application has determined that it wishes to send a packet. The assembled packet is added to a circular packet buffer and sent at a later time. A pin may appear multiple times in the ready-to-send list and packet buffer – unless the circular buffer is full, any call to the application's ReadyToSend handler that flags a pin as wanting to send will result in a packet being emitted at some point – a congested network may result in stale packets being emitted and applications should be designed to account for this.

2.1.2. Boot Sequence

Once the cores have been loaded by the Orchestrator (init /app), each thread begins to execute the Softswitch code. softswitch_main() begins the initialisation process by obtaining a pointer to the thread's ThreadContext structure and creating the Ready-to-Send circular buffer (rtsBuf). softswitch_init() is then called to continue initialisation.

softswitch_init() zeros all instrumentation and calls device_init() for each device hosted by the Softswitch. device_init() walks the device's data structure populating back pointers that are cannot be provided during code generation and then calls the device's OnInit handler.

Once initialisation is complete, the Softswitch enters softswitch_barrier(), which sends a packet to the Mothership to indicate that the thread has successfully booted. The thread will then block until it has received a packet with the P_CNC_BARRIER opcode set. This packet is sent by the Mothership after a run /app command is issued. When the Softswitch has been released from the barrier, the Softswitch enters softswitch_loop() after a short delay to allow other softswitches to start. The Softswitch remains in this loop until a packet with the P_CNC_STOP opcode is received, which causes the Softswitch to gracefully exit and stop execution.

2.1.3. Main Loop

Once entered, softswitch_loop() does not exit until ThreadContext->ctlEnd is non-zero. An overview of the default control flow in the non-buffering mode is shown in Figure 2. Detailed flow diagrams of the non-buffering and buffering modes are shown in Figure 3 and Figure 4 respectively. The order of some operations can be controlled at build time as detailed in Section 2.1.6.2.



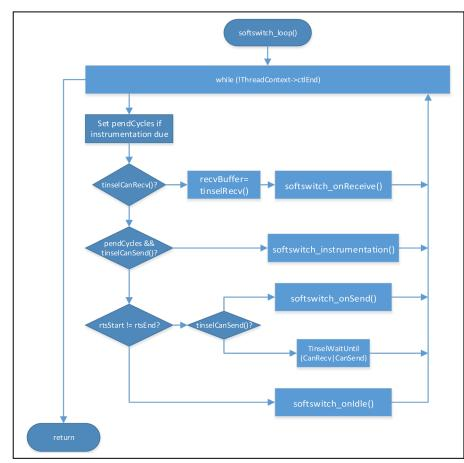


Figure 2: Abstract softswitch loop control flow: default order

2.1.4. Receive Handling

If there is a pending packet, the Softswitch retrieves it from the mailbox and calls softswitch_onReceive().softswitch_onReceive() decodes the headers, handling internal control packets from the Mothership (e.g. stop or instrumentation request) directly without invoking any device-specific code, and handles the packet appropriately by calling the correct device receive or control handler.

The current version of the Softswitch supports unicast and broadcast packets. Unicast packets trigger the OnReceive handler for a single pin, or the OnCtl handler, on a single device. A broadcast packet triggers the OnReceive handler for a single pin, or the OnCtl handler, on all devices hosted on the Softswitch.

For unicast packets, the value of the device address is checked to ensure that it is within the range of devices hosted by the Softswitch. An out of range device address results in the packet being dropped and the generation of a log packet.



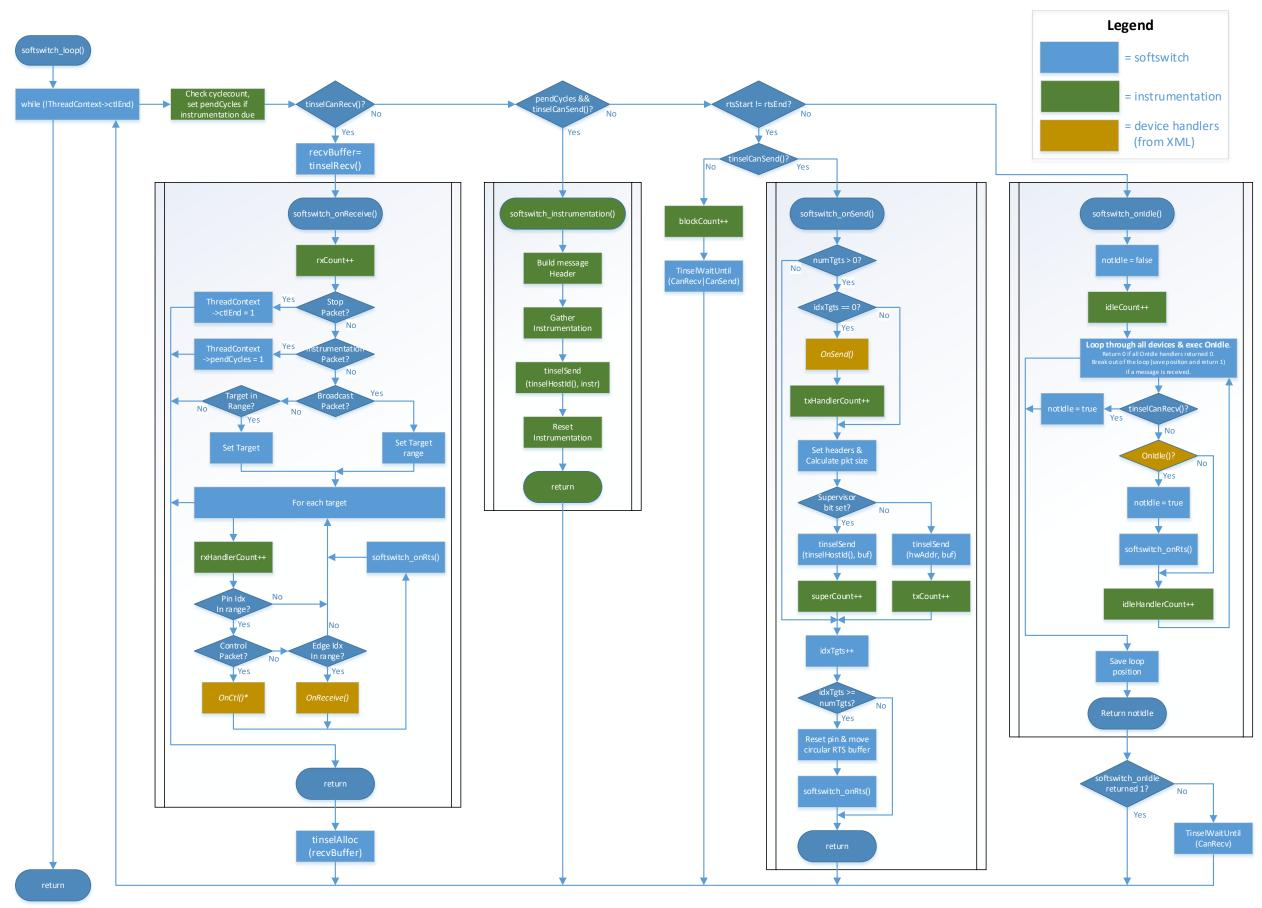


Figure 3: Detailed Softswitch loop control flow: Default execution order. See Figure 5 for softswitch_onRts() expansion.

Page 8 of 45



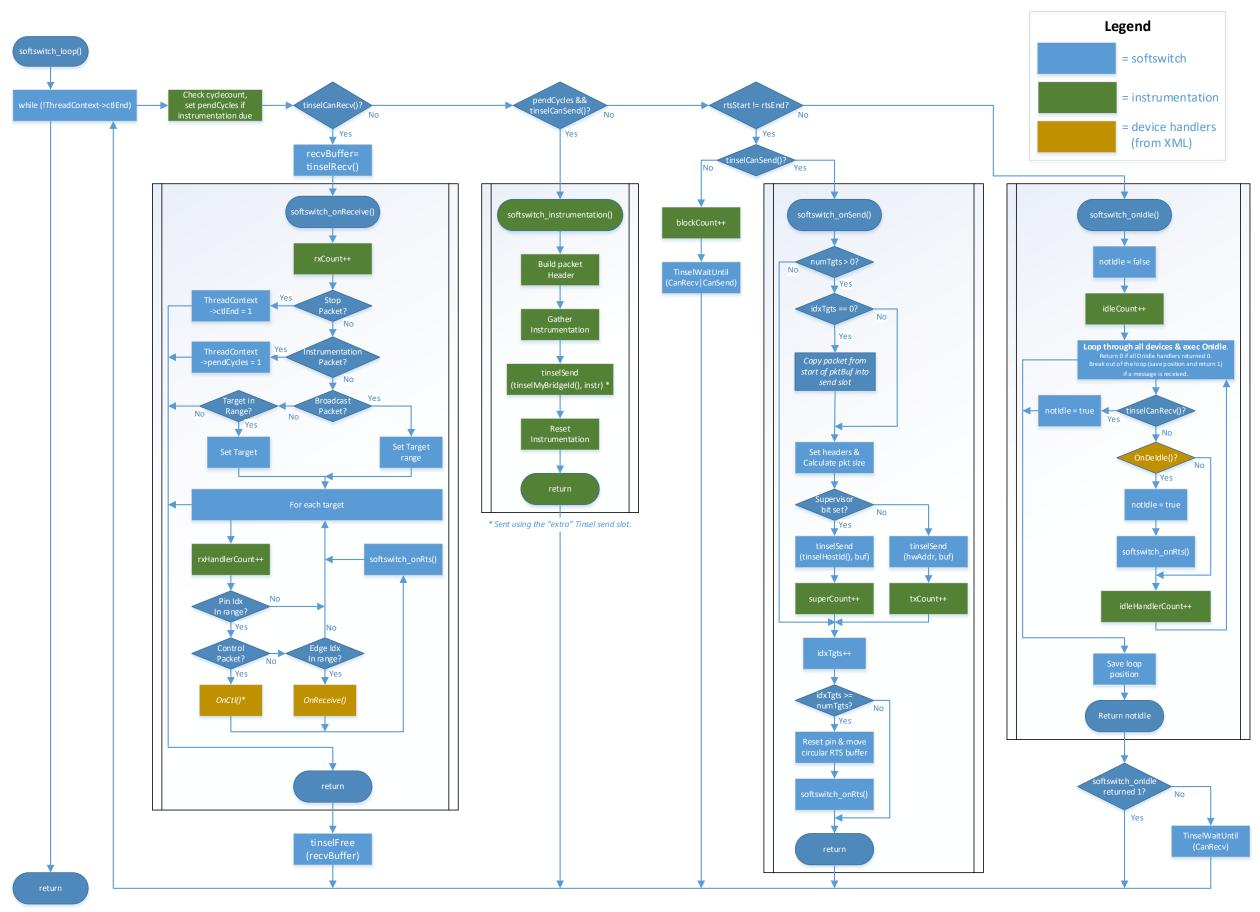


Figure 4: Detailed Softswitch loop control flow: Buffering mode. See Figure 5 for softswitch_onRts() expansion. OnSend occurs during softswitch_onRts().



2.1.5. Ready to Send handling

softswitch_onRTS() is intended to be executed any time there may have been a change in a device's state (e.g. any time a packet is received, a pin has finished sending or OnInit/OnIdle/OnCompute returns a non-zero value). This uses the device's ReadyToSend() handler to generate a 32-bit-wide bit field that indicates which, if any, pins wish to send given the current device state. In non-buffering mode, the Softswitch adds any flagged pins, which do not already have a pending send, to the RTS list. In buffering mode, the Softswitch calls the OnSend() handler for any flagged pins, adding the generated packet payload(s) to the packet buffer if there is space. A detailed flow diagram of softswitch_onRTS() for both modes is shown in Figure 5.

The Softswitch uses an array of pointers-to-output-pins to keep track of which pins wish to send. The size of the array is set using ThreadContext->rtsBufSize². The array is used as a circular buffer with ThreadContext->rtsStart holding the index of the first pending pin and ThreadContext->rtsEnd holding the index of the last pending pin. In buffering mode, a second array of 56-byte packets the same size as the RTS buffer exists and is used in parallel with the RTS buffer to track queued packets.

The following key points should be noted about the Ready to Send handling:

- A device can have no more than 32 output pins, including the implicit supervisor output pin if it has one.
- In non-buffering mode, an individual pin may only appear once in the RTS list and they appear in the order in which they were added to the list. The Softswitch has no concept of priority.
- In non-buffering mode, subsequent calls to ReadyToSend() that return a flag for a pin that already has a pending send (indicated by the pin's sendPending field) are ignored.
- In buffering mode, subsequent calls to ReadyToSend() when the circular buffer is full are ignored.
- It is not possible to remove a pin from the RTS list or a packet from the packet buffer once it has been added and a packet will, at some point, be sent.
- As per the GraphSchema specification, device state must not be updated within ReadyToSend(): the Softswitch prevents this by const-qualifying the state in the assembled ready to send handler.
- A pin that does not have any targets will not be added to the RTS list.

2.1.6. Send Handling

When the Softswitch determines that there is something to send (i.e. the RTS buffer start and end indices are not equal), the Softswitch checks to see if it is possible to send a packet. If it is not possible to send a packet, the Softswitch blocks on a call to TinselWaitUntil() until it is possible to either send or receive before returning to the start of the control loop. It should be noted that this has the potential to cause the Softswitch to deadlock during network congestion as TinselWaitUntil() does not (currently) support a timeout. However, if the Softswitch cannot send and cannot receive, it can do no useful work. In contrast, yielding to other threads may enable other threads to drain the network and clear the congestion. If it is possible to send a packet, softswitch_onSend() is called.

Page 10 of 45

 $^{^2}$ See Section 5.5.2.7 for details as to how this is set. By default, for non-buffering mode this is calculated by Composer as the number of connected output pins hosted on the Softswitch, allowing all output pins to have a send pending, up to MAX_RTSBUFFSIZE. **This buffer must have a size greater than one** – by default, Composer will not create a buffer with fewer than MIN_RTSBUFFSIZE (10) slots. In buffering mode, the size of the buffer is set to MAX_RTSBUFFSIZE.



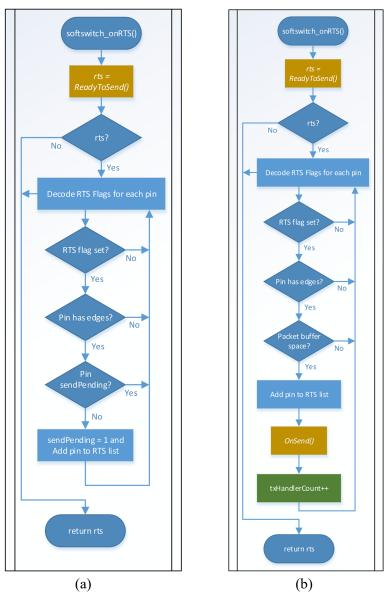


Figure 5: softswitch_onRTS execution flow for the normal mode of operation (a) and the buffering mode of operation (b)

Each time softswitch_onSend() is called, a single POETS packet is sent³. If a pin sends multiple packets (e.g. a pin has multiple targets), multiple calls to softswitch_onSend() are required. This prioritises receiving a packet over sending so that the network is drained as quickly as possible. The pin is only removed from the RTS list when the packet to the final target has been sent.

The first time softswitch_onSend() is called for a pending send for a pin, the payload for a packet is loaded into the last 56 bytes of the Tinsel send slot. The contents of a slot are persistent until re-written so this avoids a memcpy for each packet but nothing else can use the same slot – instrumentation and log packets make use of the "extra" send slot provided by Tinsel. In non-buffering mode, the slot is loaded by a call to the pin's OnSend() handler. In buffering mode, the slot

³ Unless the target pin has no targets specified, in which case no packets are sent and the pin is removed from the RTS list.

is loaded by memcpying the payload from the packet buffer. Each call to softswitch_onSend() writes the header section of the packet to the slot.

2.1.6.1. Idle handling

When there is nothing to receive and nothing to send, the Softswitch will execute the OnDeviceIdle handler for each device hosted on the Softswitch. The Softswitch will step through each device it has executed the handler for all devices in one sitting or it is interrupted by a received packet.

A non-zero return from an OnDeviceIdle handler indicates that something interesting happened and softswitch_onRTS() is called for the device. The boilerplate code for OnDeviceIdle defaults to returning a non-zero value.

If the Softswitch completes an uninterrupted iteration over all devices and all of the OnDeviceIdle handlers returned zero, the Softswitch will block on a call to TinselWaitUntil() until it is possible to receive a packet. This stops the Softswitch from emitting instrumentation packets but yields processing time to other threads that may be active.

2.1.6.2. Loop Order

The ordering of the receive and instrumentation processing steps in the main loop can be controlled. By default, the Softswitch prioritises receive to constantly drain the network; however, this can result in no instrumentation being sent by devices that are inundated with inbound packets. By defining SOFTSWITCH_PRIORITISE_INSTRUMENTATION at build time, the Softswitch instead prioritises sending instrumentation packets if it is possible to do so over receiving packets.

2.1.7. Shutdown

When the Softswitch receives a packet with the P_CNC_STOP opcode, it exits the main loop at the earliest opportunity and gracefully shuts down with softswitch_finalise(). softswitch_finalise() clears the RTS list and returns control of all of the tinsel slots to the hardware. No confirmation packet is sent.

2.2. XML-derived Handlers

The Softswitch is an assembly of boilerplate code around user-supplied handler code from the XML. This section details how user-supplied handlers are used and which variables they have access to.

2.2.1. Reserved Variable Names

In addition to the variables listed in Section 2.2.2 the Softswitch makes use of several additional global variables and pre-processor macros. To avoid conflicts with the inner workings of the Softswitch, user-supplied handlers and code must not define or use any variable names or defines that begin with:

- P_
- p_
- ___
- softswitch_

Additionally, user-supplied handlers and code must not define or set:

- LOG_BOARDS_PER_BOX
- LOG_CORES_PER_BOARD
- LOG_THREADS_PER_CORE

S



2.2.2. Available variables

	Table I: Variables ac	cessible within XML-derived handlers.
Variable Name	XML Handler(s)	Description
graphProperties	All	A pointer to the const-protected graphPropertie structure. The layout is derived from the GraphType' <properties> section. Only available if defined in the XML.</properties>
deviceProperties	All	A pointer to the const-protected devicePropertie structure. The layout is derived from the DeviceType's <properties> section. Only available if defined in the XML.</properties>
deviceState	All	A pointer to the deviceState structure. The layout i derived from the DeviceType's <state> section. This is const-protected in ReadyToSend. Only available if defined in the XML.</state>
edgeProperties	OnReceive	A pointer to the const-protected edgeProperties structure. The layout is derived from the InputPin' <properties> section. Only available if defined in the XML.</properties>
edgeState	OnReceive	A pointer to the edgeState structure. The layout i derived from the InputPin's <state> section. Only available if defined in the XML.</state>
message	OnReceive OnSend	A pointer to the payload section of a packet, cast to th relevant format for the handler as defined in the XML.
readyToSend	ReadyToSend	A pointer to a 32-bit bit field that is used to determin which pins wish to send.
ThreadContext	All	A pointer to the ThreadContext structure. This ha the layout detailed in Section 2.6. While available in handlers, it is not intended tha XML-derived code will access this directly.
deviceInstance	All	A pointer to the deviceInstance structure for the current device. This has the layout detailed in Section 2.6. While available in handlers, it is not intended that XML-derived code will access this directly.
pkt	OnReceive OnSend	A void* pointer to the payload section of a P_Pkt_ stored in a Tinsel slot. While available in handlers, it is not intended tha XML-derived code will access this directly.

2.2.3. **Macros of Convenience**

The Softswitch header provides several "Macros of convenience" to make writing handlers slightly easier. These macros are detailed in Table II.

POETS N

Table II: Convenience macros that may be used within user-supplied handler code.

Macro	Evaluated to	Intended	Usage	
		handler		
	graphProperties->x	All	Access to the	
GRAPHPROPERTIES(x)	grapheropercies-3x	All	GraphProperties struct.	
			Access to the	
DEVICEPROPERTIES(x)	<pre>deviceProperties->x</pre>	All	DeviceProperties struct for	
			the current device.	
DEVICESTATE(x)	deviceState->x	All	Access to the DeviceState	
DEVICESTATE(x)	devicestate->x	All	struct for the current device.	
EDGEPROPERTIES(x)	edgeProperties->x	OnReceive	Access to the EdgeProperties	
EDGEFROPERTIES(X)	eugernopenties->x	Olikeceive	struct for the current edge.	
	edgeState->x	OnReceive	Access to the EdgeState	
EDGESTATE(x)		OnReceive	struct for the current pin.	
	message->x	OnReceive	Access to the formatted	
MSG(x)		OnSend	packet payload for the input	
		Oliseliu	or output packet.	
PKT(x)	message->x	OnReceive	Alternative to MSG()	
	liessage-//	OnSend	Alternative to MSO()	
			Sets the RTS flag for the	
	*		specified pin name. The name	
RTS(x)	<pre>*readyToSend = RTS_FLAG_##x</pre>	OnSend	passed to this macro must	
			match the name of the pin	
			specified in the XML.	
	*readyToSend =		Sets the RTS flag for the	
RTSSUP()	RTS_SUPER_	OnSend	implicit supervisor pin.	
	IMPLICIT_SEND_FLAG		implicit supervisor plit.	

2.2.4. SharedCode

The Softswitch has access to the Graph Type's SharedCode section from the XML. If it exists in the XML, it is placed at the top of the generated source file immediately below the properties and state declarations. Shared code is intended to contain free functions, constant variables and defines that are shared across multiple handlers. This is an ideal place to place **#includes** and **#defines** that are common throughout the entire application.

The user-supplied shared code exists at the top of the generated per-core source - it is not instanced per device. Shared code does not have access to the properties and state structures - any non-constant values that the functions require must be passed in as arguments.

2.2.5. ReadyToSend

A device's ReadyToSend handler is called any time something of interest occurs as a result of an XML-derived handler. This includes:

- OnInit returning "1".
- OnIdle/OnDeIdle returning "1".
- When an output pin has sent to its last target.
- After processing a received packet.

ReadyToSend has const-protected (i.e. read-only) access to the device's properties and state along with the graph's properties. While ReadyToSend has access to any variables or methods declared in the application's <SharedCode> section, it must not change any state. ReadyToSend should only update the bit field pointed to by readyToSend and any variables declared within ReadyToSend.

The bit field is defined as a uint32_t with each bit corresponding to an output pin. This means that there can be a total of 32 possible output pins (including the implicit supervisor output pin, if defined) per device type.

2.2.5.1. ReadyToSend Flags

A ReadyToSend bit flag variable (of the format RTS_FLAG_<PINNAME>) is automatically generated for each output pin defined in the XML. Additionally the RTS_SUPER_IMPLICIT_SEND_FLAG variable is available if the device has an implicit Supervisor output pin.

The generated ReadyToSend flags should be ORed with the bit field pointed to by readyToSend to indicate that a pin wishes to send. E.g. *readyToSend |= RTS_SUPER_IMPLICIT_SEND_FLAG

2.2.6. OnInit

A device's OnInit handler is called during initialisation before the Softswitch reaches the barrier. OnInit can be used to carry out any initialisation that cannot be handled with the generated properties and state initialisers.

Returning 1 triggers a call to ReadyToSend. By default, the handler returns 1 after the XML-derived C fragment has been executed.

2.2.7. OnReceive

Each pin type has an associated OnReceive handler that is called when a packet is received for that pin. In addition to the device properties, device state and graph properties, the handler has access to the specific edge state and edge properties for the specific edge that triggered the handler. The payload of the packet is accessed through the message variable (or by using the MSG() or PKT() macros).

2.2.8. **OnSend**

OnSend prepares a packet to be sent with user-supplied code populating the payload of the packet. In the non-buffering more, OnSend is called immediately before the first packet for a pin is sent and forms the packet directly in the Tinsel send slot. In buffering mode, the packet is formed in a packet buffer immediately after the ReadyToSend handler completes. The payload of the packet is accessed through the message variable (or by using the MSG() or PKT() macros).

2.2.9. OnDeviceIdle

A device's OnIdle handler may be called any time the Softswitch has no packets to send or receive. There is no guarantee on when OnIdle is called or how many times it will be called, only that it will be called eventually.

2.2.10. OnHWIdle

Called when the hardware idle detection triggers. Not currently implemented.

2.2.11. OnCtl

Called when a packet with a user-defined opcode is received. Not currently implemented.

2.3. **Device Identification**

Devices have two indices that uniquely identify them in different contexts. The first of these is the thread-unique Device ID. This is the value used in the Device Address section of the swAddr header and uniquely identifies the device in the application when combined with the hardware address.

The second of these is the Supervisor-unique Device Index. The deviceIdx uniquely identifies the device within the scope of a Supervisor (i.e. within a box). The deviceIdx is used to populate the pinAddr header for control packets where the destination needs to know which device sent a packet. This includes log packets and packets sent to the Supervisor's implicit receive pin.

2.4. Log Packets

handler_log() is a method provided by the Softswitch to allow user-supplied handler code to send log messages to the Logserver via the Mothership. These packets have the P_CNC_LOG Opcode set. Log messages may be up to four packets long, with the length of message that can be encapsulated dependent on the specific log handler that the Softswitch has been compiled with.

handler_log() is declared as a variadic macro in softswitch.h with the following expected call pattern:

void handler_log(int level, const char * pkt, F... args)

handler_log() calls __handler_log(), a variadic template method with the following signature:

inline void handler_log(uint32_t src, int level, const char * pkt, F... args)

where:

level indicates the priority of the message with higher values indicating higher priority messages. The Softswitch can be configured at compile time to ignore messages with priorities below a given threshold by defining P_LOG_LEVEL . By default, packets with priority 2 or greater are sent by the Softswitch.

pkt is a pointer to the c-string representation of the log message. In printf parlance, this is the format string.

args are the values that the log message is meant to encode.

src is taken from the device's devInst_t->deviceIdx field and uniquely identifies the
device on the supervisor

The first byte of the payload of the emitted packet is used to send a decrementing sequence number to facilitate fragmented log packets. E.g. the first log packet has the greatest sequence number and the last packet always has a sequence number of zero. A struct for the format of the log packet payload is provided in poets_pkt.h.

The Softswitch currently includes one log handler (the trivial log handler), which can be enabled at compile time by defining TRIVIAL_LOG_HANDLER at compile time.

2.4.1. Trivial log Handler

The trivial log handler only sends the format string portion of the provided log packet – all additional arguments and values are ignored. This gives a per-packet payload of 55 characters and a total maximum packet length of 220 characters, including the trailing null character. Log messages longer than 219 characters are truncated to 219 characters and sent.

2.5. Instrumentation

The Softswitch includes basic thread-level instrumentation that can be enabled by defining SOFTSWITCH_INSTRUMENTATION at build-time. Additional per-core instrumentation counters (e.g. cache hit/miss/writeback counts and CPU Idle count) are enabled if TinselEnablePerfCount == true. Each instrumentation packet includes the sending thread's cache of the per-core counters.

The current set of instrumentation is designed to fit in a single packet that is sent roughly every P_INSTR_INTERVAL cycles (by default this is defined as 240000000 cycles, giving an instrumentation packet roughly every second on Tinsel 0.6.3).

A struct for the format of an instrumentation packet payload is provided in poets_pkt.h and is summarised in Table III.

Field	32-bits of payload remain unused for future use. Field Type Description	
swAddr	uint32_t	Software address. Mothership and CNC bits set. Opcode set to P CNC INSTR.
pinAddr	uint32_t	Set to the Hardware address of the sending Softswitch.
cIDX	uint32_t	Index (sequence) of the instrumentation packet.
cycles	uint32_t	Cycle count since last instrumentation packet.
rxCnt	uint32_t	Number of POETS packets received.
rxHanCnt	uint32_t	Number of times a device OnReceive handler has been called.
txCnt	uint32_t	Number of POETS packets sent to other devices.
supCnt	uint32_t	Number of POETS packets sent to motherships.
txHanCnt	uint32_t	Number of times a device OnSend handler has been called.
idleCnt	uint32_t	Number of times Softswitch_onIdle called.
idleHanCnt	uint32_t	Number of times a device OnCompute handler has been called.
blockCnt	uint32_t	Number of times the mailbox has indicated that it is not possible to send a packet.
missCount	uint32_t	Cache miss count ⁴ .
hitCount	uint32_t	Cache hit count ⁴ .
writebackCount	uint32_t	Cache writeback count ⁴ .
CPUIdleCount	uint32_t	CPU Idle count ⁴ .

 Table III: Instrumentation packet layout, including header field specification.

 22 hits of analysis around for fitting used.

2.6. Data Structure

The Softswitch's data structure is split between the top and bottom of the thread's memory partition. The ThreadContext is stored at the base of what Tinsel refers to as the heap and the rest of the data structure is stored on the stack. Figure 6 shows the data structure and its linkage.

The ThreadContext (Table IV) anchors the rest of the data structure and is stored at the base of the DRAM "heap". A pointer to the ThreadContext is obtained during Softswitch initialisation with tinselHeapBase(), which is then static_casted to a PThreadContext*.

Pointers to all instances of properties and state throughout the data structure are stored as void pointers as the data structure has no knowledge of (and need to know) the underlying structure of the application-specific properties and state. The generated code static_casts the void pointers to the correct application-specific typing as required, e.g. within the boilerplate code that is pre-pended to device handlers.

⁴ Since the last instrumentation packet was sent.

Table IV: Thread Context. Defined in softswitch_common.h as PThreadContext/ThreadCtxt_t.			
Field	Туре	Description	
numDevTyps	uint32_t	Number of device types on this Softswitch ⁵ .	
devTyps	devTyp_t*	Pointer to an array of device types.	
numDevInsts	uint32_t	Number of devices hosted by this Softswitch.	
devInsts	devInst_t*	Pointer to an array of device instances.	
properties	const void*	Graph global properties.	
rtsBufSize	uint32_t	The size of the RTS circular buffer.	
rtsBuf	outPin_t**	Pointer to the RTS circular buffer.	
pktBuf	P_Pkt_pyld_t*	Pointer to the send packet buffer. Only exists in	
рксвиј	P_PRL_pylu_l	buffering mode.	
rtsStart	uint32_t	Index of the first entry in the RTS buffer.	
rtsEnd	uint32_t	Index of the last entry in the RTS buffer.	
idleStart	uint32_t	Index of which device to start softswitch_OnIdle from.	
ctlEnd	uint32_t	Loop control value: $0 = \text{stop}, 1 = \text{run}.$	
lastCycles	uint32_t	Cycle count last time instrumentation was sent.	
pendCycles	uint32_t	Indicates whether it is time to send instrumentation.	
txCount	uint32_t	Number of packets sent ⁶ .	
superCount	uint32_t	Number of Supervisor packets sent ⁶ .	
rxCount	uint32_t	Number of packets received over the network ⁶ .	
txHandlerCount	uint32_t	Number of OnSend handlers called ⁶ .	
rxHandlerCount	uint32_t	Number of OnReceive handlers called ⁶ .	
idleCount	uint32_t	Number of times softswitch_OnIdle called ⁶ .	
idleHandlerCount	uint32_t	Number of times OnIdle/OnCompute called ⁶ .	
blockCount	uint32_t	Number of times network has been blocked ⁶ .	
cycleIdx	uint32_t	Index of the instrumentation packet.	
lastmissCount	uint32_t	Cache miss count ⁷ .	
lasthitCount	uint32_t	Cache hit count ⁷ .	
lastwritebackCount	uint32_t	Cache writeback count ⁷	
lastCPUIdleCount	uint32_t	CPU Idle count ⁷ .	

Initialisers for all thread-specific structures are placed in the generated per-thread code (vars_<core>_<thread>.cpp). The initialiser for the GraphProperties is placed in vars_<core>.cpp, which is common for all threads on a core.

The initialiser for the ThreadContext relies on an attribute to place it in the correct section of the compiled binary:

__attribute__((section (".thr<THREADNUMBER>_base")))

where THREADNUMBER is the number of the thread on the core, e.g. Thread 0 is ".thr0_base". This is a GCC-specific option, #pragma section() and __declspec(allocate)) may provide equivalent functionality under MSVC.

Data that is common across all devices of the same type (e.g. handler pointers, size of properties/state, pin types, etc.) are stored in structures shown in the definitions section and detailed in Section 2.6.1. Data that is device-specific (e.g. pointers to device/edge properties/state, pin targets, etc.) are stored in the structures shown in the instance section and detailed in Section 0

⁵ This will always be 1. A softswitch can only host a single device type.

⁶ Reset each time an instrumentation packet is sent.

⁷ Since the last time instrumentation was sent.



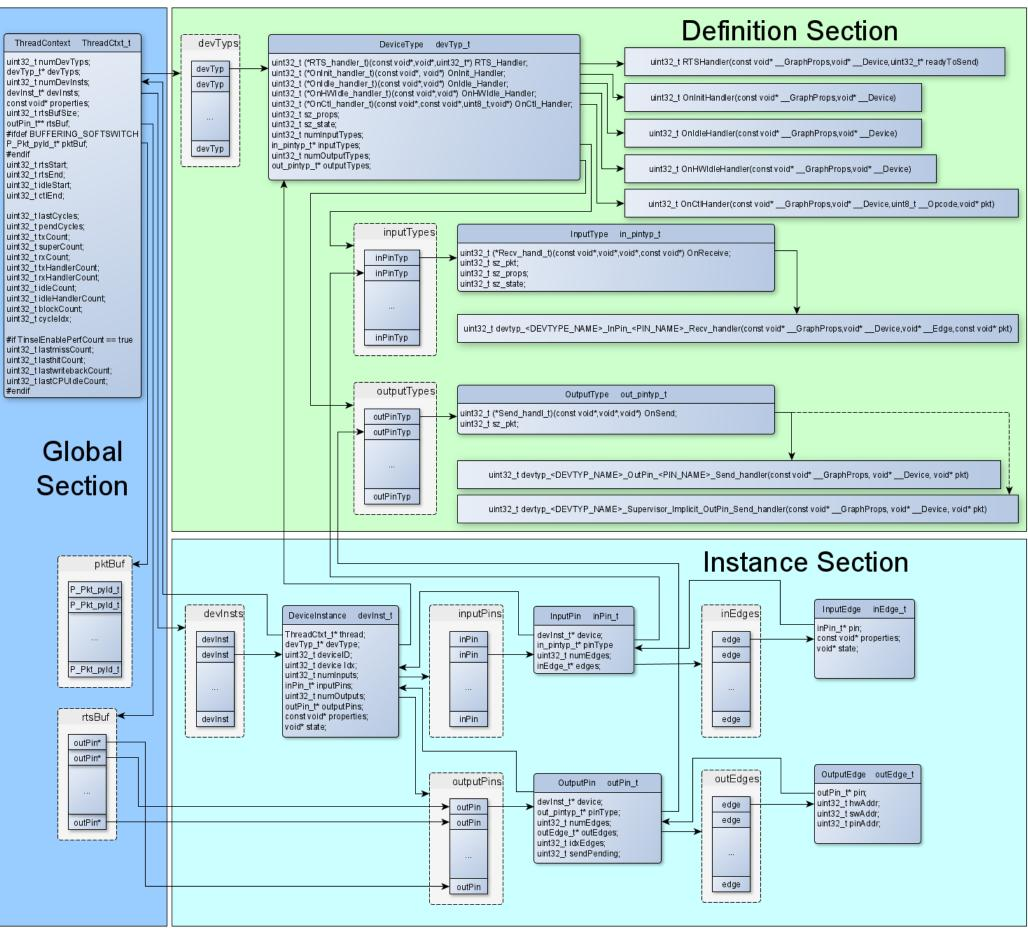


Figure 6: Softswitch Data structure. The pktBuf array only exists if the Softswitch has been compiled in buffering mode.



2.6.1. Definitions Section

The definitions section of the Softswitch data structure contains structures that define the behaviour of devices hosted on the Softswitch.

The definitions section of the data structure is anchored around an array of device type structs (Table V). Each device type struct contains pointers to the device-level handlers; the size of the properties and state structs; the number of input pins and output pins the device type has; and pointers to arrays of input pin and output pin types.

The input pin type struct (Table VI) contains a function pointer to the pin type's receive handler and the sizes of the packet, edge properties and edge state. The output pin type struct (Table VII) contains a pointer to the send handler and the size of the packet.

Field	Туре	Description
RTS_Handler	RTS_handler_t	Function pointer to the device type's RTS handler.
OnInit_Handler	OnInit_handler_t	Function pointer to the device type's OnInit handler.
OnIdle_Handler	OnIdle_handler_t	Function pointer to the device type's OnIdle handler.
OnHWIdle_Handler	OnHWIdle_handler_t	Function pointer to the device type's OnHWIdle handler. ⁸
OnCtl_Handler	OnCtl_handler_t	Function pointer to the device type's OnCtl handler. ⁸
sz_props	uint32_t	Size in bytes of the device type's properties.
sz_state	uint32_t	Size in bytes of the device type's state.
numInputTypes	uint32_t	Number of input pin types the device type has.
inputTypes	in_pintyp_t*	Array of input pin types. Devices pins point to this.
numOutputTypes	uint32_t	Number of output pin types the device type has.
outputTypes	out_pintyp_t*	Array of output pin types. Devices pins point to this.

Table V: Device Type struct.	Defined in softswitch	_common.h as PDeviceType/devTyp_	t

Table VI: Input PinType struct. Defined in softswitch_common.h as PInputType/in_pintyp_t

Field	Туре	Description
Recv_handler	Recv_handler_t	Function pointer to the input's receive handler.
sz_pkt	uint32_t	Size in bytes of the packet.
sz_props	uint32_t	Size of the edge's properties.
sz_state	uint32_t	Size of the edge's state.

Table VII: Output PinType struct. Defined in softswitch_common.h as POutputType/out_pintyp_t

Field	Туре	Description
Send_Handler	Send_handler_t	Function pointer to the input type's send handler.
sz_pkt	uint32_t	Size in bytes of the packet.

⁸ Currently not fully implemented

2.6.2. Instance Section

The instance section contains all of the device-specific data for each device hosted on the Softswitch.

The instance section is anchored around an array of device instance structs (Table VIII). Each device instance includes a back pointer to the thread context, a pointer to the device type, the device's ID on this thread and the device's Supervisor-unique index. The struct also contains pointers to an array of output pin structs (Table IX), an array of input pin structs (Table XI), properties and state along with the sizes of the two arrays.

Field	Туре	Description
thread	PThreadContext*	Back pointer to the ThreadContext.
devType	<pre>const devTyp_t*</pre>	Pointer to the Device Type.
deviceID	uint32_t	Thread-unique ID (index) of the device.
deviceIdx	uint32_t	Supervisor-specific device index.
numInputs	uint32_t	Number of inputs the device has.
inputPins	inPin_t*	Pointer to the inputPin array.
numOutputs	uint32_t	Number of outputs the device has.
outputPins	outPin_t*	Pointer to the outputPin array.
properties	const void*	Pointer to the device's properties.
state	void*	Pointer to the device's state.

Table IX: Input pin instance struct. Defined in softswitch_common.h as PInputPin/inPin_t

Field	Туре	Description
device	<pre>const PDeviceInstance*</pre>	Back pointer to the device instance.
pinType	in_pintyp_t*	Pointer to the pin type.
numEdges	uint32_t	Number of sources.
inEdges	inEdge_t*	Pointer to array of input edge structs (Table X)

Table X: Input edge instance struct. Defined in softswitch_common.h as PInputEdge/inEdge_t

Field	Type Description	
pin	const PInputPin*	Back pointer to pin the pin instance.
properties	const void*	Pointer to the edge properties.
state	void*	Pointer to the edge state.

Table XI: Output pin instance struct. Defined in softswitch_common.h as POutputPin/outPin_t

Field	Туре	Description
device	PDeviceInstance*	Back pointer to the device instance.
pinType	out_pintyp_t*	Pointer to the pin type.
numEdges	uint32_t	Number of targets the pin has.
outEdges	outEdge_t*	Pointer to the array of output edge structs (Table XII).
idxEdges	uint32_t	Index of the next edge to send on
sendPending	uint32_t	Flag indicating the pin wants to send.

Table XII: Output edge instance struct. Defined in softswitch_common.h as POutputEdge/outEdge_t

Field	Туре	Description
pin	POutputPin*	Back pointer to pin the pin instance.
hwAddr	uint32_t	Target Hardware Address.
swAddr	uint32_t	Target Software Address.
pinAddr	uint32_t	Target Pin Address.

O E H S H



2.7. Configuration Options

The compilation of the Softswitch sources can be influenced by several pre-processor defines. For convenience, Table XIII summarises these options, their location, their default and where their use is discussed in this document.

Table VIII. Softswitch configuration parameters

Definition	Location	Default	Section Reference
Generation			
MAX_RTSBUFFSIZE	Composer.cpp	4096	Footnote 2
MIN_RTSBUFFSIZE	Composer.cpp	10	Footnote 2
Build			
DISABLE_SOFTSWITCH_INSTRUMENTATION	<environment <br="">Makefile></environment>	undefined	2.5
SOFTSWITCH_PRIORITISE_INSTRUMENTATION	<environment <br="">Makefile></environment>	-	2.1.6.2
TRIVIAL_LOG_HANDLER	<environment <br="">Makefile></environment>	defined	2.4
P_LOG_LEVEL	softswitch.h	2	2.4
TinselEnablePerfCount	(tinsel) config.h	true	2.5

2.8. Alternative Backends

While designed to be used with Tinsel, it is possible to use the Softswitch with alternative backends. This requires minimal changes to the underlying code. This has proved to be very useful for debugging and application development with an MPI-based backend.

Any alternative backend must provide a tinsel.h that abstracts the tinsel methods listed in Table XIV and provides the defines/consts listed in Table XV for the Softswitch to operate without modification. Alternative backends that require initialisation and/or de-initialisation must also define the implementation-specific macros listed in Table XVI.

The backend must also provide the following enum and method:

```
typedef enum {TINSEL_CAN_SEND = 1, TINSEL_CAN_RECV = 2} TinselWakeupCond;
#ifdef __cplusplus
INLINE TinselWakeupCond operator | (TinselWakeupCond a, TinselWakeupCond b)
{
    return (TinselWakeupCond) (((uint32_t) a) | ((uint32_t) b));
}
#endif
```



Table XIV: Backend methods required by the Softswitch. Different methods are required for Tinsel 0.6 and 0.8.

Method	Tinsel Version	Description
<pre>uint32_t tinselId()</pre>		Return the Hardware Address of the current thread.
<pre>uint32_t tinselHostId()</pre>		Return the Hardware Address of the Mothership.
<pre>uint32_t tinselMyBridgeId()</pre>	0.8	Return the Hardware Address of the Mothership for this core.
<pre>void* tinselHeapBase()</pre>		Return pointer to base of thread's "heap" section.
<pre>volatile void* tinselSlot(int n)</pre>	0.6	Get pointer to message-aligned slot in "mailbox" scratchpad.
<pre>volatile void* tinselSendSlot()</pre>	0.8	Get pointer to the send slot.
<pre>volatile void* tinselSendSlotExtra()</pre>	0.8	Get pointer to the extra send slot.
<pre>void tinselAlloc(volatile void* addr)</pre>	0.6	Give the mailbox permission to use given address to store a message.
<pre>void tinselFree(volatile void* addr)</pre>	0.8	return a receive slot to the hardware.
<pre>int tinselCanRecv()</pre>		Determine if calling thread can receive a message.
<pre>volatile void* tinselRecv()</pre>		Receive message.
<pre>int tinselCanSend()</pre>		Determine if calling thread can send a message.
<pre>void tinselSetLen(int n)</pre>		Set the length (in flits) to be sent.
<pre>void tinselSend(int dest, volatile void* packet)</pre>		Send message at packet to dest. packet must be a pointer to a slot.
<pre>uint32_t tinselUartTryPut(uint8_t x)</pre>		Send byte to host (over DebugLink UART) (Returns non-zero on success).
<pre>void tinselWaitUntil(TinselWakeupCond cond)</pre>		Suspend thread until wakeup condition satisfied.
<pre>uint32_t tinselCycleCount()</pre>		Get the Cycle count performance counter.
<pre>uint32_t tinselMissCount()</pre>		Get the Cache miss performance counter.
<pre>uint32_t tinselHitCount()</pre>		Get the Cache hit performance counter.
<pre>uint32_t tinselWritebackCount()</pre>		Get the Cache writeback counter.
<pre>uint32_t tinselCPUIdleCount()</pre>		Get the CPU Idle performance counter.

Table XV: Defines/consts required by the Softswitch

Define	Туре	Description
TinselMaxFlitsPerMsg	integer	The number of flits each packet is divided into.
TinselLogMsgsPerThread	integer	Base 2 log of the number of packet slots per thread.
TinselLogBytesPerMsg	integer	Base 2 log of the size of the packet's payload.
TinselLogBytesPerFlit	integer	Base 2 log of the size of each flit.
TinselMeshXBitsWithinBox	integer	Number of bit used for each box X address
TinselMeshYBitsWithinBox	integer	Number of bit used for each box Y address
TinselMeshXLenWithinBox	integer	Width of the board grid within a box.
TinselMeshYLenWithinBox	integer	Height of the board grid within a box.
TinselLogCoresPerBoard	integer	Base 2 log of the number of cores per box.
TinselLogThreadsPerCore	integer	Base 2 log of the number of hardware threads per core.
TinselEnablePerfCount	boolean	Indicates whether the Tinsel perf counters are enabled
TinselClockFreq	integer	Core clock frequency in MHz.

Table XVI: Initialisation and de-initialisation macros.

Macro	Description
BACKEND_INIT(a)	Backend initialisation. Called before entry into softswitch_main().
BACKEND_DEINIT()	Backend teardown. Called after return from softswitch_main().



 3. The Supervisor
 The Supervisor is a shared object that is provides application-specific behaviour for points in the Mothership's execution. The underlying filesystem and network – this metwork shares, etc.
 The callable methods contained within the All of the methods with The Supervisor is a shared object that is loaded by the Mothership at application initialisation. It provides application-specific behaviour for a set of pre-defined methods that are called at specific points in the Mothership's execution. The Supervisor executes in x86-land with access to the underlying filesystem and network – this means that user-supplied code can read/write files, access

The callable methods contained within the Supervisor shared object are summarised in Table XVII. All of the methods, with the exception of SupervisorIdx2Addr(), GetSupervisorAddresses() and GetSupervisorApi(), return non-zero if an error occurs.

Method	Description
<pre>int SupervisorInit()</pre>	Called to initialise the Supervisor. Allocates the properties and state. Calls the Supervisor's OnInit handler.
<pre>int SupervisorCall(std::vector<p_pkt_t>&, std::vector<p_addr_pkt_t>&)</p_addr_pkt_t></p_pkt_t></pre>	Method for processing received packets. This will call the correct receive handler to process the inbound packet, either the implicit receive handler or a pin-specific handler (when implemented). SupervisorCall takes a reference to a vector of input packets and a reference to a vector of output addressed packets. The vector of addressed packets will contain entries if there are packets to be sent.
<pre>int SupervisorIdle()</pre>	A method that may be called periodically when the Mothership has no other work to do. Calls the Supervisor's OnIdle handler.
<pre>int SupervisorCtl()</pre>	A method to handle received messages. This encapsulates the Supervisor's OnCTL handler. ⁹
<pre>int SupervisorRTCL()</pre>	A method to handle events emitted by the RTCL. Calls the Supervisor's OnRTCL handler. ⁹
<pre>int SupervisorExit()</pre>	A method to gracefully tear down the Supervisor during Orchestrator exit. Calls the Supervisor's OnStop handler.
<pre>uint64_t SupervisorIdx2Addr(uint32_t)</pre>	A method to convert a device index to a full- symbolic address.
<pre>void GetSupervisorAddresses (std::vector<supervisordeviceinstance_t>&)</supervisordeviceinstance_t></pre>	A method to provide a copy of the DeviceVector to the Mothership.
<pre>SupervisorApi* GetSupervisorApi()</pre>	A method to return a pointer to the Supervisor API contained within the Supervisor.

Table XVII: Supervisor shared object methods

The front-end methods interact with a class (Supervisor, Figure 7) that encapsulates all of the application-specific behaviour. All of the class members are static and the definitions of all of the methods along with the SupervisorProperties_t and SupervisorState_t structs are contained within the generated source code. All of the methods must be present in the generated source file, even if they only contain a "return 0;" stub.

⁹ Not currently implemented.



Supervisor]
+ SupervisorInit: bool	SupervisorProperties_t
+ SupervisorProperties : SupervisorProperties t*	ř
+ SupervisorState : SupervisorState_t*	
+ DeviceVector : const std::vector< SupervisorDeviceInstance_t >	SupervisorState_t
+ ThreadVector : const std::vector< uint32_t >	
+api : SupervisorApi	
+ DeviceNameMap : const std::map< std :: string, const Superviso	SupervisorDeviceInstance_t
+ OnImplicit(: P Pkt t*): int	+ HwAddr : uint32_t
+ OnPkt(: P Pkt_t*): int	+ SwAddr : uint32_t
+ OnInit(): int	+ Name : std::string
+ OnStop() : int	
+ OnCtl() : int	

Figure 7: Supervisor class diagram.

3.1. Supervisor API

Application writers have access to a Supervisor API (encapsulated within the Super namespace) that provides several utility methods. The API is provisioned by the Mothership during initialisation. For further details, see the Supervisor API section of the Mothership documentation.

3.2. XML-derived Handlers

Like the Softswitch, the Supervisor is a combination of boilerplate code wrapped around usersupplied handlers derived from the application's XML definition. This subsection details the variables available within user-supplied code, reserved variable names and how the XML-derived code fragments are used.

3.2.1. Available variables

Each handler has access to a set of pre-defined variables (Table XVIII) that can be referenced within the body of the handler.

Table AVIII. Vallables accessible within AVIL-derived handlers.		
Variable Name	XML	Description
	Handler(s)	
graphProperties	All	A pointer to the const-protected graphProperties structure.
		The layout is derived from the GraphType's
		<properties> section.¹⁰</properties>
supervisorProperties	All	A pointer to the const-protected supervisorProperties
		structure. The layout is derived from the Supervisor's
		<properties> section.¹⁰</properties>
supervisorState	All	A pointer to the supervisorState structure. The layout is
		derived from the Supervisor's <state> section. ¹⁰</state>

Table XVIII: Variables accessible within XML-derived handlers.

3.2.2. Reserved Variable Names

In addition to the variables listed in Table XVIII, the Supervisor makes use of several additional variables. To avoid conflicts with the inner workings of the Supervisor, user-supplied handlers and code must not define or use any variable names or defines that begin with:

- p_
- ____

Additionally, user-supplied handlers and code must not define or set:

- DeviceVector
- CoreVector

¹⁰ Only available if defined in the XML

[•] P_



3.2.3. Macros of Convenience

The Supervisor provides several pre-processor macros to provide more convenient access to the underlying Supervisor data structures for application developers. The macros exist in supervisor_generated.h and are created as part of the Composer's code generation process. The available macros are described in Table XIX.

3.2.4. SharedCode

The Supervisor has access to the Graph Type's SharedCode section from the XML. If it exists in the XML, it is placed at the top of the generated source file immediately below the properties and state declarations. SharedCode is not contained within a method and variables/functions declared in it may be used by other handlers. This is an ideal place to place **#includes** and **#defines** that are common throughout the entire application.

3.2.5. Code

The Supervisor's Code section from the XML is placed below the Graph Type's SharedCode. Code is not contained within a method and variables/functions declared in it may be used by other handlers. The Supervisor Code fragment may reference supervisorProperties and supervisorState. This is an ideal place to place **#includes** and **#defines** that are common throughout the Supervisor.

Macro	Evaluates to	XML handler	Usage
GRAPHPROPERTIES(x)	Graph Properties->x	all	Access to the Graph Properties struct. Usage is GRAPHPROPERTIES (<member>) = <val></val></member>
SUPPROPERTIES(x)	Supervisor properties->x	all	Access to the Supervisor Properties struct. Usage is SUPPROPERTIES (<member>) = <val></val></member>
SUPSTATE(x)	Supervisor State->x	all	Access to the Supervisor State struct. Usage is SUPSTATE (<member>) = <val></val></member>
MSG(x)	message->x	OnReceive	Access to member of the formatted payload struct for an inbound packet. Usage is MSG(<member>) = <val></val></member>
PKT(x)	message->x	OnReceive	Access to member of the formatted payload struct for an inbound packet. Usage is PKT(<member>) = <val></val></member>
REPLY(x)	reply->x	OnReceive	Access to member of the formatted payload struct for a reply packet. Usage is MSG(<member>) = <val></val></member>
BCAST(x)	bcast->x	OnReceive	Access to member of the formatted payload struct for a broadcast packet. Usage is BCAST(<member>) = <val></val></member>
RTSREPLY()	rtsReply= true	OnReceive	Indicates that the handler has requested that the reply packet is sent.
RTSBCAST()	rtsBcast= true	OnReceive	Indicates that the handler has requested that the broadcast packet is sent.

3.2.6. OnInit

A Supervisor's OnInit handler is called during initialisation. OnInit can be used to carry out any initialisation that cannot be handled with the generated properties and state initialisers.



OnInit is used to allocate ____SupervisorProperties and ___SupervisorState so it must always be called by the Mothership, even if no application-specific initialisation behaviour is defined. Calling OnInit multiple times has no effect as the first execution sets ___SupervisorInit = true and all subsequent calls will return -1.

3.2.7. OnSupervisorIdle

OnSupervisorIdle may be called any time the Mothership has no other work to do. There is no guarantee when, or even if, this will be called.

3.2.8. OnImplicit

OnImplicit is called when the SupervisorCall() method is called and the packet has the P_CNC_IMPL opcode set. OnImplicit implements the SupervisorInPin's OnReceive handler from the XML. In addition to the variables listed in Table XVIII, OnImplicit also has access to the variables listed in Table XX.

Table XX: Implicit receive handler local variables				
Variable	Туре	Description		
inPkt	P_Pkt_t*	A pointer to the input packet.		
outPkt	<pre>std::vector<p_addr_pkt_t>&</p_addr_pkt_t></pre>	A reference to a vector of output packets and their destination hardware addresses.		
reply	P_Pkt_t	Packet used to contain a unicast reply.		
bcast	P_Pkt_t	Packet used to contain a broadcast.		
rtsReply	bool	Flag to indicate whether the reply packet should be sent.		
rtsBcast	bool	Flag to indicate whether the broadcast packet should be sent.		
message	const pkt_ <messagename>_pyld_t*</messagename>	Pointer to the payload of the input packet that triggered the handler. Exact type is application dependant.		
reply	pkt_ <messagename>_pyld_t*</messagename>	Pointer to the payload of the reply packet. Exact type is application dependant.		
broadcast	pkt_ <messagename>_pyld_t*</messagename>	Pointer to the payload of the broadcast packet. Exact type is application dependant.		

The payload of the packet that triggered the handler is available through the message pointer (and the MSG() and PKT() macros). This is cast to the format specified for the Supervisor's implicit input pin in the XML. The source address of the packet can be determined from DeviceVector[__inPkt->header.pinAddr] if so desired.

3.2.8.1. Replies

A unicast reply may be sent to the device where the inbound packet originated from. The payload of this reply is available through the reply pointer (and the REPLY() macro). This is cast to the format specified for the Supervisor's implicit output pin in the XML. If the Supervisor does not have an implicit output pin, the format specified for the implicit input pin is used. A reply will only be sent if the handler sets __rtsReply to true (or calls RTSREPLY()).

After the user-supplied handler code has executed, the <u>__rtsReply</u> flag is checked. If it is true, a unicast packet with the P_CNC_IMPL opcode set is added to the <u>__outPkt</u> vector. The destination of this packet is determined by using the contents of the pinAddr header as an index into the DeviceVector.

3.2.8.2. Broadcasts

A broadcast may be sent to all devices hosted by the Supervisor. The payload of this reply is available through the broadcast pointer (and the BCAST() macro). This is cast to the format specified for the Supervisor's implicit output pin in the XML. If the Supervisor does not have an implicit output pin, the format specified for the implicit input pin is used. A broadcast will only be sent if the handler sets ____rtsBcast to true (or calls RTSBCAST()).

After the user-supplied handler code has executed, the <u>__rtsBcast</u> flag is checked. If it is true, a packet with the P_CNC_IMPL opcode set is added to the <u>__outPkt</u> vector for each thread assigned to this supervisor, determined by iterating over the ThreadVector.

3.2.9. OnPkt

OnPkt is called when the SupervisorCall() method is called and the packet does not have the P_CNC_IMPL opcode set. Handler code has access to the same variables and packet sending mechanisms as the OnImplicit handler. This is currently a stub and is never populated.

3.2.10. OnRTCL

OnRTCL should be called in response to RTCL kicking the Supervisor. Currently unimplemented.

3.2.11. OnStop

OnStop is called to shut down the Supervisor and execute any application-specific shutdown code.

OnStop is used to free __SupervisorProperties and __SupervisorState so it must always be called when terminating execution, even if no application-specific shutdown behaviour is defined. Calling OnStop multiple times has no effect as the first execution sets __SupervisorInit = false and all subsequent calls will return -1.

N.B. __SupervisorProperties and __SupervisorState are not freed until after the user-supplied code has been executed - the user-supplied code MUST NOT include a return statement.

3.3. Supervisor Data Structure

The Supervisor's data structure consists of a bool to track initialisation state, a pointer to the Supervisor's state, a pointer to the Supervisor's properties, two vectors containing addresses and (temporarily) a std::map of device names and addresses.

The DeviceVector contains a SupervisorDeviceInstance_t for every device that the Supervisor is responsible for. A SupervisorDeviceInstance_t encapsulates the hardware and software addresses of a device. Temporarily (until the Nameserver is implemented) SupervisorDeviceInstance_t also includes the name of the device instance. The position (index) of a device in this vector corresponds to the index that a device includes in the pinAddr header when it sends to the Supervisor's implicit receive pin.

The ThreadVector contains the hardware address of every thread that hosts devices for the application. This may, but does not have to, contain the hardware address of every thread within the box. The ThreadVector exists so that the Supervisor can send packets to the implicit receive handler of every device that it is responsible for.

4. Compilation The binaries for each of the cores i using make and the Makefile inclu Currently, the build process will on for Linux) that meet the pre-requisi object are compiled under the C++1 are not supported under C++11 or (manually – the Composer handles th The binaries for each of the cores involved in an application and the supervisor(s) can be compiled using make and the Makefile included with the Softswitch (at Source/Softswitch/Makefile). Currently, the build process will only work on Linux-based systems (including Windows Subsystem for Linux) that meet the pre-requisites listed in Section 4.2. The Softswitches and Supervisor shared object are compiled under the C++14 standard as the user-supplied C fragments may use features that are not supported under C++11 or C++98. In Orchestrator land, the user does not need to invoke this manually - the Composer handles the compilation.

4.1. **Source Files**

This section details the source and header files required for the Softswitch binaries and Supervisor shared object.

4.1.1. Softswitch

Each Softswitch binary (softswitch <CORE ADDR>.elf, and the derived instruction-space [softswitch_code_<CORE_ADDR>.v] and data-space [softswitch_data_<CORE_ADDR>.v] binaries) requires the source and header files listed in Table XXI. Each core will have up to 16 different vars_<CORE_ADDR>_<THREAD_ADDR>.cpp source files, one for each utilised thread.

	Table XXI: Core source files.	Filenames in	n italics are	application and	placement-specific.
--	-------------------------------	--------------	---------------	-----------------	---------------------

Source	Header
<pre>softswitch_main.cpp</pre>	
<pre>softswitch_common.cpp</pre>	<pre>softswitch_common.h</pre>
softswitch.cpp	softswitch.h
entry.S	
	poets_hardware.h
handlers_ <core_addr>.cpp</core_addr>	handlers_ <core_addr>.h</core_addr>
vars_ <core_addr>.cpp</core_addr>	vars_ <core_addr>.h</core_addr>
<pre>vars_<core_addr>_<thread_addr>.cpp</thread_addr></core_addr></pre>	
	GlobalProperties.h
	MessageFormats.h

4.1.1.1. Static sources softswitch main.cpp/.h: Contains the main entry point for the Softswitch. softswitch common.cpp/.h: Contains all of the common Softswitch routines. softswitch.cpp/.h: Contains the trivial log handler. entry.S: ASM routine to jump to main. poets_hardware.h: Definitions of convenience. 4.1.1.2. **Generated Sources** handlers <CORE ADDR>.cpp/.h: Contains the assembled user-supplied device handlers for the specified core. All devices on a core share handlers. Contains the per-core variable definitions. vars <CORE ADDR>.cpp: vars_<CORE_ADDR>.h: Contains declarations for the per-core properties and state and the per-thread variables. vars <CORE ADDR> <THREAD ADDR>.cpp: Contains the per-thread variable definitions. GlobalProperties.h: Contains the Global Properties declaration. MessageFormats.h: Contains struct declarations for all of the message (packet)

formats.

4.1.2. Supervisor

The Supervisor shared object requires the source and header files listed in Table XXII. *GlobalProperties.h* and *MessageFormats.h* are the same as used by the Softswitch.

Source	Header	Other
Supervisor.cpp	Supervisor.h	
	SupervisorApi.h	
	SupervisorApiEntrypoints.h	
<pre>supervisor_generated.cpp</pre>	supervisor_generated.h	supervisor.bin
	GlobalProperties.h	
	MessageFormats.h	

Table XXII: Supervisor source files. Filenames in italics are application and placement-specific.

4.1.2.1. Static Sources

Contains the shared object entry points that the Mothership uses to interact with the Supervisor.
Contains the declaration of the Supervisor class.
Contains the declaration of the SupervisorApi class.
Contains the entry point methods that an application may use to access the Supervisor API.
Contains definitions for the members of the Supervisor class. The definitions are assembled from parameters and handlers sourced from the XML.
Contains the binary blob that holds the generated contents of the
DeviceVector.
Contains the Global Properties declaration.
Contains struct declarations for all of the message (packet) formats.

4.2. Prerequisites

In addition to the source files detailed in Section 4.1, several additional prerequisites are required to compile the Softswitch binaries and Supervisor shared object(s) with the provided Makefile:

Softswitch:

poets_pkt.h	(Source/Common/)
OSFixes.hpp	(Generics)
SoftwareAddressDefs.h	(Source/Common/)
Tinsel 0.8	
RISC-V GNU toolchain con	figured for the rv32imf target architecture ^{11 12} .

Supervisor:

macros.h poets_pkt.h OSFixes.hpp Tinsel 0.8 mpich¹¹ (Generics) (Source/Common/) (Generics)

¹¹ Included in the Orchestrator dependencies tarball.

¹² The Makefile requires the toolchain to have the "riscv32-unknown-elf" prefix. Compilation may be possible with the 64-bit version of the toolchain.



MPICH is used as the C++ compiler for the Supervisor shared object as it will be present on any system running the Orchestrator. The Supervisor itself does not depend on MPI and may be compiled with an alternative C++ compiler.

4.3. Paths and Environment Variables

The Makefile uses the environment variables listed in Table XXIII to set paths that are involved in the compilation of the Softswitch and Supervisor binaries.

Environment			
Variable	Default Path	Overloadable?	Description
TINSEL_ROOT	//Tinsel	no	Location of the local Tinsel install or a
			symlink to it.
SOFTSW_ROOT	//Softswitch	no	Location of the Softswitch common
			source or a symlink to it.
ORCH_ROOT	//Orchestrator	no	Location of the Orchestrator or a symlink
			to it.
RISCV_PATH	/usr/local/riscv	yes	Location of the RISC-V GNU Toolchain
			or a symlink to it.
MPICH_PATH	/usr	yes	Location of the local MPICH install or a
			symlink to it.
GENDIR	/Generated	yes	Location of the generated Softswitch and
			Supervisor source.
BINDIR	/bin	yes	Location where output binaries are
			placed.

Table XXIII: Makefile environment variables and default paths.

4.4. Configuration options

The build can be controlled by several command line arguments as detailed in Table XXIV. These are passed as arguments to make, e.g. to enable the buffering Softswitch and pass custom optimisation flags you would execute:

make SOFTSWITCH_BUFFERING=1 CM_FLAGS="-03 -fno-inline"

 Table XXIV: Makefile command line arguments to control Softswitch compilation.

Command line argument	Description
SOFTSWITCH_BUFFERING=1	Compiles the Softswitch with the
SOFISWITCH_BOFFERING=1	BUFFERING_SOFTSWITCH definition set.
	Compiles the Softswitch with the
SOFTSWITCH_DISABLE_INSTRUMENTATION=1	DISABLE_SOFTSWITCH_INSTRUMENTATION
	definition set.
SOFTSWITCH TRIVIAL LOG HANDLER=1	Compiles the Softswitch with the
SOFTSWITCH_TRIVIAL_LOG_HANDLER-I	TRIVIAL_LOG_HANDLER definition set.
	Compiles the Softswitch with the
SOFTSWITCH_PRIORITISE_INSTRUMENTATION=1	SOFTSWITCH_PRIORITISE_INSTRUMENTATION
	definition set.
SOFTSWITCH_LOGLEVEL= <level></level>	Sets the logging level of the Softswitch to
SOFTSWITCH_EOGLEVEL= <eevel></eevel>	LEVEL by setting the P_LOG_LEVEL definition.
	Compiles the Softswitch and Supervisor with
CM CFLAGS=" <flags>"</flags>	the additional compilation FLAGS. These are
CM_CFLAUS= (FLAUS)	place after (and thus override) the default flags
	detailed in Section 4.5.

4.5. Default flags

Excluding library includes, the default flags passed to the RISCV compiler to build the Softswitch objects is:

Excluding library includes, the default flags passed to the RISCV linker to create the Softswitch binaries is:

-melf32lriscv -G 0 -lgcc -lc

Excluding library includes, the default flags passed to mpicxx to compile the Supervisor shared object are:

-std=c++14 -fPIC -pipe -Wall -shared -O3 -Wl,-soname,libSupervisor.so

4.6. Linker Scripts

When compiling under GCC, each core requires a linker script to map the correct areas of the shared memory to the regions created in the binaries. A shell script for generating per-core linker scripts for the Tinsel cores is included with the Softswitch (Source/Softswitch/genld.sh). genld.sh is called automatically for each core as part of the make. genld.sh is called with the core number as the first argument and the output may be piped to the destination linker file. i.e. as: ./genld.sh 1 > link_1.ld.

Alternative backends that make use of an unmodified Softswitch must provide a linker script that creates a section for the ThreadContext and variable that references the start of the section. An example that augments the default GCC linker script with a section for the Thread 0 ThreadContext is shown in Insert 1. This can be used during a link with GCC by adding -Wl,-T<FILENAME>.ld to the arguments of the link command.

Insert 1: Example Linker script to add a section for the Thread 0 ThreadContext.

```
SECTIONS
{
    .thr0_base_outer : {
        thr0_base_start = .;
        *(.thr0_base)
        thr0_base_end = .;
    }
}
```

INSERT AFTER .rodata

5. ComposerThe Composer is responsible
application. It is also responsible
directory for source files an
OrchBase::pComposer. The
OrchBase::pPlacer: anyti
OrchBase::pComposer is also The Composer is responsible for assembling the Softswitch and Supervisor source files for an application. It is also responsible for initiating application compilation and for managing the output directory for source files and compiled binaries. OrchBase holds a Composer member at OrchBase::pComposer. The lifetime of OrchBase::pComposer is tied to the lifetime of OrchBase::pPlacer: anytime OrchBase replaces its OrchBase::pPlacer member, OrchBase::pComposer is also replaced.

This chapter provides details on the internal workings of the Composer and how it interacts with the rest of the Orchestrator and the operator.

5.1. Commands

Operator interaction with the Composer is facilitated through the commands detailed in Table XXV.

Command	Clause	Parameter(s)	Description
	/generate		Generates source code ¹³ .
	/compile		Compiles the binaries and Supervisor shared $object(s)^{13}$.
	/app		Equivalent to a /generate followed by a /compile.
	/bypass		Bypasses the generation and compilation steps and allows previously compiled binaries to be reused ¹³ .
	/clean	= APPNAME	Cleans the compiled binaries ¹³ . Effectively a "make clean".
	/degenerate		Cleans up the generated source code ¹³ . Removes all traces of the application from Composer.
compose	/decompose		Equivalent to a /clean followed by a /degenerate.
	/buff	-	Sets the Buffering Softswitch flag ¹³ . ¹⁴
	/nobuff		Clears the Buffering Softswitch flag ¹³ . ¹⁴
	/inst		Sets the Softswitch Instrumentation flag ¹³ . ¹⁴
	/noinst		Clears the Softswitch Instrumentation flag ¹³ . ¹⁴
	/args	= APPNAME, ARGS	Pass additional arguments to the compilers. See Sections 4.4 & 5.5.1.7 for more information.
	/logh	= APPNAME, LOGHANDLER	Sets the Softswitch Log Handler for the ¹³ . See
			Table XXVI for valid log handlers. ¹⁴
	/logl	= APPNAME, LEVEL	Sets the Softswitch log level ¹³ . ¹⁴
	/rtsb	= APPNAME, RTSBUFFSIZE	Sets the maximum Softswitch RTS/packet buffer size ¹³ . ¹⁵
	/reset	-	Deletes existing Composer & creates a new one.
	/dump	-	Dumps diagnostic data to the microlog.

Table XXV: Composer commands for Operator interact	tion.
--	-------

¹³ for the specified application(s).

¹⁴ Calls clean if the application has already been compiled.

¹⁵ Calls clean if the application has already been compiled and degenerates the source.

Table XXVI: Valid parameters for the logh command		
Log Handler	Description	
none	No log handler is present. Useful for reducing binary size.	
trivial	Enables the Softswitch's trivial log handler.	

For these commands, APPNAME can have three forms:

- "*" (as in, just an asterisk), which performs the operation on all application graph instances in the Orchestrator.
- APP (as in, the name associated with an Apps_t instance), which performs the operation on all application graph instances associated with that application object.
- APP::GRAPH, which performs the operation on exactly one application graph instance.

These commands are implemented in CmComp.cpp.

5.2. Default Values

Unless changed by an Operator command, the Composer uses the default values shown in Table XXVII when generating and compiling the Softswitch and Supervisor.

Table AAVII. Delaut composer values		
Softswitch build variable	Default value	Equivalent command
Log Handler	trivial	/logh = *,"trivial"
Log Level	2	/logl = *,"2"
RTSBuf max size	4096	/rtsb = *,"4096"
Mode	Non-buffering	/nobuff = *
Instrumentation	Enabled	/inst = *

5.3. Data Structure

The Composer's data structure is anchored around a private map of GraphI_t pointers to ComposerGraphI_t struct pointers:

std::map<GraphI_t*, ComposerGraphI_t*> Composer::graphIMap

Each ComposerGraphI_t tracks the code generation and compilation status of a single Graph Instance. A ComposerGraphI_t contains configuration information that affects the code generation and compilation along with cached data (such as common strings used by a large number of devices) that is used to improve code generation efficiency. The members of a ComposerGraphI_t are described in Table XXVIII. The Composer operates directly on the members of each instance of the ComposerGraphI_t struct: aside from a method to clear the devTStrsMap; a Dump() method and constructors/deconstructor, a ComposerGraphI_t does not offer any methods to interact with it.

The Composer's generate(), compose() and setX/addX methods create a new ComposerGraphI_t on the heap and add it to the add an entry for it to graphIMap if the GraphI_t being operated on has not been seen before. A ComposerGraphI_t is deleted when a decompose() (or a degenerate() with the second argument set to true) is called for the application. The Composer's deconstructor deletes any remaining ComposerGraphI_ts.

The setX/addX methods change options regarding the compilation of the binaries and/or generation of the source code. These methods clean() and degenerate() (without removing the application from the Composer's data structure) the application as appropriate. To avoid pointless compute, any required setX/addX methods should be called before the application is generated.

The Composer does not store the complete generated source or the compiled binaries within its data structure. These are stored in the specified output directory for the application. Any changes to code generation parameters require that all of the code is regenerated from scratch.

Table XXVIII: ComposerGraphI_t member list	Table	XXVIII:	ComposerGraphI	t member list
--	-------	----------------	----------------	---------------

Member	Description
GraphI_t* graphI	A pointer to the graph instance of interest.
<pre>std::set<p_core*>* cores</p_core*></pre>	A pointer to the set of cores used by the application. This is sourced from the Placer.
devTStrsMap_t devTStrsMap	A map of device type pointers to a collection of strings. This map is populated during Generation and is used to cache strings that are common across multiple generated source files. As a typical application will generally have a small number of device types, this map will be relatively small.
<pre>std::vector<devi_t*> supevisorDevIVect</devi_t*></pre>	A vector of device instance pointers for all devices serviced by the Supervisor. This is used to generate to generate the Supervisor's DeviceVector.
devISuperIdxMap_t devISuperIdxMap	A map of device instance pointers to a uint32_ representing the index of the device in the supevisorDevIVect. This is used to generate the pinAddr header for implicit output pins.
std::string outputDir	The full output directory where the generated source code and binaries will be placed. This is concatenation of the Graph Instance's compound name and the Composer's output directory at the time the Graph Instance was first seen.
<pre>std::string provenanceCache</pre>	A cache of the information that is written at the start of every generated source file.
<pre>std::string compilationFlags</pre>	Additional (operator-supplied) flags that are passed to the Makefile verbatim.
bool generated	Flag that indicates the generated source files for the application have been compiled.
bool compiled	Flag that indicates the source files have been generated for the application.
bool bufferingSoftswitch	Flag to indicate whether the Softswitch for the application should be compiled in buffering or non-buffering mode.
unsigned long rtsBuffSizeMax	User-supplied override for the maximum size of the RTS list/Packet buffer.
bool softswitchInstrumentation	Flag to indicate whether the Softswitches for the application should be compiled with instrumentation enabled or not.
ssLogHandler_t softswitchLogHandler	Indicates the log handler that the application's Softswitch should use.
unsigned long softswitchLogLevel	Indicates the maximum level of message that th application's Softswitch will ignore.
<pre>ssLoopMode_t softswitchLoopMode</pre>	Indicates the loop mode that the application's Softswitch will operate in. Currently not settable by operator command.



5.4. **Output Directory**

The Composer is responsible for managing the directories where generated source code and compiled binaries for applications are placed. The Composer must be provided with an output directory that contains the symlinks/copies listed in Insert 2.

The output directory path must be provided by the Orchestrator after Composer has been initialised and may be changed at any time. the output directory does not change the storage location for application that have already been seen by the Composer, the only way to change this is to degenerate or decompose the application and then re-compose it.

Insert 2: Output directory structure

- ---- Makefile -> \$(Orchestrator)/Source/Softswitch/Makefile
 - Orchestrator
- ---- Generics -> \$(Orchestrator)/Generics
- Source
 - Common -> \$(Orchestrator)/Source/Common
- ---- Softswitch -> \$(Orchestrator)/Source/Softswitch
- Supervisor.cpp -> \$(Orchestrator)/Source/Supervisor/Supervisor.cpp
- ---- Supervisor.h -> \$(Orchestrator)/Source/Supervisor/Supervisor.h
- SupervisorApi.h -> \$(Orchestrator)/Source/Supervisor/SupervisorApi.h
- SupervisorApiEntrypoints.h -> \$(Orchestrator)/Source/Supervisor/SupervisorApiEntrypoints.h
- Tinsel -> \$(TINSEL_ROOT)

5.5. Composer Internals

The Composer is realised as a single class (Figure 8) in Source/OrchBase/Composer.cpp/.h. The class provides 19 public methods, two constructors and a destructor to interact with the rest of the Orchestrator. The public methods are listed and described in Table XXIX.

The command set detailed in Table XXV, with the exception of the reset command, is mapped directly onto a subset of the public methods: with the exception of setting the buffering and instrumentation modes, there is a 1-1 mapping of command to public method.

Private methods prefixed with "write" write boiler plate code and code fragments to the generated source files. Private methods prefixed with "form" generate strings that are cached within ComposerGraphI_t for use by multiple write methods.

The current implementation of the Composer uses string/file streams with static strings defined in the Composer source code to generate the code for the Softswitches and Supervisors. While not extensible in itself, the Composer is implemented as a set of well segmented methods so that transition to alternative methods (e.g. some form of templating) will be relatively simple.

- placer : Placer . outputPath:undef

- OutputtPatri : under - graphi Map : undef + Composer(: Placer*) «constructor» + Composer() «constructor» + ~Composer() «destructor»

+ ~Composer() «destructor» + compose() (Graphi_t*) int + generate(:Graphi_t*): int + compile(:Graphi_t*): int + bypass(:Graphi_t*): int + degenerate(:Graphi_t*, int + clean(:Graphi_t*): int + setOutputPath(:undef) : bool) : int + setOutputPath(: undef) + setPlacer(: Placer') + setBufMode(: Graphl_t', : bool): int + setBufMode(: Graphl_t', : bool): int + enableInstr(: Graphl_t', : bool): int + setLogLevel(: Graphl_t', : undef): int + setLogLevel(: Graphl_t', : undef): int + setLogLevel(: Graphl_t', : undef): int + addFlags(: Graphl_t', : std::string&): int + isGenerated(: Graphl_t'): bool + isComple(: Graphl_t'): bool + Show(: FILE*) + Dump(: undef, : FILE*) - checkBinaries(: ComposerGraphl_t'): int * Scenarized(: Graph T): bool * ScrompletC, Graph T): bool * Demonstrates(: ComposerGraph T): int * checkinarizes(: ComposerGraph T): int * checkinarizes(: ComposerGraph T): int * mitFeleTwomance(: std: stings): ComposerGraph T): ist: ofstreams) * mitFeleTwomance(: composerGraph T): ist: ofstreams) * mitFeleTwomance(: composerGraph T): ist: ofstreams, : std: ofstreams, : std: ofstreams, : std: ofstreams, : ist: ofstre ComposerGraphI_t - graphl : Graphl_t* cores :sd:set<P_core * >* devTStrsMap : devTStrsMap_t -supevisorDevIVect : std::vector< DevI_t * > devl Superl dxMap : devl Superl dxMap_t outputDir : undef provenanceCache : undef compilationFlags : undef - generated : bool compiled : bool bufferingSoftswitch : bool - rtsBuffSizeMax : unsigned long - softswitchInstrumentation : boo softswitchLogHandler:ssLogHandler t - SoftswitchLogHandler: ssLogHandler_t - softswitchLoopMode : ssLoopMode_t - softswitchLoopMode : ssLoopMode_t - ComposerGraphI_t() «constructor» - ComposerGraphI_t() «destructor» - ComposerGraphI_t() «destructor» - clearDevTStrsMap() - Dump(: unsigned, : FILE*)

devTypStrings_t
-devT:DevT_t*
- graphi : Graphi_t*
- handlerP reamble : undef
- handlerP reambleS : undef
- handlerP reambleCS : undef
- handlersH : undef
- handlersC : undef
- varsHCommon : undef

Figure 8: Composer class diagram.

Compose

Table XXIX: Summary of Composer public methods.
--

Method	Description
<pre>int compose(GraphI_t*)</pre>	Composes the specified graph instance. Equivalent to a call to generate() followed by a call to compile().
<pre>int generate(GraphI_t*)</pre>	Generates the Softswitch and Supervisor source code for the specified graph instance if the graph instance has not already been generated.
<pre>int compile(GraphI_t*)</pre>	Compiles the Softswitch binaries and the Supervisor shared object for the specified graph instance if the graph instance has not already been generated. Will not execute unless the graph instance has been generated.
<pre>Int bypass(GraphI_t*)</pre>	Skips code generation and compilation for the specified graph instance, allowing previously compiled binaries to be reused. Checks that all required binaries exist.
<pre>int decompose(GraphI_t*)</pre>	The opposite to a compose() for the specified graph instance. Equivalent to a call to clean() followed by a call to degenerate(, true).
<pre>int degenerate(GraphI_t*, bool)</pre>	Removes any generated files and clears internal caches. If the second parameter is true, degenerate() removes all traces of the specified graph instance from the Composer's data structure. Will not execute if the graph instance has been compiled.
<pre>int clean(GraphI_t*)</pre>	Cleans any compiled binaries and compilation by-products for the specified graph instance by calling a make clean in the output directory.
<pre>void setOutputPath(std::string)</pre>	Sets the common output path that will be used for all generation and compilation artefacts.
<pre>void setPlacer(Placer*)</pre>	Sets the underlying placer used for sourcing placement information. This invalidates all graph instances seen by the Composer so results in the graphIMap being cleared.
<pre>int setBuffMode(GraphI_t*, bool)</pre>	Sets the buffering mode of the Softswitch for the specified graph instance. Calls clean() if it has already been compiled.
<pre>int setRTSSize(GraphI_t*, unsigned long)</pre>	Sets the maximum size of the Softswitch's RTS Buffer for the specified graph instance. Calls clean() if it has already been compiled and degenerate(,false) if it has already been generated.
<pre>int enableInstr(GraphI_t*, bool)</pre>	Sets the Softswitch instrumentation state for the specified graph instance. Calls clean() if compiled.
<pre>int setLogHandler(GraphI_t*, ssLogHandler_t)</pre>	Sets the Softswitch Log Handler for the specified graph instance. Calls clean() if compiled.
<pre>int setLogLevel(GraphI_t*, unsigned long)</pre>	Sets the Softswitch log level for the specified graph instance Calls clean() if compiled.
<pre>int setLoopMode(GraphI_t*, ssLoopMode_t)</pre>	Sets the Softswitch loop mode for the specified graph instance. Calls clean() if compiled.
<pre>int addFlags(GraphI_t*, std::string)</pre>	Add additional compilation flags to the Softswitch build. Calls clean() if compiled.
<pre>bool isGenerated(GraphI_t*) bool isCompiled(GraphI_t*)</pre>	Returns the generation state for the specified graph instance Returns the compilation state for the specified graph instance.
<pre>void Show(FILE * = stdout)</pre>	Outputs a summary of the Composer's state to the specified FILE.
<pre>void Dump(unsigned = 0, FILE * = stdout)</pre>	Outputs a detailed account of the Composer's state to the specified FILE.



5.5.1. Build Control

The methods that influence code generation (setRTSSize()) and compilation (setBuffMode(), enableInstr(), setLogHandler(), setLogLevel(), setLoopMode() and addFlags()) may be called at any time but will either clean() and/or degenerate() as required. Where possible these methods should be called before an application is generated or compiled. These methods may be called before the Compose has seen the application, in which case they will add the application to the Composer's graphIMap.

5.5.1.1. setRTSSize

This method sets the maximum size of the Softswitch's RTS buffer in normal mode, or the size of the packet buffer in buffering mode, by setting the value of rtsBuffSizeMax in the application's ComposerGraphI_t. The method's second parameter is the size of the buffer in number of entries, not bytes.

5.5.1.2. setBuffMode

This method sets the bufferingSoftswitch flag in the application's ComposerGraphI_t to indicate whether the Softswitch should be built in buffering mode or non-buffering mode. Passing true as the second parameter sets the flag and results in the Softswitch being compiled in buffering mode.

5.5.1.3. enableInstr

This method sets the softswitchInstrumentation flag in the application's ComposerGraphI_t to indicate whether the Softswitch should be built with instrumentation enabled. Passing true as the second parameter sets the flag and results in the Softswitch being compiled in with instrumentation enabled.

5.5.1.4. setLogHandler

This method sets the value of softswitchLogHandler in the application's ComposerGraphI_t to indicate which implemented log handler should be used. The second argument is an enum with the possible values shown in Insert 3.

Insert 3: Valid values for the Log Handler enum.

```
typedef enum softswitchLogHandler_t
{
    disabled = 0,
    trivial
} ssLogHandler_t;
```

5.5.1.5. setLogLevel

This method sets the minimum level at which a message will be send by handler_log() by setting the value of softswitchLogLevel in the application's ComposerGraphI_t.

5.5.1.6. setLoopMode

This method sets the value of softswitchLoopMode in the application's ComposerGraphI_t to indicate which implemented loop mode should be used. The second argument is an enum with the possible values shown in Insert 4.

Insert 4: Valid values for the Softswitch Loop Mode enum.

```
typedef enum softswitchLoopMode_t
{
    standard = 0,
    priInstr
} ssLoopMode_t;
```

5.5.1.7. addFlags

This method appends the provided string to the compilationFlags field in the application's ComposerGraphI_t. This method may be called multiple times to add additional flags. During a compilation, the contents of compilationFlags are passed in with the CM_FLAGS variable with no modification.

The Composer does not introspect the provided flags: this means that they are not validated at all. It is also not possible to remove a flag once it has been set, short of decmonposing/degenerating the application with the del flag set.

5.5.2. Code Generation

For current single-supervisor behaviour, the high-level operation of the Composer during a Generate operation is:

- Prepare application output directory and subdirectories
- Interrogate Placer for a set of Cores that are involved in the application.
- Iterate through Device Types to form a cache of common strings for each type.
- Generate the file provenance information
- Generate the global graph properties header (GlobalProperties.h)
- Generate the message formats header (MessageFormats.h)
- Generate the binary blob, source and header for the Supervisor (supervisor.bin, supervisor_generated.{cpp|h})
- Iterate over the set of cores and generate the per-core source and headers for each core (vars_<CORE_ADDR>.{cpp|h}, handlers_<CORE_ADDR>.{cpp|h})
 - Iterate over each thread contained by the core and generate the per-thread source (vars_<CORE_ADDR>_<THREAD_ADDR>.cpp) and appends to the per-core variables header (vars_<CORE_ADDR>.h)

5.5.2.1. Application output directory preparation

The composer stores all generation, build and compilation artefacts for an application in an application-specific sub directory under the currently configured output directory. The name of the application output directory is derived from the Graph Instance's compound name (<APP_NAME>::<GRAPH_NAME>) with the double-colon being replaced with a "__". The application output directory is transient (it is purged any time a generate is called) and no additional files should be placed under it.

The composer prepares the output directory for the application by first removing the directory if it already exists. The Composer then creates the subdirectory structure shown in Insert 5 and described in Table XIX.

Finally, the static sources for the Supervisor are copied to the Generated subdirectory and a copy of the Softswitch's Makefile is placed in the Build subdirectory.

Insert 5: Application output directory structure.

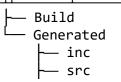


Table XXX: Application output directory layout

Directory	Description	
Build	Build is initiated from here. Object files are placed here as part	
	of the compilation process. A copy of the Makefile is place	
	here.	
Generated	Contains copies of Supervisor source. Generated Supervisor	
	source code, Supervisor binary blob, GlobalProperties.h	
	and MessageFormats.h are placed here.	
Generated/inc	Softswitch-specific headers (handlers_%,h and vars_%.h)	
	are placed here.	
Generated/src	Softswitch-specific source files (handlers_%.cpp,	
	vars_%.cpp and vars_%_%.cpp) are placed here.	

5.5.2.2. Device type strings formation

All devices of the same type share a large number of common strings throughout their generated source code. These strings include common preamble used at the start of every handler and the contents of the handler source and header files. To improve generation speed, each instance of a ComposerGraphI_t stores a cache of common strings (in the form of a map with the signature std::map<DevT_t*, devTypStrings_t*> devTStrsMap) for each device type involved in the application.

5.5.2.3. File provenance information

The Composer places a multi-line comment at the top of each generated source file that contains provenance information that provides details when the file was generated, the origin XML used to generate the source and Orchestrator/Composer settings at the time the file was generated. The provenance information is generated once and cached within the ComposerGraphI_t.

5.5.2.4. Global Properties header

The Global Properties header (GlobalProperties.h) includes the definition for the global_props_t struct and the declaration of the const-protected GraphProperties variable. This header is used by the Supervisor and all Softswitches. The file is created even if the application does not have any global properties.

5.5.2.5. Message Formats header

The Message Formats header (MessageFormats.h) contains structure definitions for each packet format used within the application. Packet formats structs are given generated names pkt_<PACKETID>_pyld_t where PACKETID is the contents of the "id" attribute from the XML. The file is created even if the application does not have any defined packet formats.

5.5.2.6. Supervisor Generation

When generating the Supervisor, the Composer walks every node in the Graph Instance's application digraph and populates the Supervisor's DeviceVector with device addresses. To significantly reduce the compilation time of the Supervisor for larger problems compared to writing a very large braced initialiser or initialisation method, the DeviceVector generated by the Composer are written to a binary file. This file is subsequently turned into a linkable object using ld's --relocatable

option to partially link the file. This produces an object that contains symbols for pointers to the start and end of the binary blob, which can then be used to initialise the const-protected DeviceVector.

The digraph walk is also used to populate the ComposerGraphI_t's supevisorDevIVect vector and devISuperIdxMap map. The Composer also walks the set of cores involved in the application to populate the Supervisor's ThreadVector. Finally, the Composer writes the Macros of Convenience and remainder of the Supervisor source code to supervisor_generated.cpp and supervisor_generated.h.

5.5.2.7. Softswitch Generation

To generate the Softswitch, the Composer starts by iterating over the set of cores involved in the application. For each core, the Composer first determines the device type hosted on the core by making use of the fact that a core only hosts a single device type and that if a core appears in the set of cores, at least one thread on the core (thread 0) hosts at least one device. The Composer then creates and populates the source and header files for the per-core handlers and variables (handlers_<CORE>.{cpp|h}, vars_<CORE>.{cpp|h}). The Composer then iterates over each thread hosted by the core.

For each thread, the Composer first creates the per-thread source file (vars_<CORE>_<THREAD>.cpp) and writes the initialisers for the thread-level constructs (ThreadContext, the Device Type array and the input/output pin types) before iterating over each device instance hosted on the thread.

As part of the ThreadContext generation, the Composer determines the size of the RTS/packet buffer. In buffering mode, this is simply the value of rtsBuffSizeMax stored in the application's ComposerGraphI_t. In non-buffering mode, and assuming that the device type has an implicit Supervisor send pin, the size is set to:

1 + <number of connected pin types> + <number of devices on thread>

as long as this is less than the value of rtsBuffSizeMax stored in the application's ComposerGraphI_t and greater than MIN_RTSBUFFSIZE (default 10). Where the device type does not have an implicit Supervisor pin, the <number of devices on thread> term is omitted.

For each device instance, the Composer forms and writes initialisers for the device instance, device state and device properties arrays. As part of this process, the Composer finds all of the edges that involve the device and writes the declarations for the input pin and output pin arrays by iterating over the edges. If the device type has an implicit Supervisor output pin, the Composer adds this pin to the end of the output pin array.

5.5.3. Compilation

The compile command is only effective for applications that have already been generated. If compile is called for an application that has not been generated, the Composer returns with a non-zero method and writes to the microlog. Calling compile on an application that has already been compiled has no effect beyond a microlog message.

During compilation, intermediate build objects are placed in the Build subdirectory and compiled binaries are placed in bin subdirectory, which is created as part of the compilation process. The Composer then forms the command used to invoke the Softswitch's Makefile by interrogating the contents of the application's ComposerGraphI_t. The format of the make invocation is shown in Insert 6. The output of the command, including anything written to stderr, is written to Build/make_errs.txt.

Insert 6: Layout of the make command executed by the Composer. Optional parameters that are only passed if the relevant value is set in the application's ComposerGraphI_t are enclosed in square braces.

make -j\$(nproc --ignore=4) all [SOFTSWITCH_BUFFERING=1]
 [SOFTSWITCH_DISABLE_INSTRUMENTATION=1] [SOFTSWITCH_PRIORITISE_INSTRUMENTATION=1]
 SOFTSWITCH_LOGLEVEL=(softswitchLogLevel) [CM_CFLAGS="(compilationFlags)"] >
 make errs.txt 2>&1

Once the command has been formed, the Composer invokes make from the application's Build directory. A parallel make is invoked to speed up the compilation – it will use all virtual cores save for four to allow other processes to continue.

If the compilation fails, the contents of Build/make_errs.txt are copied to the Microlog and the composer returns a non-zero value.

If the compilation was successful, the Composer walks the set of cores involved in the application and ensures that the binaries for each core were generated successfully. The Composer also stores the path to the generated instruction and data binaries for each core within the relevant pCore. The Composer also checks that the Supervisor's shared object has been generated and stores the path to it in the Graph Instance's pSupI. If any of the binaries have not been generated, the Composer writes to the microlog and returns with a non-zero value.

5.5.4. Clean

clean()undoes a compilation by invoking make clean in the application's Build directory. The Composer then removed the bin directory before walking all of the cores involved in the application and removing the paths for the previously generated binaries. Finally, the path stored in the Graph Instance's pSupI is cleared.

5.5.5. Degeneration

degenerate() undoes the generation step for applications that have been generated but not compiled. If degenerate is called for an application that has been compiled, the Composer writes to the microlog and returns with a non-zero value. Calling degenerate on an application that not been generated has no effect beyond a microlog message.

To degenerate an application, the Composer deleted the application's output directory and all of its contents. The Composer then clears the generated flag; the Supervisor device vector and map; the provenance string cache; and the Device Type strings cache in the application's ComposerGraphI_t. If the degenerate method has been called with the del(ete) flag set to true (i.e. when called by the degenerate or decompose commands), the Composer deletes the application's ComposerGraphI_t.

5.5.6. Status Interrogation

The Orchestrator may query the build and generation state of an application with the isCompiled() and isGenerated() methods. Both methods take a pointer to a GraphI_t as their only parameter and both methods return a bool.

5.6. Error Handling

Methods within the Composer that may fail return an integer that is non-zero on failure. Any failure is fatal and errors are written to the microlog for further inspection. Partially generated source is not tidied up: it will be removed when generate is next called.

Errors encountered during compilation are written to Build/make_errs.txt and then copied into the microlog. Errors during a clean operation are written to Build/clean_errs.txt.

ິ

This section contains a brain dump of future work and improvements that could be made to the Softswitch, Supervisor and Composer.

Datastructure Location

6. Future Work
This section contains a brain dump Softswitch, Supervisor and Composer
6.1. Softswitch
6.1.1. Datastructure Locatio Currently, the Softswitch does not everything in DRAM. The ThreadCc (including the RTS buffer and packet) Currently, the Softswitch does not make use of the available SRAM space (~16K) and stores everything in DRAM. The ThreadContext is stored at the base of the DRAM heap and everything else (including the RTS buffer and packet buffer) is stored on the stack.

> The Softswitch could make better use of the available resources by storing the ThreadContext (~ 100 bytes) at the base of the SRAM heap and the RTS buffer at the base of the DRAM heap, or by using the SRAM heap for the packet buffer (of 292 packets) when in buffering mode.

6.1.2. **Softswitch Shutdown**

The current shutdown procedure relies on the FPGA fabric is rebooted between subsequent runs to clear stale packets, reload the softcores, etc. The shutdown process could be improved to include the following procedure:

- Send packet to Mothership to confirm shutdown has started
- Enter a loop that continuously drains the network while waiting for a final "kill" packet from the Mothership and discarding all other packets.
- Once the kill packet has been received, the Softswitch could then re-enter the bootloader.

6.1.3. Task field

The current version of the Softswitch does not check or use the task field in the header. For a multitask deployment, this is required. Checking the task field can also help mitigate a potential problem of delayed/stale packets from a previous run from interfering with a current run.

One potential method of doing this would be to add a field to the ThreadContext for the task and setting it during the barrier by sending the task in the payload of the INIT packet from the Mothership.

Log Handler Improvements 6.1.4.

The current log handler calls a trivial log handler (that ignores any provided arguments) and does not include the source device address. While the trivial log handler should be retained to provide a lowoverhead method of sending log packets, a more full-featured log handler (selectable at build time) is required for proper application debugging.

6.1.5. **Instrumentation Output**

Instrumentation is currently written to individual files for each thread in the execution directory (~/.orchestrator/instrumentation). This should ultimately end up at the LogServer or a dedicated instrumentation handling process.

6.1.6. **RTSbuf improvements**

The RTS list is currently implemented as a circular buffer. The intention is that it is sized so that every pin on every device could have a pending send simultaneously. As such, the available space in the buffer is not checked when in non-buffering mode.

For larger problems (e.g. >1024 devices or lots of output pins per device), having buffer space for every output pin will be an inefficient use of resources. A more efficient method would be to have a fixed-size buffer that limits the number of pending pins. However, this means that some form of available space checking will need to be carried out before adding output pins to the RTS list.

6.1.7. Additional Execution Order Configuration

The Softswitch currently supports reordering of the receive and instrumentation sending operations within the loop. This could be extended to allow sending to be prioritised over receive (and instrumentation to be prioritised over that).

6.2. Supervisor

The current Supervisor makes limited use of the Supervisor API and does not support multiple-supervisor execution.

6.3. Composer

6.3.1. Multi-supervisor support

For multi-supervisor operation, the generation sequence will (when implemented) become:

- Prepare application output directory and subdirectories
- Interrogate Placer for a set of Boxes that are involved in the application.
- Iterate through Device Types to form a cache of common strings for each type.
- Generate the file provenance information
- Generate the global graph properties header (GlobalProperties.h)
- Generate the message formats header (MessageFormats.h)
- Iterate over the set of boxes to:
 - \circ Generate the source and header for the box's Supervisor (supervisor_generated. {cpp|h})
 - Iterate over the cores contained by the box and generate the per-core source and headers (vars_<CORE_ADDR>.{cpp|h}, handlers_<CORE_ADDR>.{cpp|h})
 - Iterate over each thread contained by the core and generate the per-thread source (vars_<CORE_ADDR>_<THREAD_ADDR>.cpp) and appends to the per-core variables header (vars_<CORE_ADDR>.h)

6.3.2. Templating

The Composer could be made more flexible (for alternative platforms or Softswitch alternatives) by moving to a template-inspired generation process. In other words, move away from having strings for the boilerplate code baked into the Composer and have them stored in a (selectable) set of files.