

ROAD ACCIDENT ANALYSIS

Road Surface

All

Weather_Conditions

All

Total CY Casualties

195.7K -11.9%

Total CY Accidents

144.4K -11.7%

CY Fatal Casualties

2.9K -33.3%

CY Serious Casualties

27K -16.2%

CY Slight Casualties

165.8K -10.6%

Casualties by Vehicle Type



Agricultural

399



Bike

15610



Bus

6573



Car

155804



Others

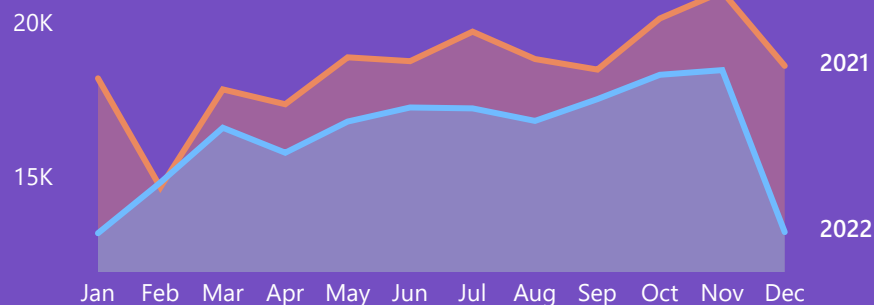
1446



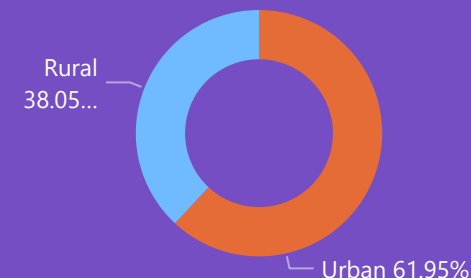
Van

15905

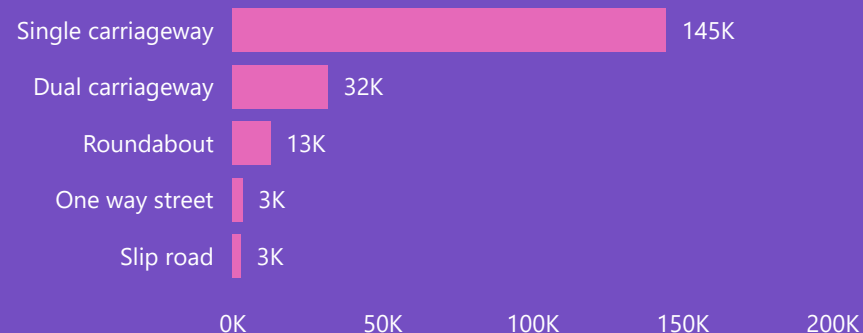
CY Casualties vs PV Casualties Monthly Trend



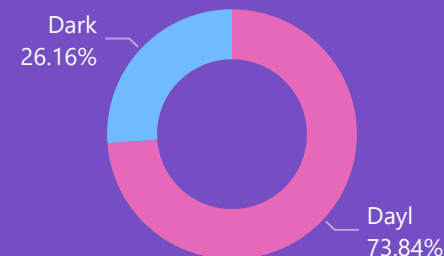
CY Casualties by Urban_or_Rural_Area



Casualties by Road_Type



Casualties by Light_Conditions



Casualty by location

