

# HR Analytics Attrition Dashboard

Employees Count

1470

Attrition Count

237

Attrition %

16.12

Employees Onboard

1233

Average Employees Age

36.92

Departments

All

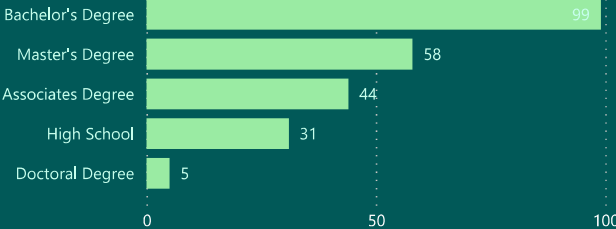
Education Level

All

Job Role

All

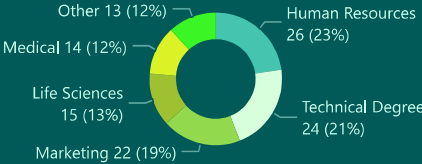
Total Attrition by Education



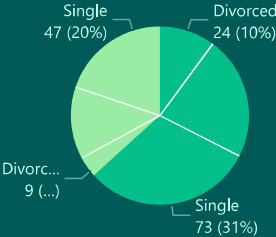
Attrition Rate by Department



Attrition Rate by Education Field



Genderwise Attrition Rate

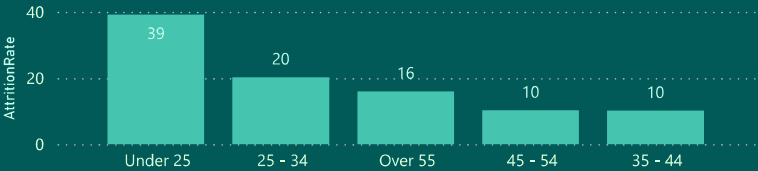


Job Role Satisfaction Ratings

Job Role	1	2	3	4	Total
Healthcare Representative	26	19	43	43	131
Human Resources	10	16	13	13	52
Laboratory Technician	56	48	75	80	259
Manager	21	21	27	33	102
Manufacturing Director	26	32	49	38	145
Research Director	15	16	27	22	80
Research Scientist	54	53	90	95	292
Total	289	280	442	459	1470



Attrition Rate % (age bandwise)



Build a visual ... >>

Visual types



Off Suggest a type

Data

+Add data



Build a visual

Visual types

Off Suggest a type

Data

+Add data