

120M

No of Orders

31.92bn

Revenue

3.96bn

Dicount

12.41%

Discount %

19.56%

Email %

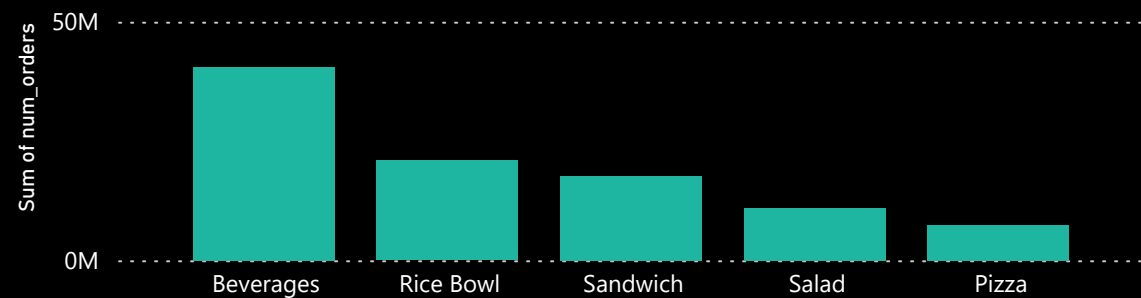
24.81%

Homepage %

Home

Forecast

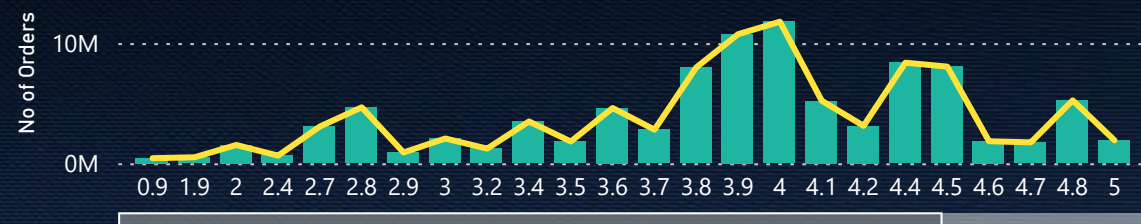
Top 5 Selling Category



Revenue by center_id



No of Orders VS OP Area



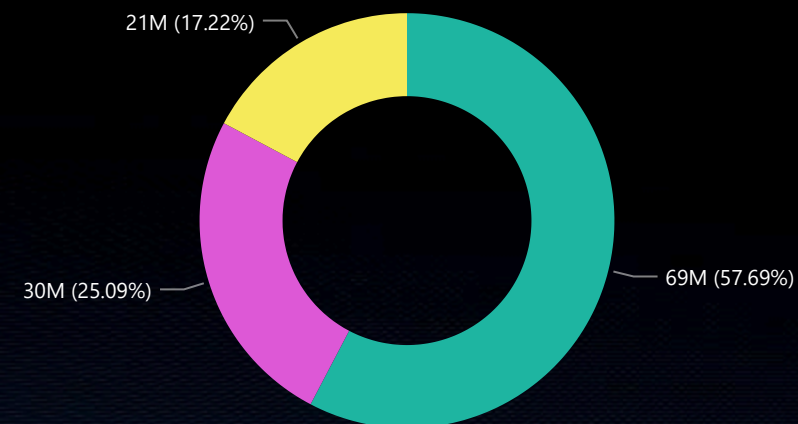
First Year

Second Year


Third Year

No of Orders by Center Type

TYPE_A TYPE_B TYPE_C



Cuisine By No Of Orders



category

All

Clear all slicers

Home

Forecast

City

- ☐ 456
- ☐ 461
- ☐ 473
- ☐ 478
- ☐ 485
- ☐ 515
- ☐ 517
- ☐ 522
- ☐ 526
- ☐ 541
- ☐ 553
- ☐ 556
- ☐ 561
- ☐ 562
- ☐ 576
- ☐ 577
- ☐ 579
- ☐ 590
- ☐ 593
- ☐ 596

Center

- ☐ 10
- ☐ 101
- ☐ 102
- ☐ 104
- ☐ 106
- ☐ 108
- ☐ 109
- ☐ 11
- ☐ 110
- ☐ 113
- ☐ 124
- ☐ 126
- ☐ 129
- ☐ 13
- ☐ 132
- ☐ 137
- ☐ 139
- ☐ 14
- ☐ 143
- ☐ 145

No of Orders By Week

