

ROAD ACCIDENT ANALYSIS

Road Surface Conditions

All

Weather Conditions

All

Total CY Causalities

195.7K

-11.9%

Total CY Accidents

144.4K

-11.7%

CY Fatal Causalities

2.9K

-33.3%

CY Serious Causalities

27.0K

-16.2%

CY Slight Causalities

165.8K

-10.6%

Causalities by Vehicle type



BIKES

15610



BUS

6573



CAR

155804



OTHERS

1446



TRACTORS

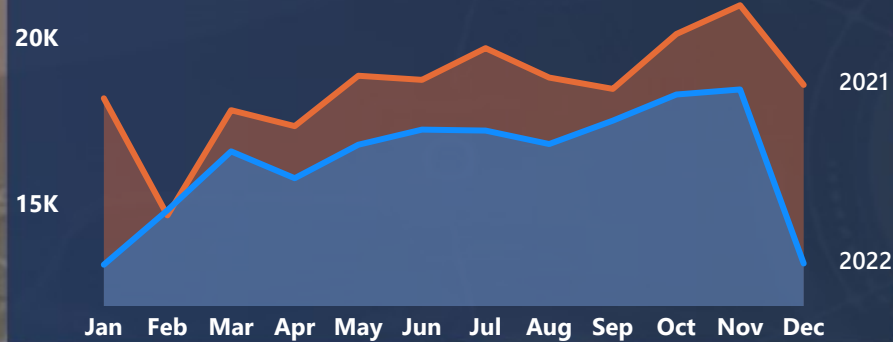
399



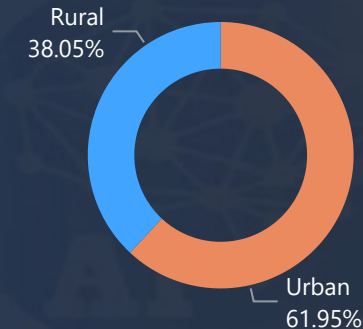
VAN

15905

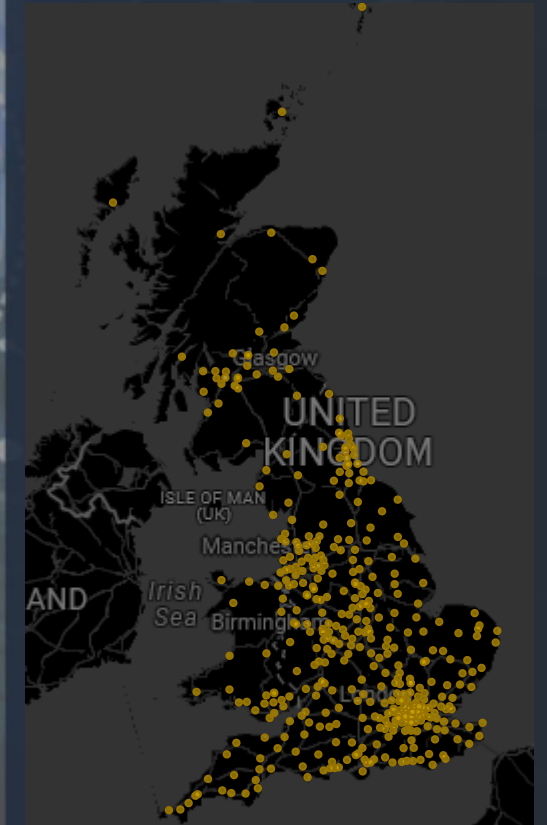
CY Causality vs PY Causality Monthly Trend



Causalities by Urban/Rural



Causalities by Location



Causalities by Road_Type



Causalities by Day/Night

