

Credit Card Transaction Report

Revenue

55.3M

Total Interest

7.8M

Amount

45M

Count

656K

Card_Category	Sum of Revenue	Sum of Total_Trans_Amt	Sum of Interest_Earned
Blue	4,61,39,397.7	3,69,57,875.0	64,95,887.7
Silver	55,86,332.3	45,86,746.0	8,12,081.3
Gold	24,54,072.2	20,24,078.0	3,73,784.2
Platinum	11,35,608.1	9,53,314.0	1,61,629.1
Total	5,53,15,410.2	4,45,22,013.0	78,43,382.2

Q4

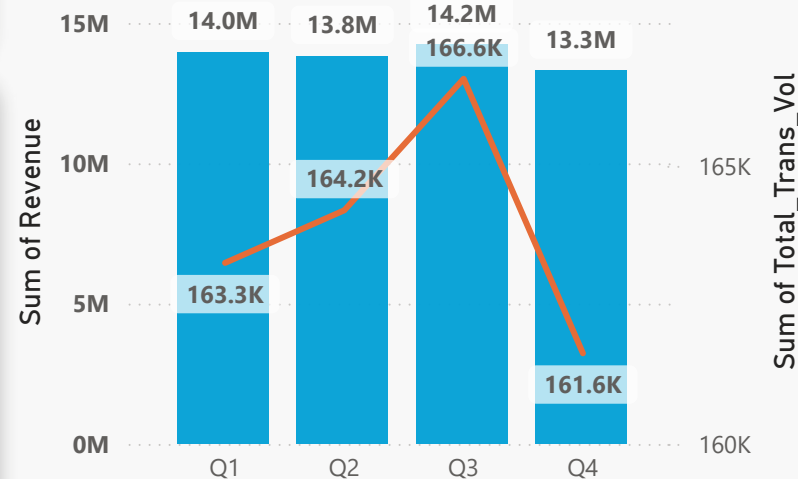
Q3

Q2

Q1

QTR Revenue and total count

Sum of Revenue Sum of Total_Trans_Vol



Week_Start_Date

All

F

M

Med

Low

High

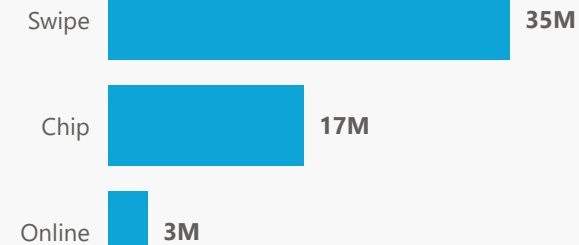
Silver

Blue

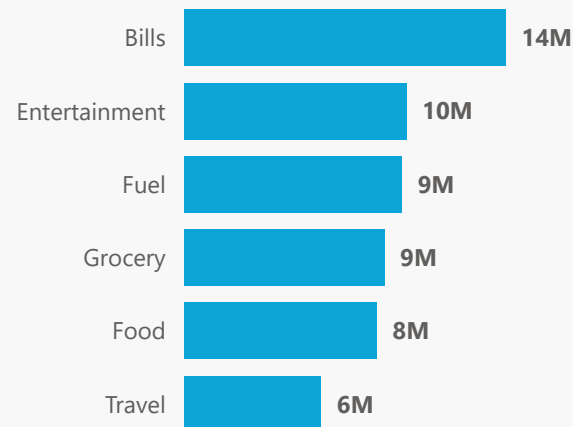
Gold

Platinum

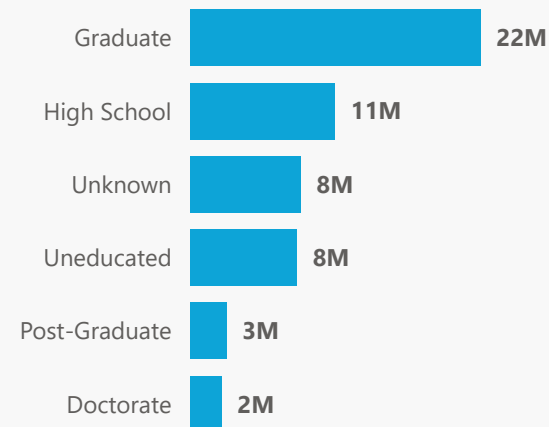
Revenue by Use_Chip



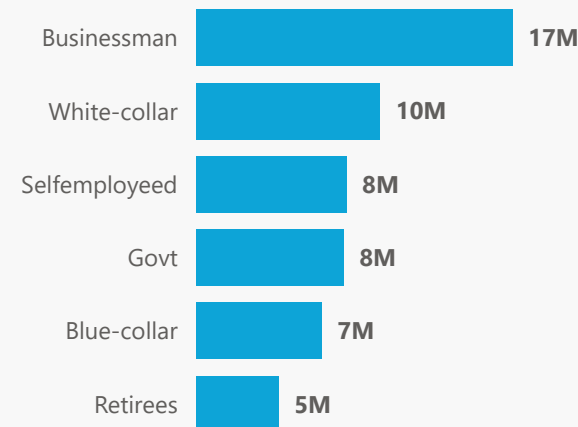
Revenue by Expenditure Type



Revenue by Education_Level



Revenue by Customer_Job



Revenue by Card_Category

