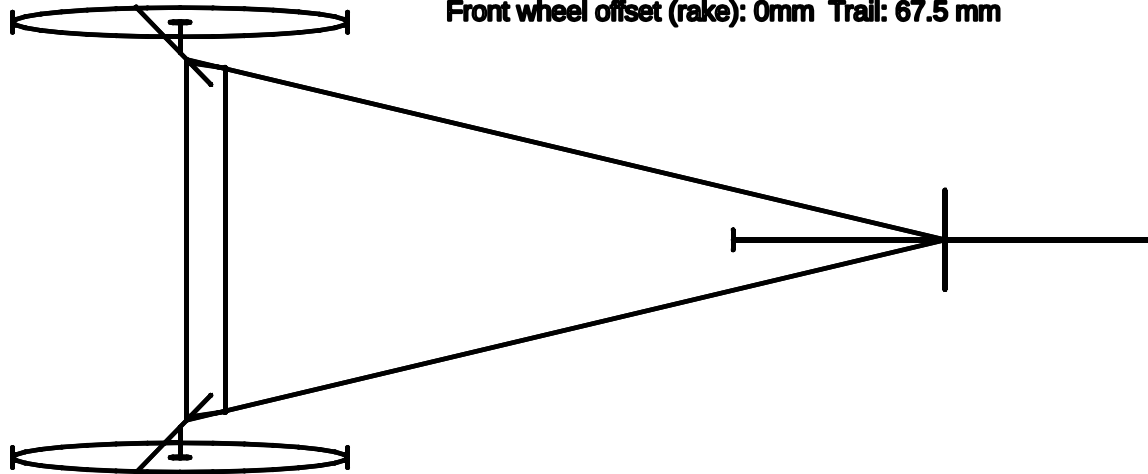
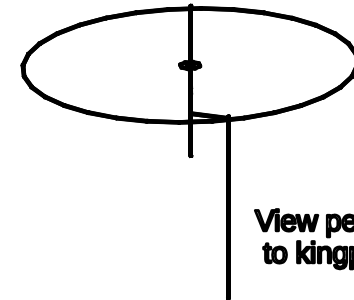


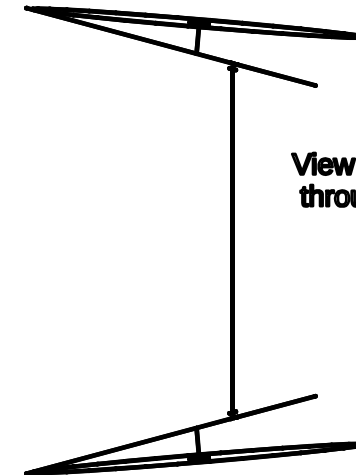
Project reference: Test project
 Front wheel: Rim 406 Tire: 47 mm diam. 504 mm
 Rear wheel: Rim 559 Tire: 37 mm diam. 637 mm
 Front wheels track: 700 mm - Rear wheels track: 0 mm
 Wheel base: 1150 mm
 Headtube angle: 75 °
 Front wheel offset (rake): 0mm Trail: 67.5 mm



Trike geometry
<https://github.com/PRouzeau/Trike-geometry>
 App (c) Pierre ROUZEAU
 Licence GPL V3



View perpendicular to kingpin axis.



View following a plane going through both kingpin axis