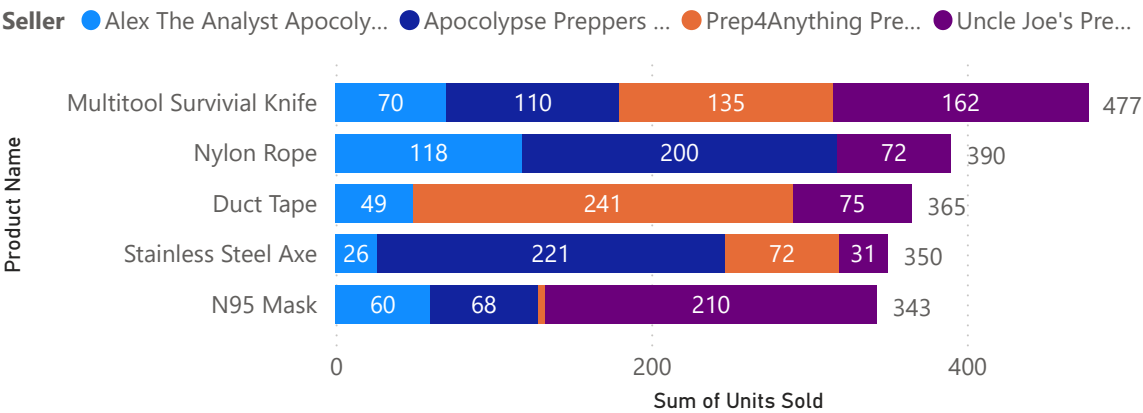




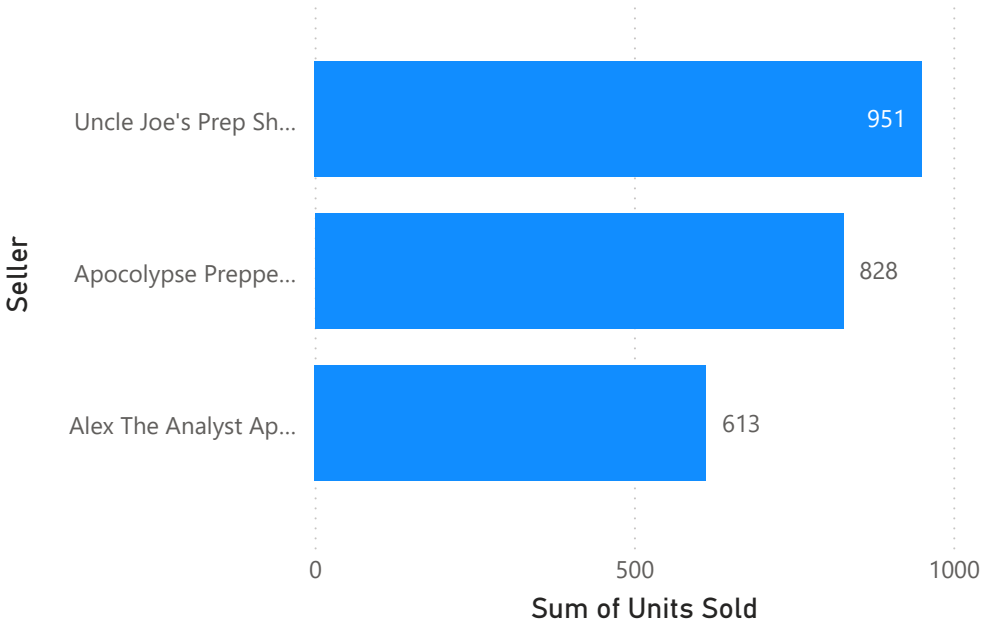
## Total Revenue , Profit and Sales

Total Revenue	Total Profit	Total Sales
87.95K	43.21K	3K

## Units Sold by Product Name and Seller



## Units Sold by Sellers



01-01-2022

Min Purchased Date

15-03-2022

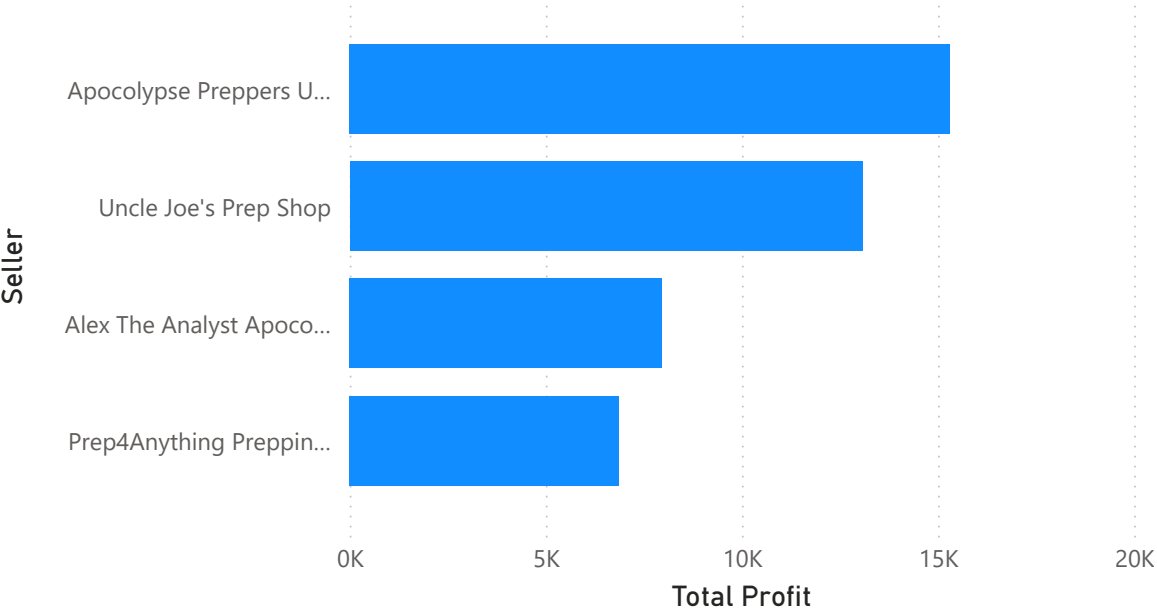
Max Purchased Date

## Seller

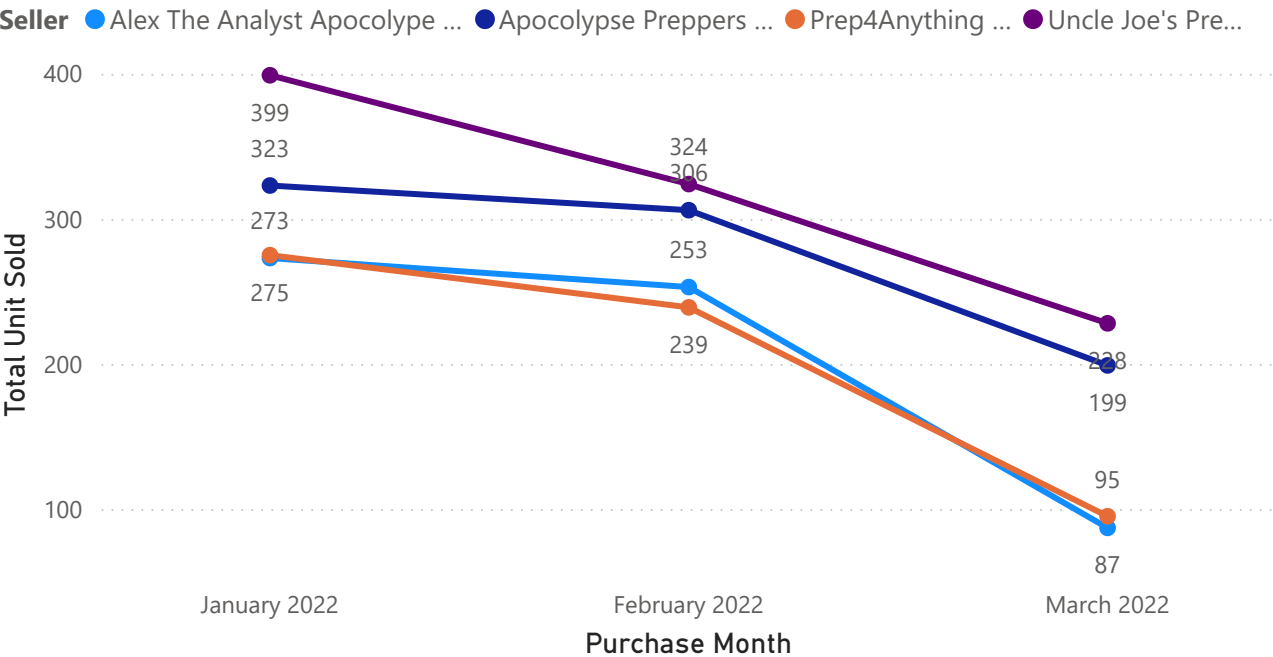
- ☐ Alex The Analyst Apocolype Preppers
- ☐ Apocalypse Preppers United
- ☐ Prep4Anything Prepping Store
- ☐ Uncle Joe's Prep Shop

Seller	Total Order	Total Unit Sold	Average Unit Per Order	Seller Tier	Seller Profit Tier
Alex The Analyst Apocalypse Preppers	16	613	38.31	Low Tier	Low Profit
Apocalypse Preppers United	20	828	41.40	Mid Tier	High Profit
Prep4Anything Prepping Store	16	609	38.06	Low Tier	Low Profit
Uncle Joe's Prep Shop	22	951	43.23	Top Tier	Mid Profit
<b>Total</b>	<b>74</b>	<b>3001</b>	<b>40.55</b>		

Total Profit, Total Order, Total Unit Sold, Seller Tier and Seller Profit Tier by Seller

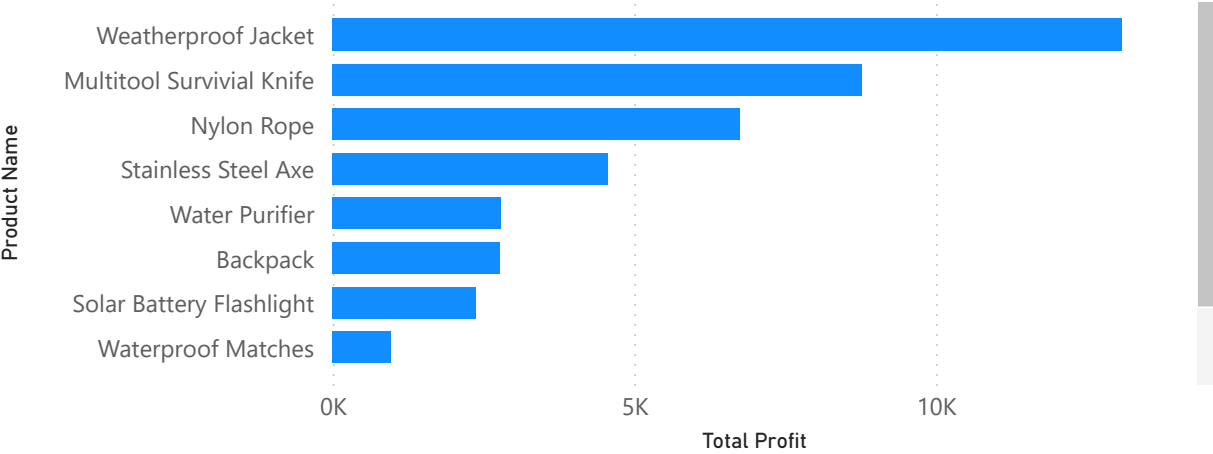


Seller-wise Daily Sales Trend (Units Sold)



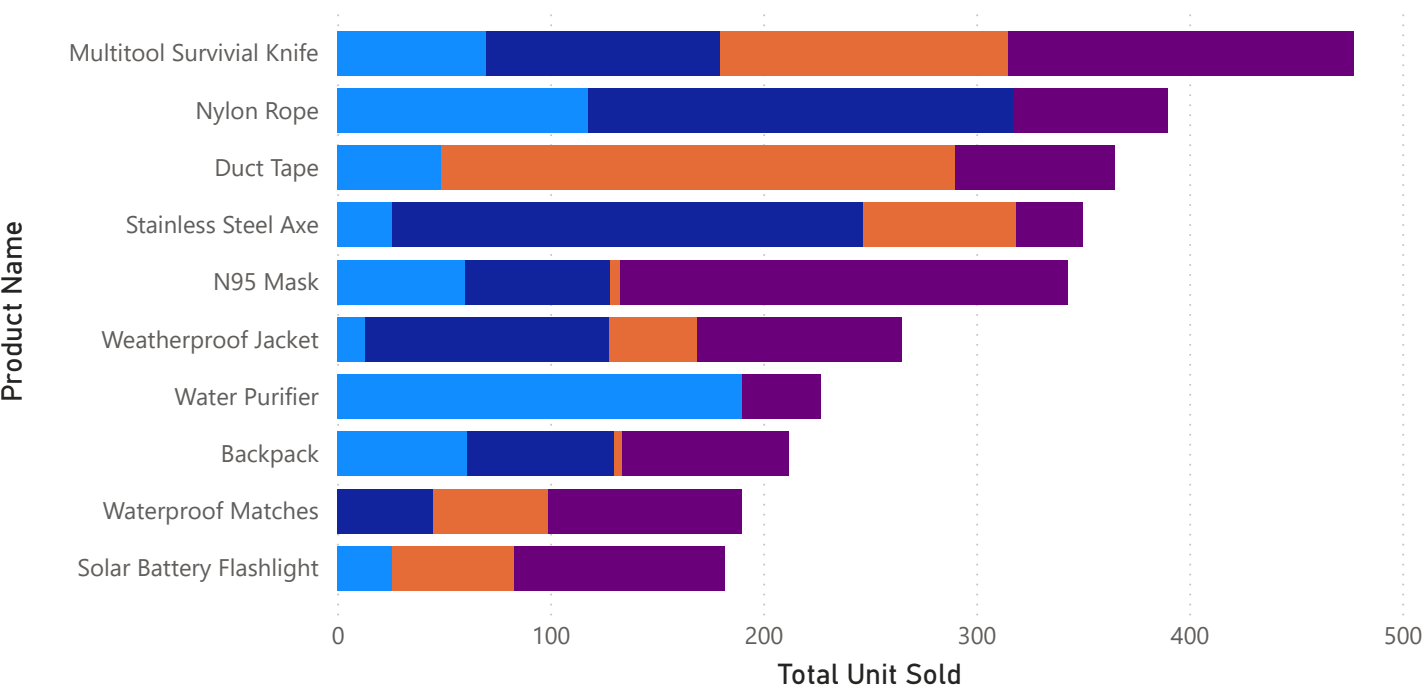
Product Name	Price	Production Cost	Sum of Units Sold	Total Profit	Profit Margin %
Backpack	39.99	26.92	212	2,770.84	32.68
Duct Tape	6.25	4.87	365	503.70	22.08
Multitool Survival Knife	28.99	10.58	477	8,781.57	63.50
N95 Mask	2.75	1.01	343	596.82	63.27
Nylon Rope	30.99	13.67	390	6,754.80	55.89
Solar Battery Flashlight	26.49	13.41	182	2,380.56	49.38
Stainless Steel Axe	45.50	32.45	350	4,567.50	28.68
Water Purifier	30.25	17.93	227	2,796.64	40.73
Waterproof Matches	7.99	2.89	190	969.00	63.83
Weatherproof Jacket	79.99	30.59	265	13,091.00	61.76
Total			3001	43,212.43	

Total Profit by Product Name

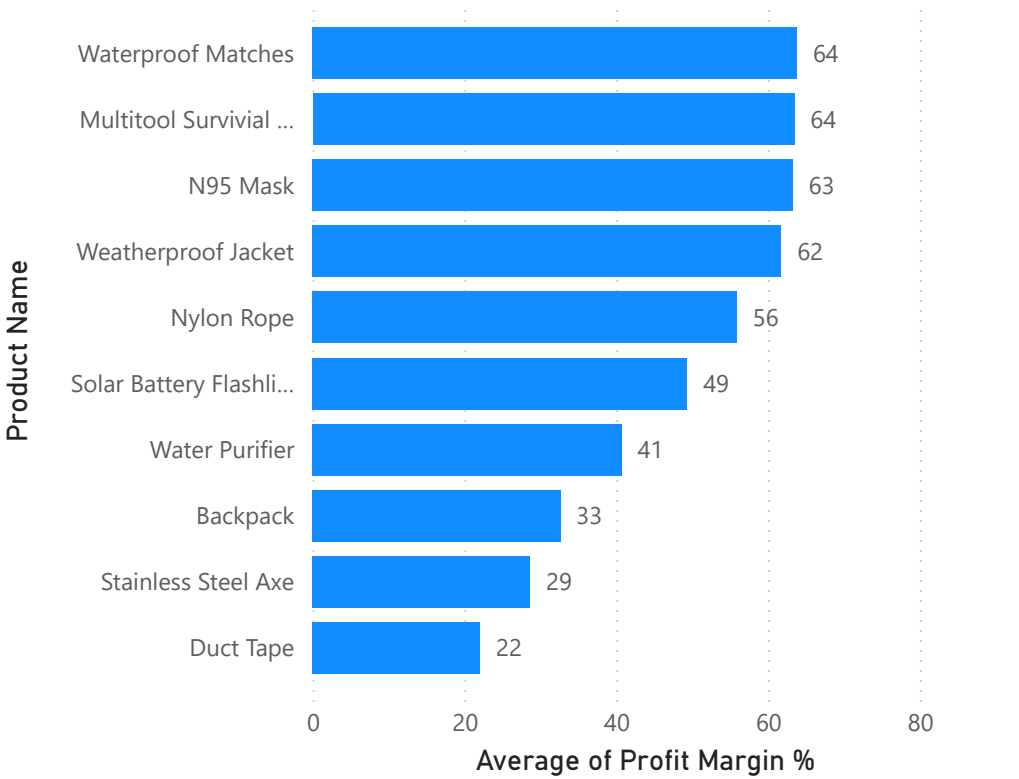


Total Unit Sold by Product Name and Seller

**Seller** ● Alex The Analyst Apocalypse Pr... ● Apocalypse Preppers Unit... ● Prep4Anything Pre... ● Uncle Joe's Prep S...



Average of Profit Margin % by Product Name



Buyer ID	Age	State	Total Purchased	Product ID Purchased
100525	51	IL	315	10005
102373	28	DE	241	10006
103091	71	NY	604	10009
105285	72	MN	170	10010
106604	65	MN	94	10005
109880	62	MI	218	10009
110477	66	MI	12	10010
115371	78	TX	396	10003
116120	72	NC	879	10005
119584	66	MN	628	10004
125238	29	FL	565	10008
125952	76	DE	913	10003
125988	67	NC	230	10004
129003	29	NC	597	10007
129567	33	MN	130	10006
130468	58	MN	678	10009
132519	28	NY	759	10002
133732	79	DE	956	10009
133758	41	DE	496	10010
135992	20	IL	315	10010
139566	44	MI	321	10003
141503	64	DE	501	10006
142519	44	DE	193	10005
150412	65	MN	561	10009
152614	64	IL	893	10007
157298	23	MN	40	10006
157430	34	MN	9	10007
158272	32	TX	112	10002
158933	41	TX	28	10005
159401	44	DE	62	10006
162348	57	NY	163	10009
162760	53	MI	832	10004
164254	22	MN	775	10008



Sum of Total Purchased by Product ID Purchased and Age (bins)

Age (bins) 14 21 28 35 42 49 56 63 70 77

