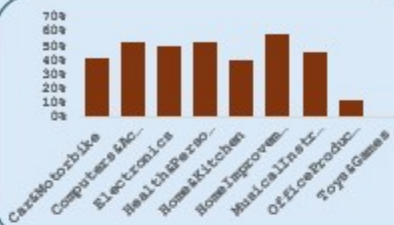



AMAZON PRODUCT REVIEW ANALYSIS

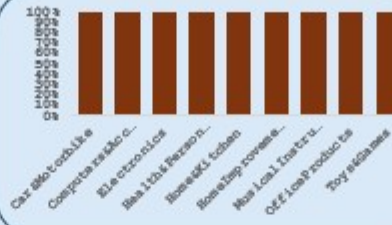
Average Discount percentage by Category



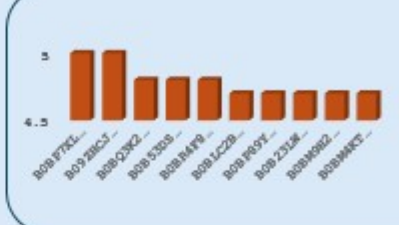
Products listed under each Category



Total Number of Review per Category



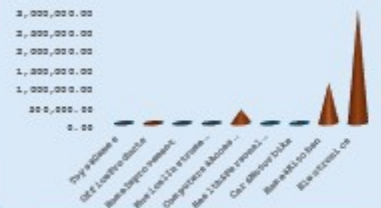
Product with Highest Average Rating



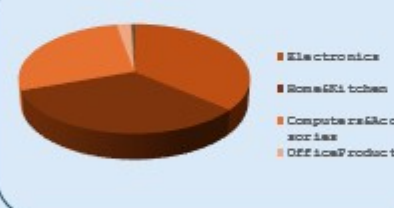
Potential Revenue by Category



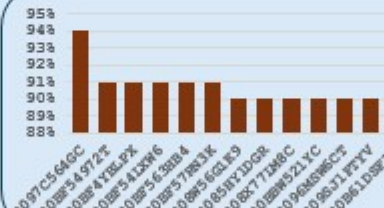
Average Actual Price vs Discounted Price by Category



Products with Highest number of Review



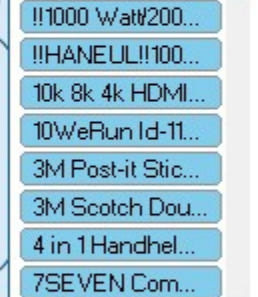
Products with Discount of 50% or more



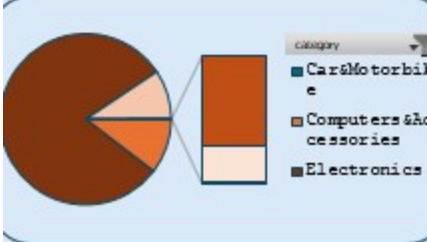
Products that have a discount of 50% or more



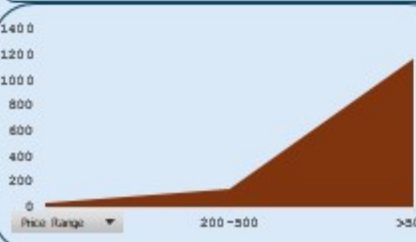
product_n...



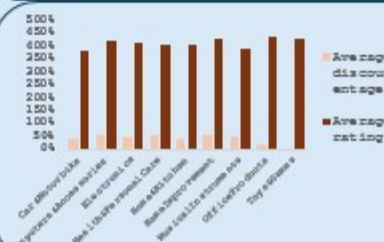
Total Potential Revenue by category



No of Unique Products per price range Bucket



RATING RELATIONSHIP WITH LEVEL OF DISCOUNT



Top 5 Products in terms of Rating and Review

