

Logistics Dashboard

1/1/2021 12/27/2022

Botswana South Africa

OVERVIEW

Invoices

2725

Revenue

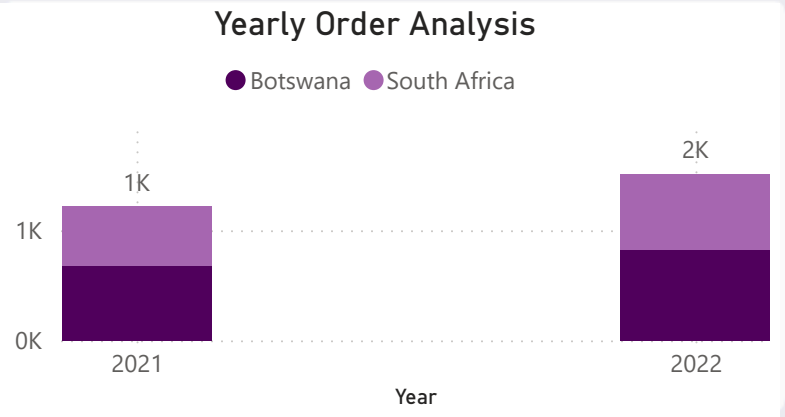
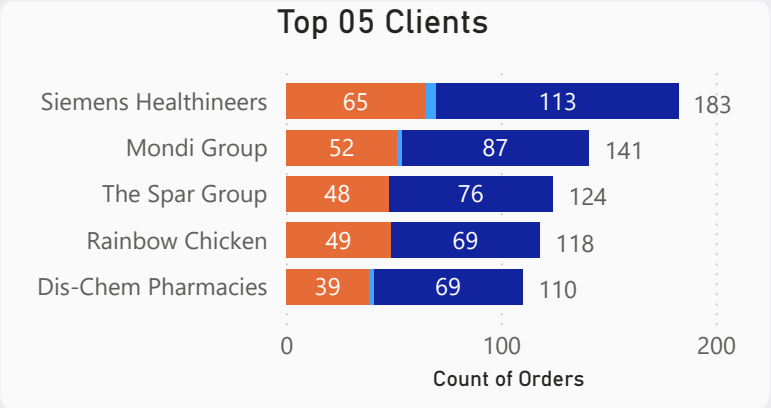
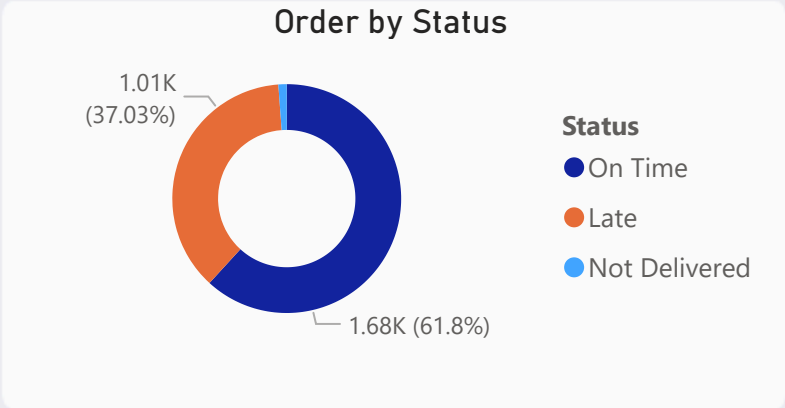
5.91M

Volume

8851

Weight

43.29K

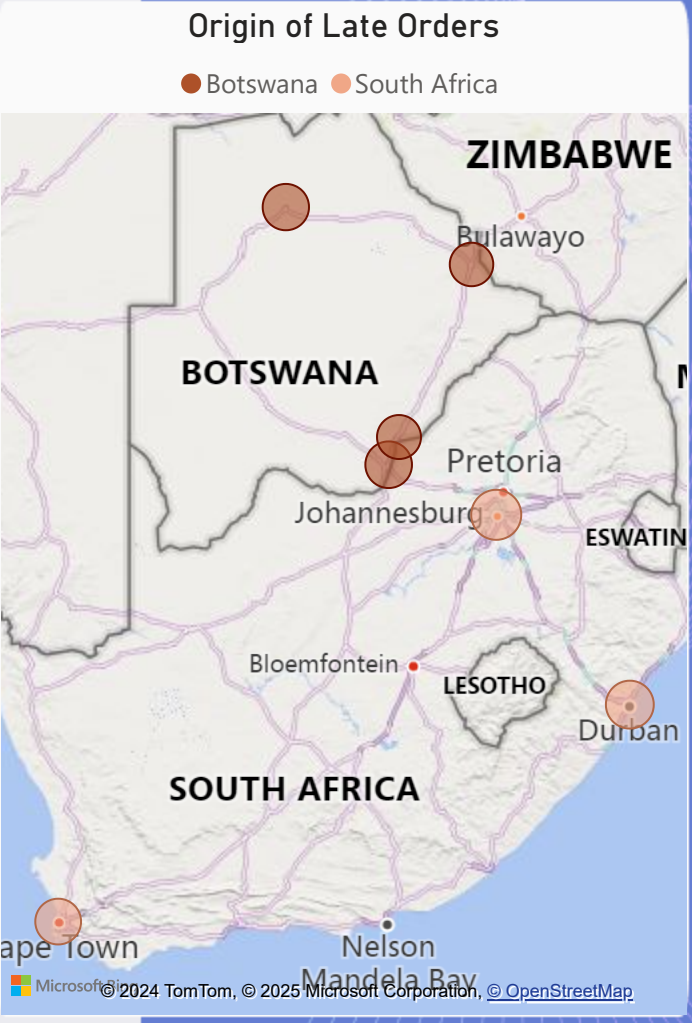


On Time had the highest Count of Invoice Number at 1,684, followed by Late at 1,009 and Not Delivered at 32.

On Time accounted for 61.80% of Count of Invoice Number.

Count of Orders for Botswana (22.12% increase) and South Africa (27.00% increase) both trended up between 2021 and 2022.

On Time had the highest total Count of Orders at 414, followed by Late at 253 and Not Delivered at 9.



OVERVIEW

Key influencers Top segments

What influences Status to be On Time ?

When...

....the likelihood of Status being On Time increases by

Contracted Term goes up
3.38

6.44x

Transport Type is Urgent

1.46x

Month is May

1.13x

Month is May

1.12x

Month is May

1.12x

Origin City is Francistown

1.10x

← On average when Contracted Term increases, the likelihood of Status being On Time increases.

