

HR ANALYTICS DASHBOARD

Total Employee's

117

Attrition Count

43

Attrition Rate

36.8%

Active Employees

74

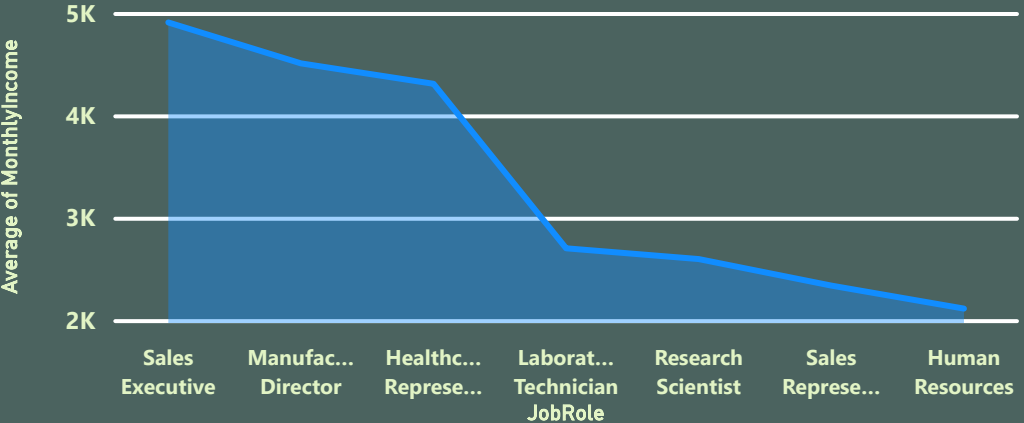
Average age of Emp

22

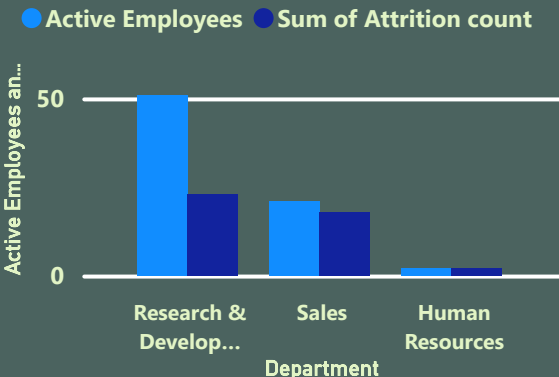
Age

All

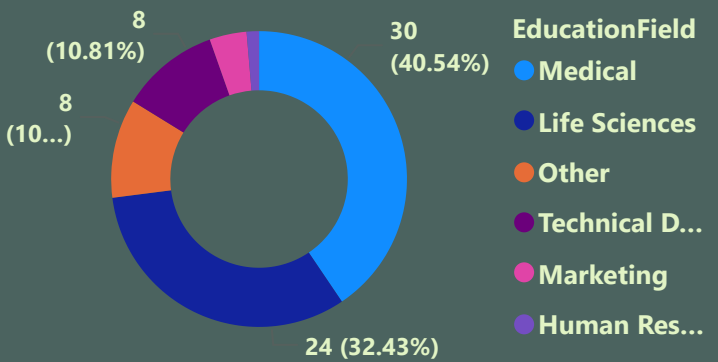
Average of MonthlyIncome by JobRole



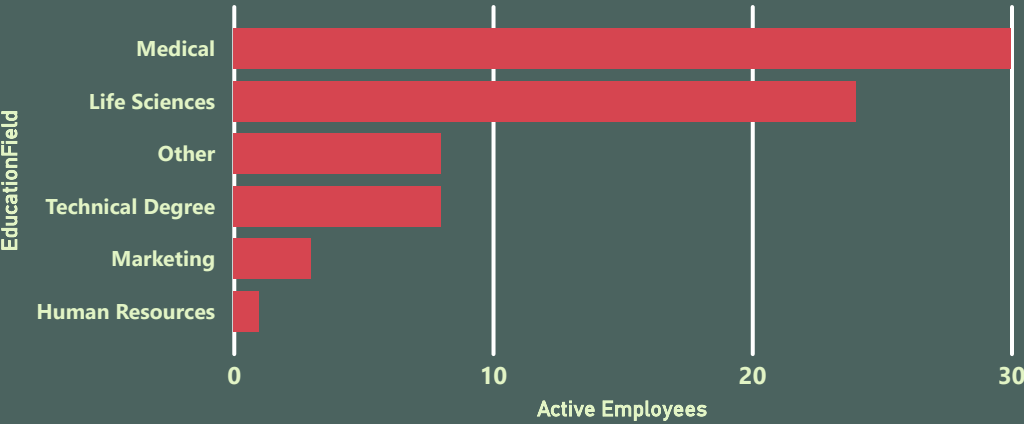
Active Employees and Sum of Attrition count by Department



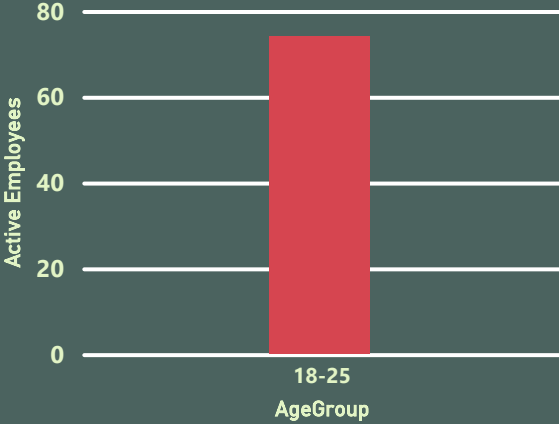
Active Employees by EducationField



Active Employees by EducationField



Active Employees by AgeGroup



Job Satisfaction Rating

JobRole	1	2	3	4	Total
Healthcare Representative	1		1		2
Human Resources		1	0	1	2
Laboratory Technician	4	5	4	8	21
Manufacturing Director			3	1	4
Research Scientist	3	4	9	8	24
Sales Executive	2	1	5	3	11
Sales Representative	3	1	4	2	10
Total	13	12	26	23	74