

HR ANALYTICS DASHBOARD

Overall Employees

1470

Attrition Count

237

Average Age

37

Avg Monthly Rate

14313

Avg Hourly Rate

66

EDUCATION

Associates Degree

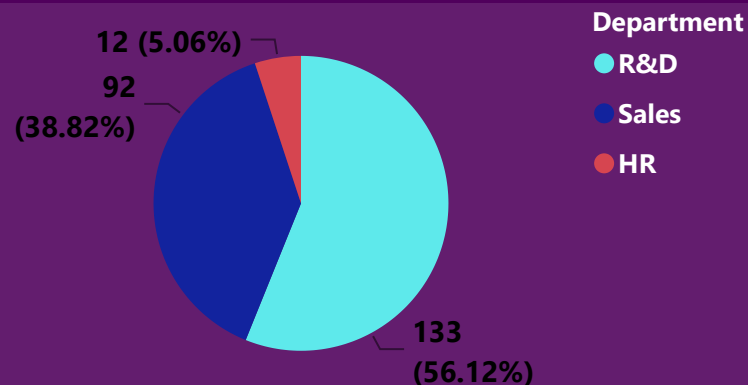
Bachelor's Degree

Doctoral Degree

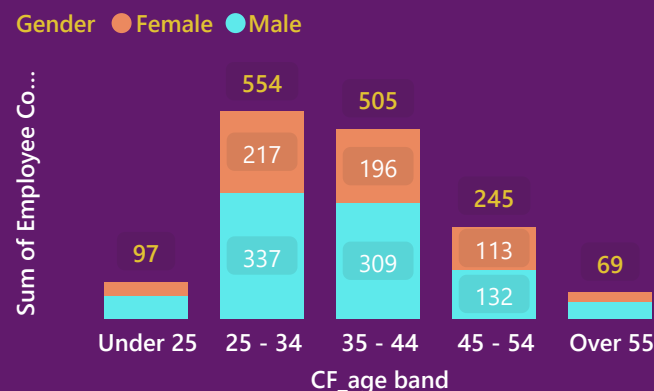
High School

Master's Degree

Department Wise Attrition



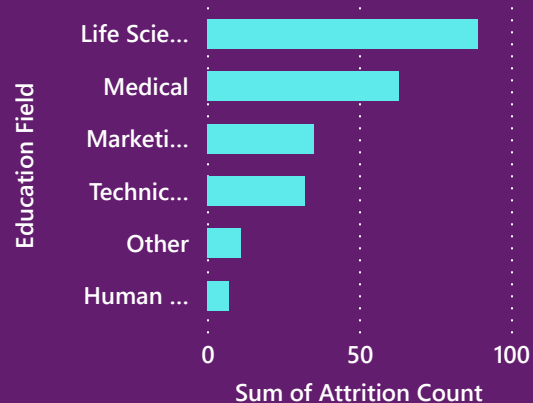
No of Employee By Age Group



Job Satisfaction Rating

Job Role	1	2	3	4	Total
Sales Executive	69	54	91	112	326
Research Scientist	54	53	90	95	292
Laboratory Technician	56	48	75	80	259
Manufacturing Director	26	32	49	38	145
Healthcare Representative	26	19	43	43	131
Manager	21	21	27	33	102

Education Field wise Attrition



Attrition Rate by Gender For Different age Group

