

Credit Card Transaction Report

Revenue
56.5M

Amount
45.5M

Total Interest
8.0M

Count
667.2K

Card_Category	Sum of Revenue	Sum of Total_Trans_Amt	Sum of Interest_Earned
Blue	4,71,88,611.62	37840749	66,14,172.62
Silver	56,59,108.98	4647596	8,21,922.98
Gold	25,33,682.16	2091362	3,84,755.16
Platinum	11,35,608.05	953314	1,61,629.05
Total	5,65,17,010.81	45533021	79,82,479.81

Income range

Less

Mid

High

Elite

Week start

All

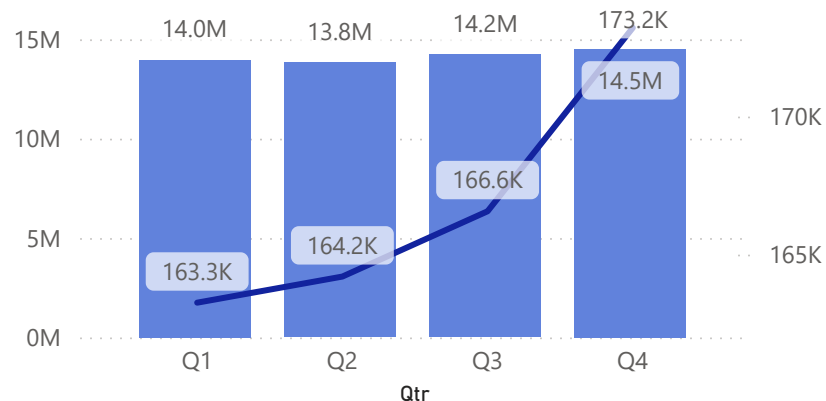
Gender

F

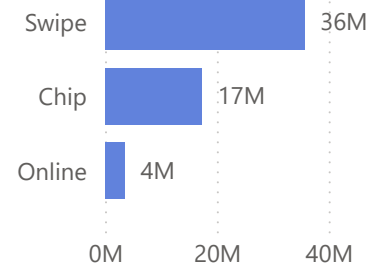
M

QTR wise Revenue and Total transaction count

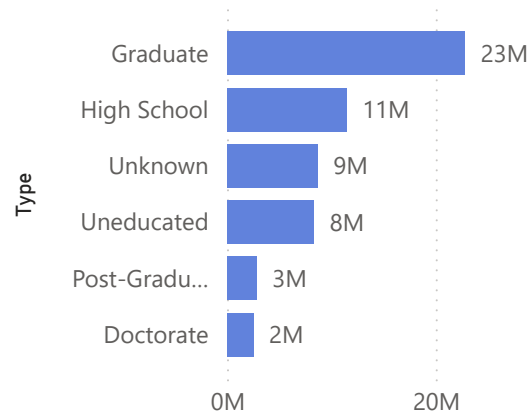
● Sum of Revenue ● Sum of Total transaction count



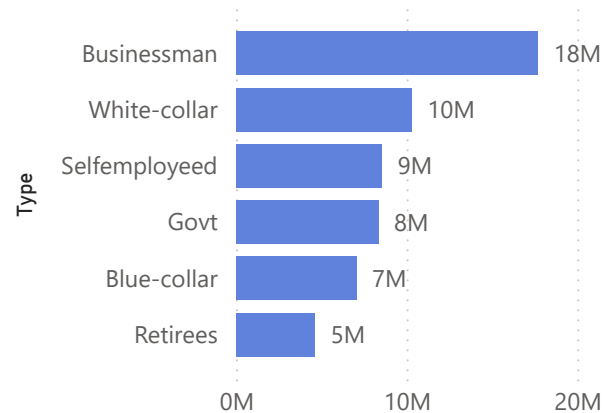
Revenue by Chip



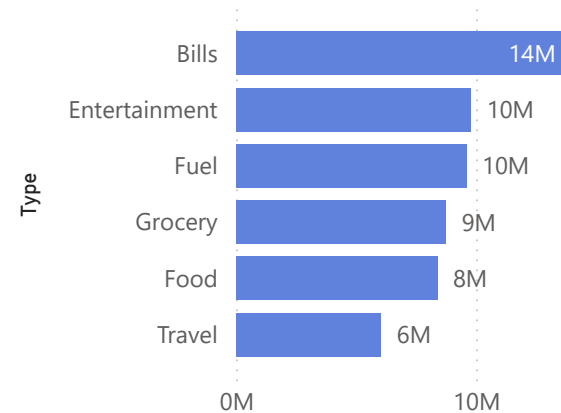
Revenue by Education



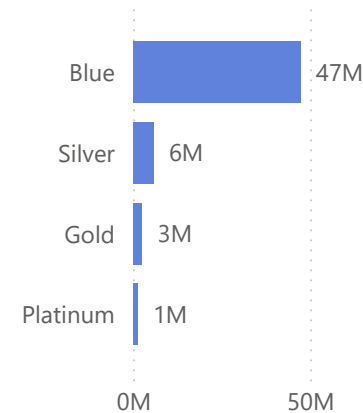
Revenue by Job



Revenue by Expenditure type



Revenue by Card Category



Credit Card Customer Report

Revenue

56.5M

Income

587.6M

Total Interest

8.0M

CSS

3.19

Gender

M

31M

F

26M

Week start

All



Income range

Less

Mid

High

Elite



Revenue by Loan

Gender ● F ● M

Type
no
yes

22M

27M

0M

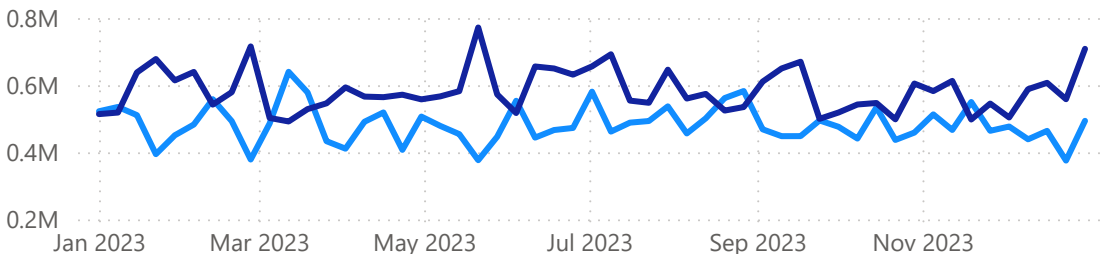
50M

Delinquency percent

Delinquent	F	M	Total
0	54.69%	39.25%	93.94%
1	3.48%	2.58%	6.06%
Total	58.17%	41.83%	100.00%

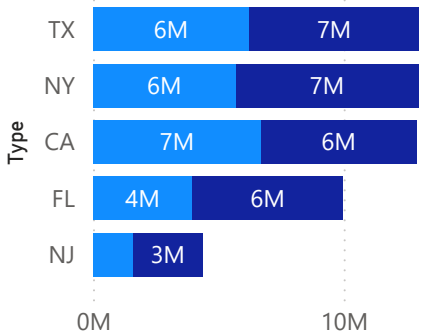
Revenue by week

Gender ● F ● M



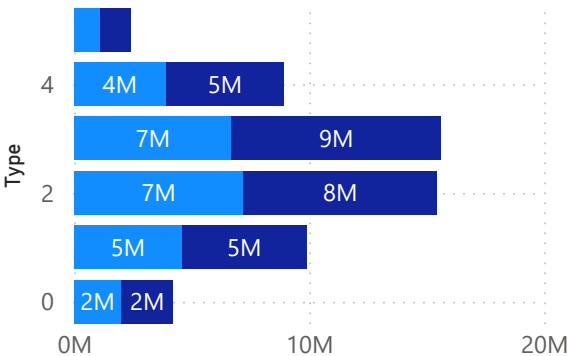
Top 5 States

Gender ● F ● M



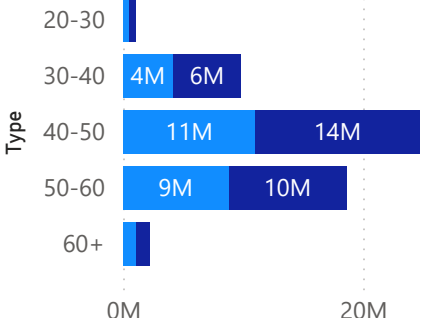
Revenue by Dependants

Gender ● F ● M



Revenue by Age

Gender ● F ● M



Revenue by Income range

Gender ● F ● M

