



2bn  
Revenue

3.62  
Average Rating

0.58  
Occupancy %

24.83%  
Cancellation %

0.70  
Realisation %

property\_name

All

city

All

day type

Multiple selections

booking\_platform

All

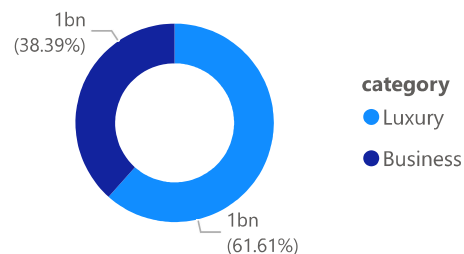
month

All

wn

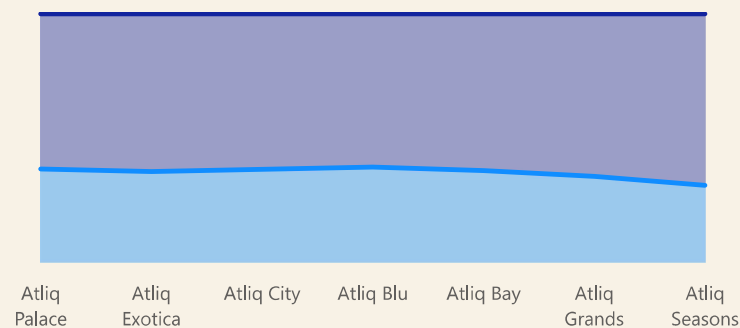
All

Revenue by category

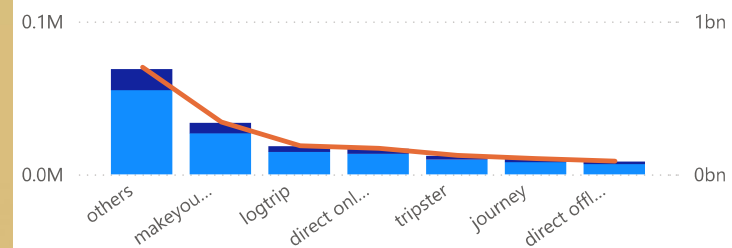


property_name	Revenue	Average Rating	Occupancy %	Realisation %
Atliq Exotica	320312468	3.62	0.57	0.71
Atliq Palace	304081863	3.75	0.60	0.70
Atliq City	285811939	3.69	0.60	0.70
Atliq Blu	260855522	3.96	0.62	0.70
Atliq Bay	260051178	3.71	0.58	0.70
Atliq Grands	211532764	3.10	0.53	0.70
Atliq Seasons	66125495	2.29	0.45	0.71
<b>Total</b>	<b>1708771229</b>	<b>3.62</b>	<b>0.58</b>	<b>0.70</b>

DBRN DSRN



Total Bookings Total cancelled bookings Revenue



RevPAR - Revenue Per Available Room

DBRN-Daily Booked Room Nights

DSRN-Daily Sellable Room Nights

ADR-Average Daily rate

WoW-Week on Week



0.05  
no show %

1.49K  
RevPAR

0.30  
Revpar WoW change %

1.49K  
RevPAR

property\_name

All

city

All

day type

Weekday

booking\_platform

Multiple selections

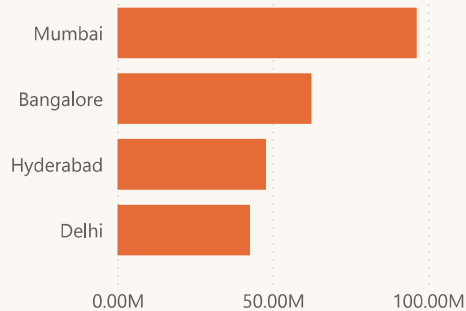
month

All

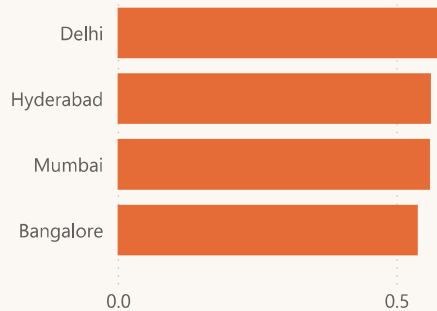
wn

All

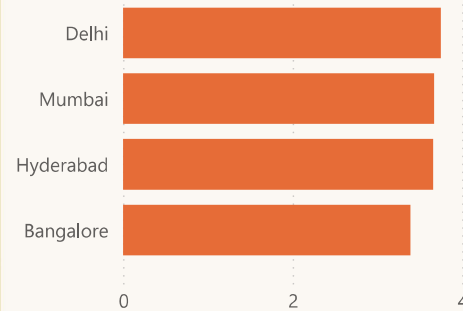
Revenue by city



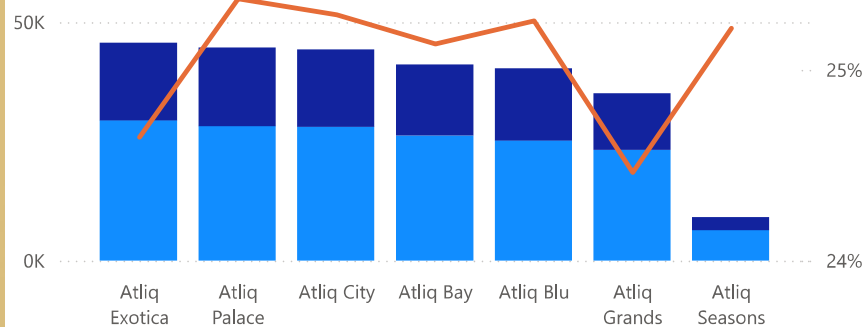
Occupancy % by city



Average Rating by city



● Total Capacity ● Total Successful Bookings ● Cancellation %



● Revenue ● RevPAR

