

# BANK LOAN REPORT | SUMMARY



## Summary

Overview

Details

## State

All

## Grade

All

## Purpose

All

### Total Loan Applications

38.6K

MTD

4.3K

MOM

6.9%

### Total Funded Amount

\$435.8M

MTD

\$54.0M

MOM

13.0%

### Total Amount Received

\$473.1M

MTD

\$58.1M

MOM

15.8%

### Avg. Interest Rate

12.05%

MTD

12.4%

MOM

3.5%

### Avg. DTI

13.33%

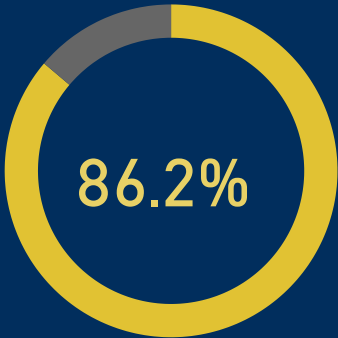
MTD

13.7%

MOM

2.7%

### GOOD LOAN ISSUED



#### Good Loan Applications

33.2K

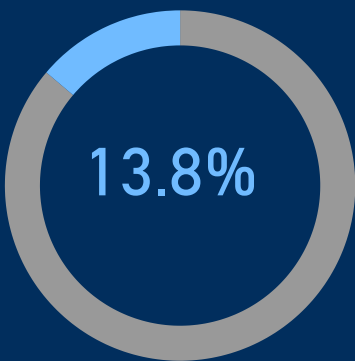
#### Good Loan Funded Amount

\$370.2M

#### Good Loan Received Amount

\$435.8M

### BAD LOAN ISSUED



#### Bad Loan Applications

5.3K

#### Bad Loan Funded Amount

\$65.5M

#### Bad Loan Received Amount

\$37.3M

### LOAN STATUS

Loan Status	Total Loan Applications	Total Funded Amount	Total Amount Received	MTD Funded Amount	MTD Amount Received	Avg Interest Rate	Avg DTI
Current	1098	\$1,88,66,500	\$2,41,99,914	\$39,46,625	\$49,34,318	15.10%	14.72%
Charged Off	5333	\$6,55,32,225	\$3,72,84,763	\$87,32,775	\$53,24,211	13.88%	14.00%
Fully Paid	32145	\$35,13,58,350	\$41,15,86,256	\$4,13,02,025	\$4,78,15,851	11.64%	13.17%
Grand Total	38576	\$43,57,57,075	\$47,30,70,933	\$5,39,81,425	\$5,80,74,380	12.05%	13.33%

# BANK LOAN REPORT | OVERVIEW



Summary

Overview

Details

Select Measure

Total Loan Applications

State

All

Grade

All

Good VS Bad Loan

All

Total Loan Applications

38.6K

MTD

4.3K

MOM

6.9%

Total Funded Amount

\$435.8M

MTD

\$54.0M

MOM

13.0%

Total Amount Received

\$473.1M

MTD

\$58.1M

MOM

15.8%

Avg. Interest Rate

12.05%

MTD

12.4%

MOM

3.5%

Avg. DTI

13.33%

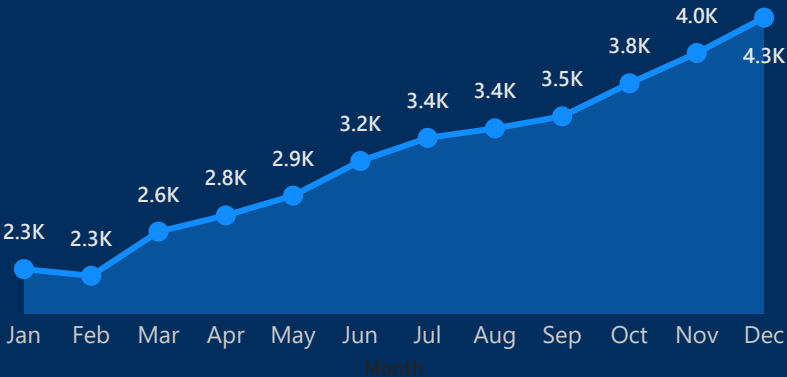
MTD

13.7%

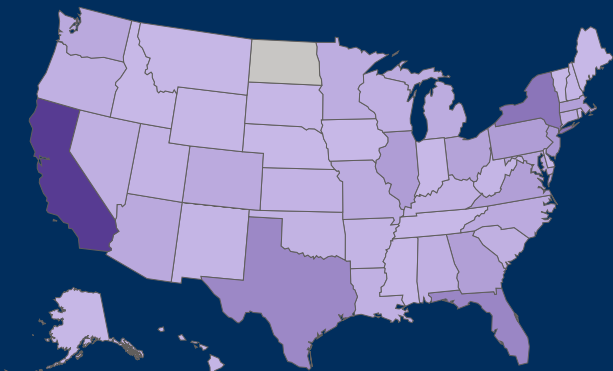
MOM

2.7%

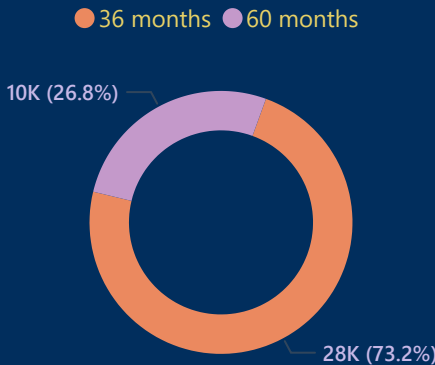
Total Loan Applications by Month



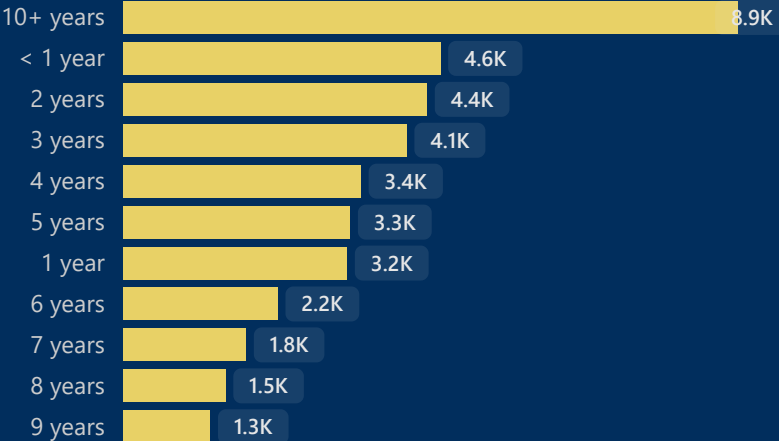
Total Loan Applications by State



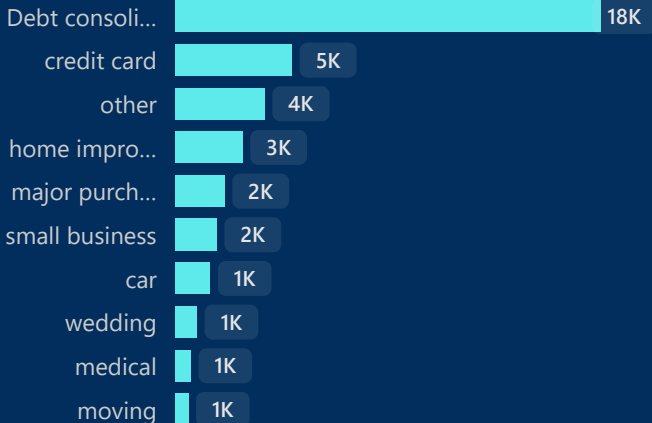
Total Loan Applications by Term



Total Loan Applications by Employee Length



Total Loan Applications by Purpose



Total Loan Applications by Home Ownership

RENT

MORTGAGE



# BANK LOAN REPORT | DETAILS

Total Loan Applications

38.6K

MTD

4.3K

MOM

6.9%

Total Funded Amount

\$435.8M

MTD

\$54.0M

MOM

13.0%

Total Amount Received

\$473.1M

MTD

\$58.1M

MOM

15.8%

Avg. Interest Rate

12.05%

MTD

12.4%

MOM

3.5%

Avg. DTI

13.33%

MTD

13.7%

MOM

2.7%

Summary

Overview

Details

State

All



Grade

All



Good VS Bad Loan



All



Id	Purpose	Home Ownership	Grade	Sub Grade	Issue Date	Funded Amount	Sum of int_rate	Sum of installment	Total Amount Received
54734	Debt consolidation	RENT	B	B4	09 August 2021	\$25,000	0.12	829.10	\$29,330
55742	credit card	RENT	B	B5	08 May 2021	\$7,000	0.11	228.22	\$8,216
57416	Debt consolidation	RENT	C	C3	09 November 2021	\$10,800	0.14	366.86	\$13,208
58915	Debt consolidation	RENT	B	B3	08 April 2021	\$7,500	0.10	162.34	\$5,844
61419	Debt consolidation	RENT	D	D2	10 February 2021	\$5,600	0.15	194.02	\$6,475
62102	Debt consolidation	RENT	B	B1	10 April 2021	\$3,200	0.10	103.08	\$3,414
66431	Debt consolidation	RENT	B	B5	09 February 2021	\$2,525	0.12	84.12	\$3,028
66943	Debt consolidation	RENT	B	B4	10 August 2021	\$2,800	0.11	61.57	\$3,144
68381	Debt consolidation	RENT	A	A5	08 March 2021	\$6,625	0.09	209.54	\$7,542
68926	moving	RENT	D	D2	08 August 2021	\$2,300	0.13	77.69	\$2,797
69168	major purchase	RENT	E	E4	08 April 2021	\$5,000	0.15	173.65	\$6,251
69550	Debt consolidation	RENT	D	D3	10 May 2021	\$11,200	0.15	268.40	\$15,924
69924	credit card	RENT	D	D4	08 March 2021	\$10,000	0.14	339.60	\$12,225
69990	credit card	RENT	A	A5	10 February 2021	\$15,500	0.08	484.85	\$17,438
70348	Debt consolidation	RENT	C	C5	08 March 2021	\$9,600	0.12	320.19	\$11,341
88854	house	RENT	A	A2	07 August 2021	\$5,000	0.07	155.38	\$5,174
90665	credit card	RENT	C	C1	07 July 2021	\$8,500	0.10	275.38	\$9,913
98276	educational	RENT	A	A3	07 July 2021	\$5,400	0.08	168.60	\$6,069
98339	vacation	RENT	A	A5	07 July 2021	\$5,100	0.08	160.72	\$5,779