

Credit Card Transaction Report

week\_start\_date

All

Q4

Q2

Q3

Q1

Low

Medium

4.06K

3.20K

High

3.03K

Gold

Silver

Blue

Platinum

744M

744M

743M

730M

F

M

5.99K

4.31K

card_category	Sum of Revenue	Sum of trans_amt	Sum of interest_earned
Silver	56,59,108.98	4647596	8,21,922.98
Platinum	11,35,608.05	953314	1,61,629.05
Gold	25,33,682.16	2091362	3,84,755.16
Blue	4,71,88,611.62	37840749	66,14,172.62
Total	5,65,17,010.81	45533021	79,82,479.81

Revenue

57M

Total Intrenst

8M

Amount

46M

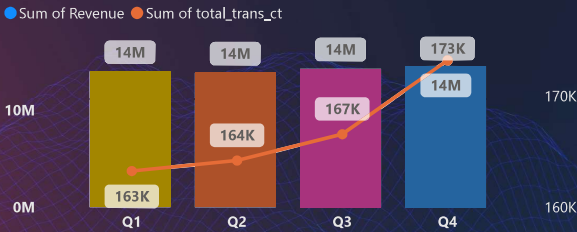
Count

667K

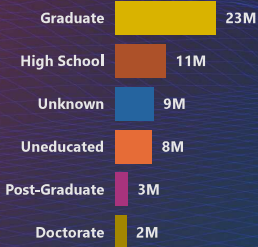
Sum of Revenue by exp\_type



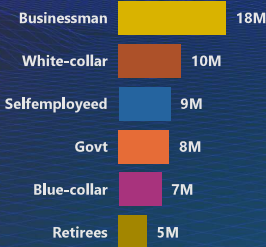
Sum of Revenue and Sum of total\_trans\_ct by qtr



Sum of Revenue by education\_level



Sum of Revenue by customer\_job



Sum of Revenue by card\_category



Sum of Revenue by use\_chip

