

XYZ PVT LTD

Human
Resources

Life Sciences

Marketing

Medical

Other

Technical
Degree

Overall Employees

4410

Attrition

711

Attrition Rate

16.12%

Active Employees

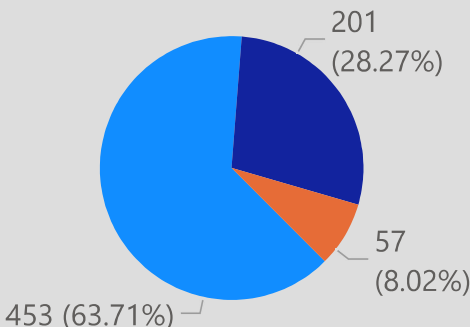
3699

Average Age

37

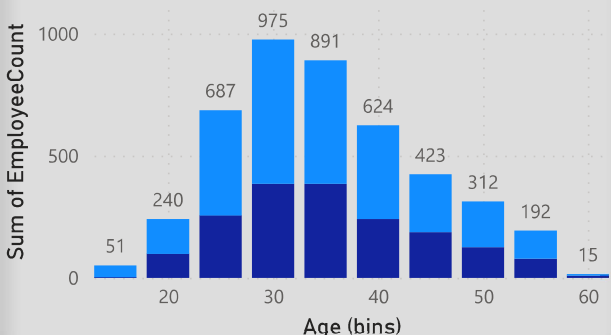
Department Wise Attrition

Department ● Research & D... ● Sales ● Human R...



No. of Employee by Age Group

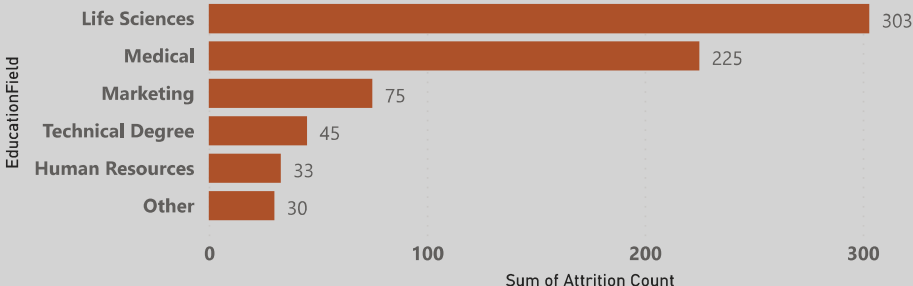
Gender ● Female ● Male



Job Satisfaction Rating

JobRole	1	2	3	4	NA	Total
Healthcare Representative	84	66	114	126	3	393
Human Resources	24	18	47	66	1	156
Laboratory Technician	158	147	246	224	2	777
Manager	59	54	99	93	1	306
Manufacturing Director	72	87	133	139	4	435
Research Director	32	51	75	81	1	240
Research Scientist	176	189	252	256	3	876
Sales Executive	186	198	285	305	4	978
Sales Representative	69	30	72	77	1	249
Total	860	840	1323	1367	20	4410

Education Field Wise Attrition



Attrition Count by Gender

Gender ● Male ● Female

