

# Credit Card Transaction Report

Revenue

55M

Total Interest

8M

Amount

45...

Count

656K

Card_Category	Sum of Revenue	Sum of Total_Trans_Amt	Sum of Interest_Earned
Blue	46139398	36957875	6495888
Silver	5586332	4586746	812081
Gold	2454072	2024078	373784
Platinum	1135608	953314	161629
Total	55315410	44522013	7843382



Week\_Start\_Date

All

F

M

Low

Mid

High

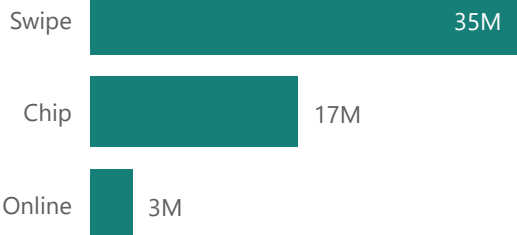
Silver

Blue

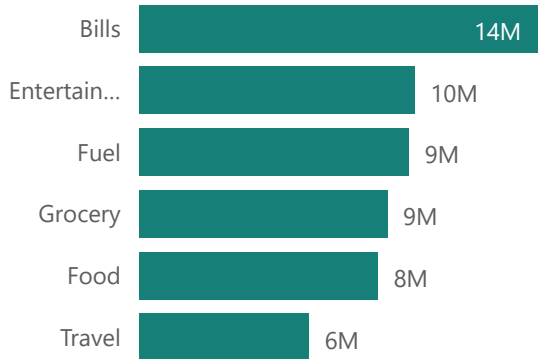
Gold

Platinum

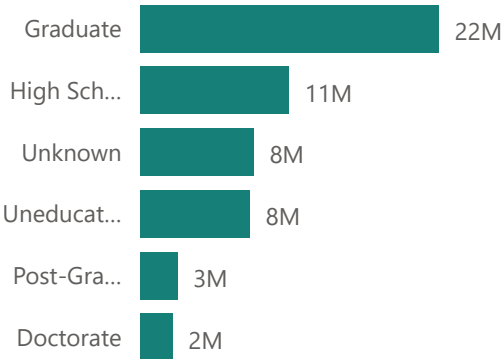
## Revenue by Use Chip



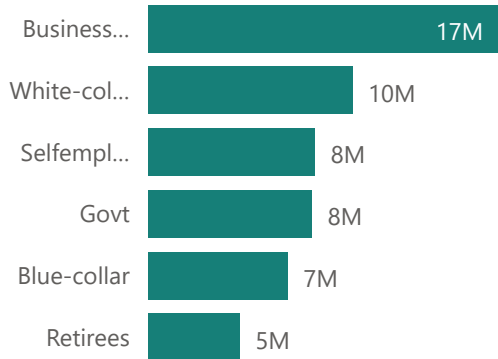
## Revenue by Expenditure Type



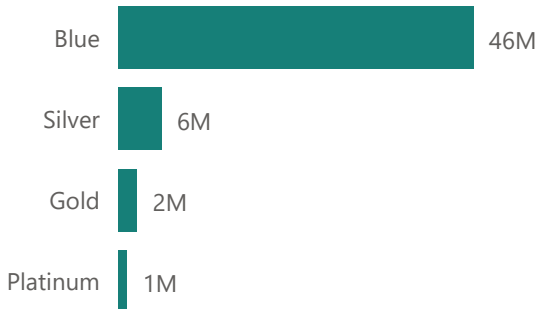
## Revenue by Education Level



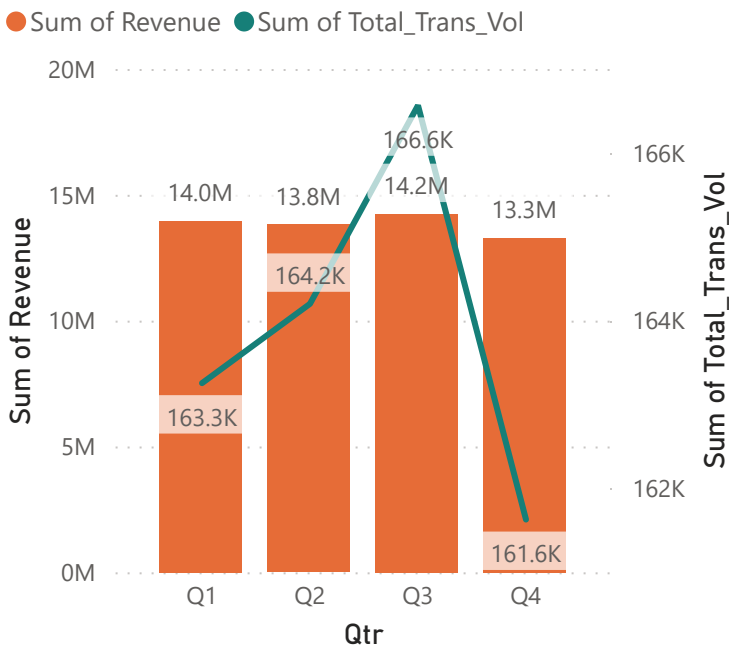
## Revenue by Job Type



## Revenue by Card Category



## QTR Revenue & Total Transaction count



# Credit Card Customer Report

Q2

Q3

Q1

Q4

Week\_Start\_Date

All



Revenue

55M

Total Interest

8M

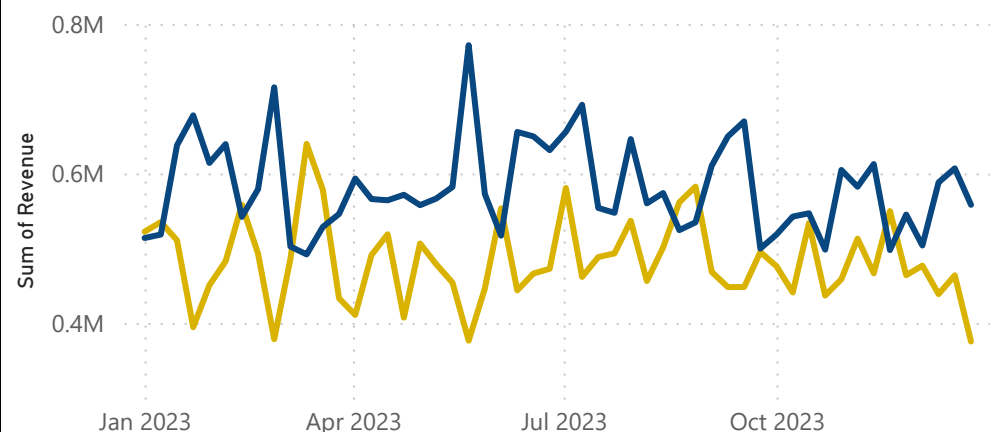
Income

576M

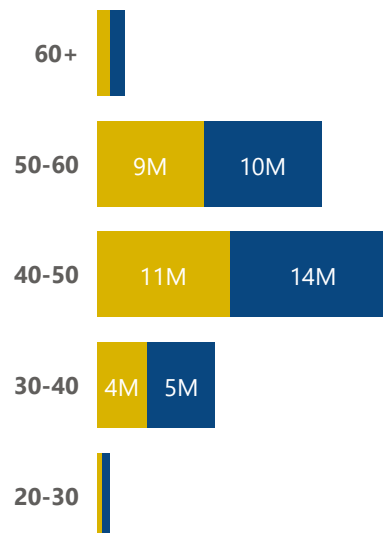
CSS

3.19

Revenue by Week



Revenue by AgeGroup



M

F

30M

25M

Swipe

Online

Chip

Silver

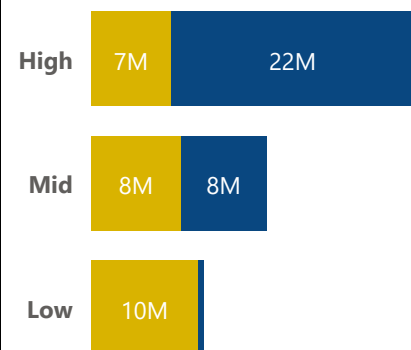
Blue

Gold

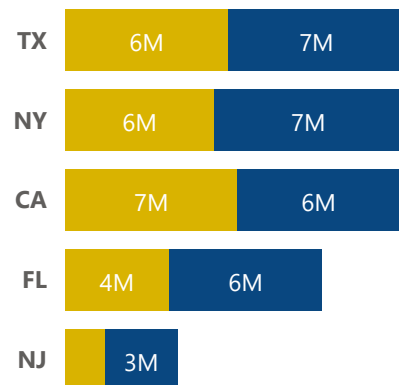
Platinum

Customer_Job	Sum of Revenue	Sum of Interest_Earned	Sum of Income
White-collar	10114656	1441074	103930055
Selfemployeed	8261758	1119742	75313288
Retirees	4535184	630359	48675030
Govt	8111701	1160016	88773989
Businessman	17387832	2539390	186959919
Blue-collar	6904279	952801	72262158
Total	55315410	7843382	575914439

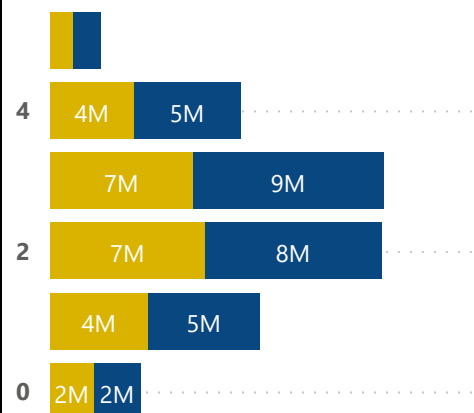
Revenue by IncomeGroup



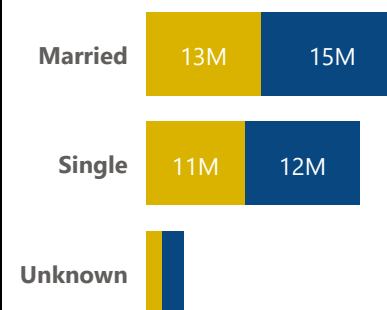
Top 5 States



Revenue by Dependent



Revenue by Marital Status



Revenue by Education

