

Index

HR Analytics Dashboard

HR Analytics Dashboard 2



HR Analytics Dashboard

1480	238	16.08%	37	6.50K	7.01
EmployeeCount	attrition count	Attrition Rate	Average Age	Average of MonthlyIncome	Average Years


Department

Human Resources

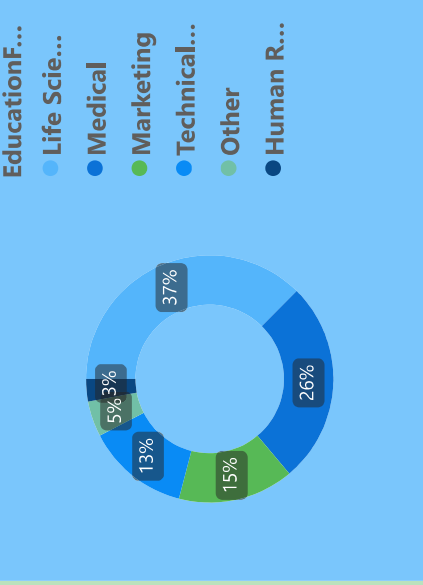
Research & Development

Sales

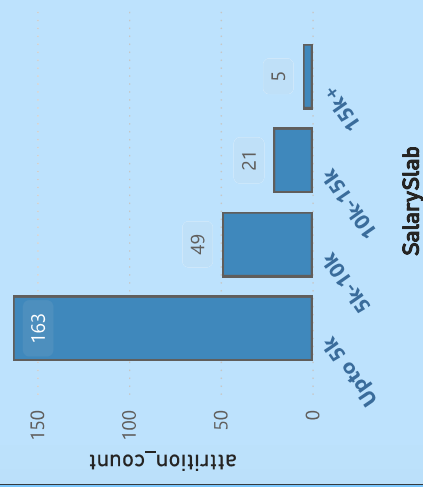
Attrition by Age and Gender



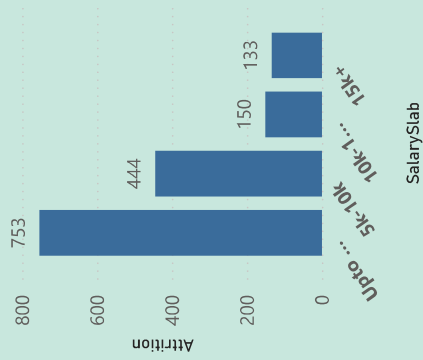
Attrition by EducationField



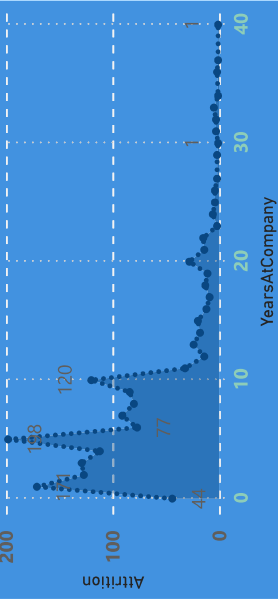
attrition_count by SalarySlab



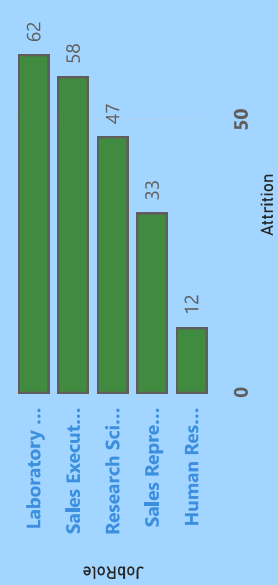
Attrition by SalarySlab



Attrition by YearsAtCompany



Attrition by JobRole

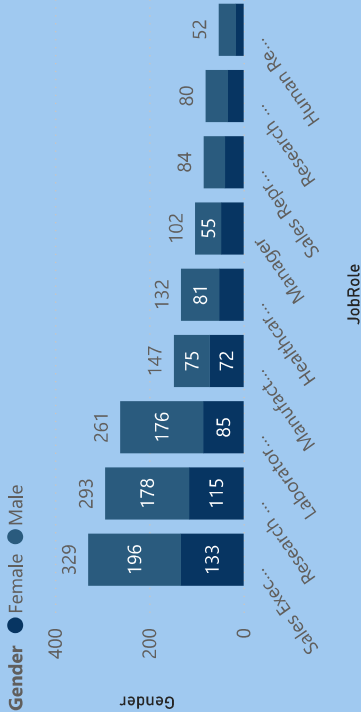


JobRole	1	2	3	4	Total
Sales Representative	7	10	9	7	33
Sales Executive	17	9	18	14	58
Research Scientist	13	10	15	9	47
Research Director	0	1	1	0	2
Manufacturing Director	2	2	4	2	10
Manager	1	2	1	1	5
Laboratory Technician	20	8	21	13	62
Human Resources	5	2	3	2	12

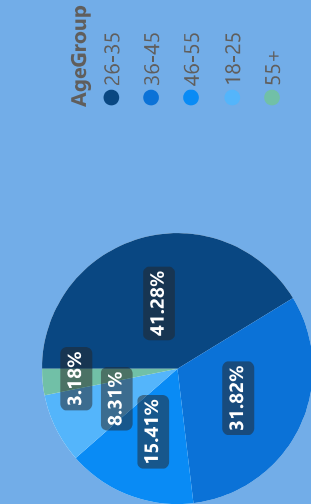


HR Analytics Dashboard

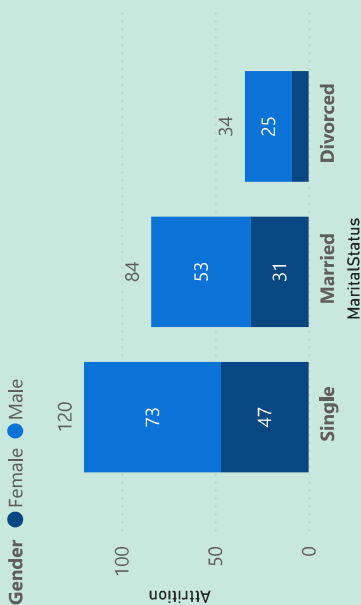
Gender by JobRole,Gender



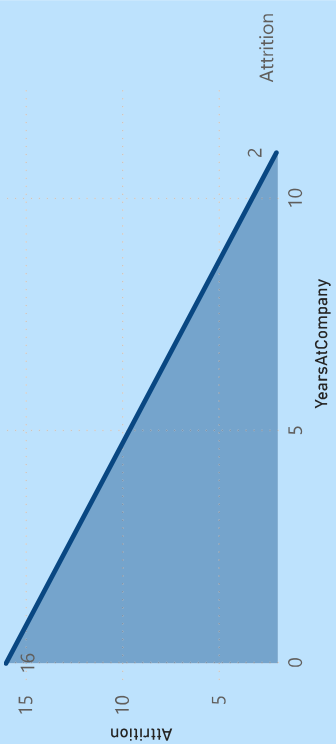
BusinessTravel and Average of Age by AgeGroup



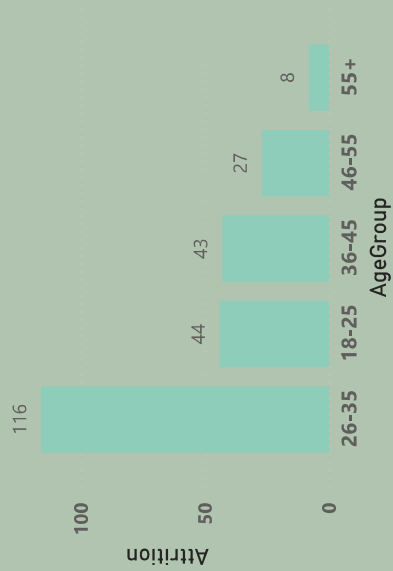
Attrition by MaritalStatus and Gender



Attrition by YearsAtCompany



Attrition by AgeGroup



top education fields by attrition_rate

Showing Top 10 education field of HR analytics by attrition rate of those HR analytics

