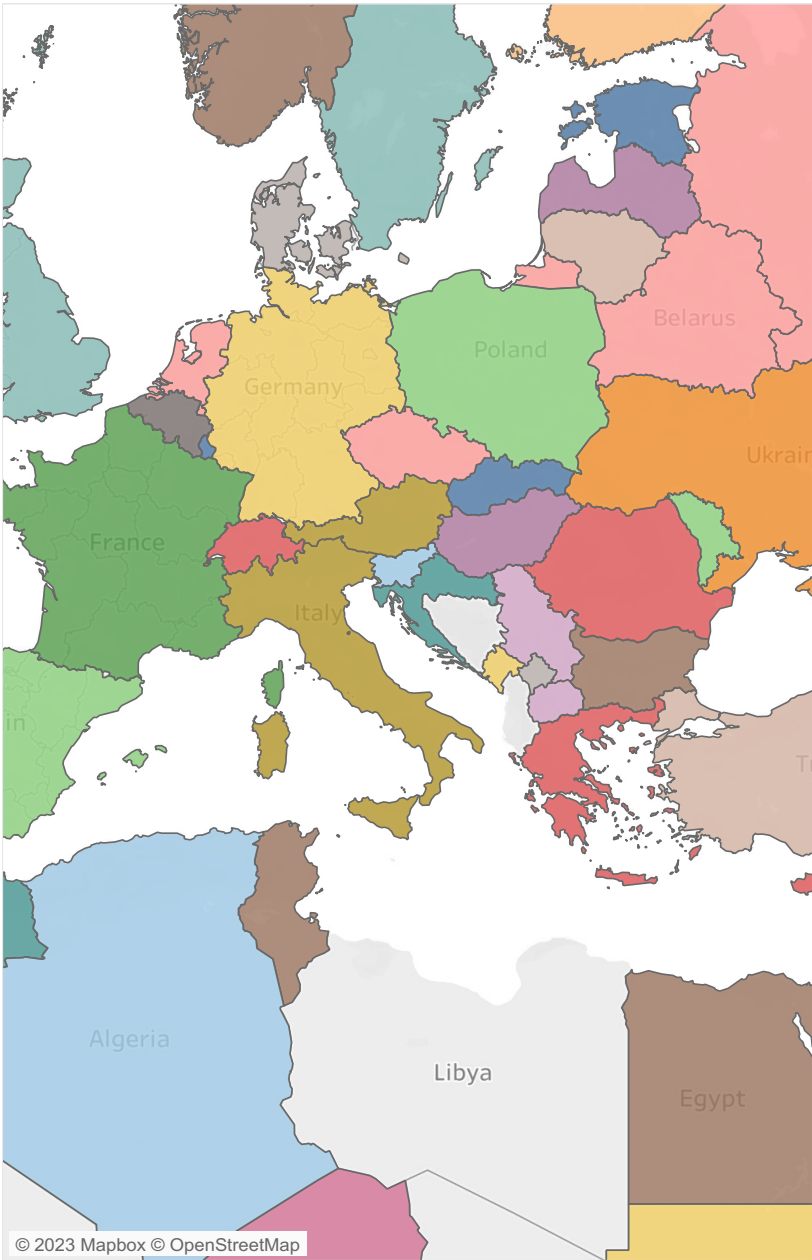
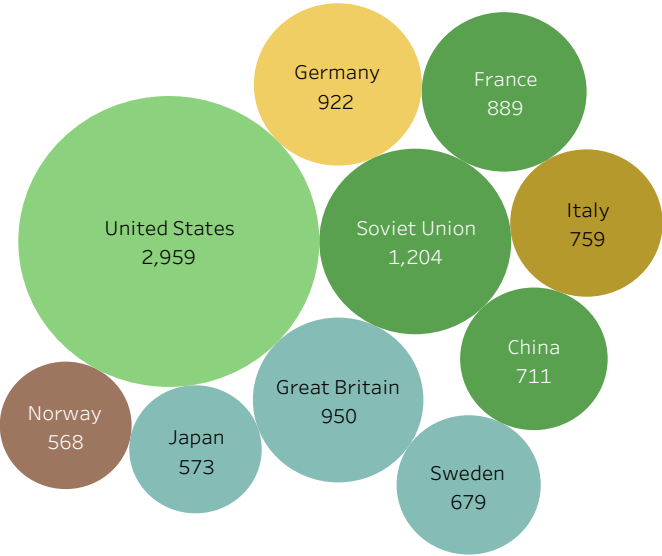


Olympic Games



Medals	Countries	Years (since 1896)
20,280	156	127

Total Olympics Medals



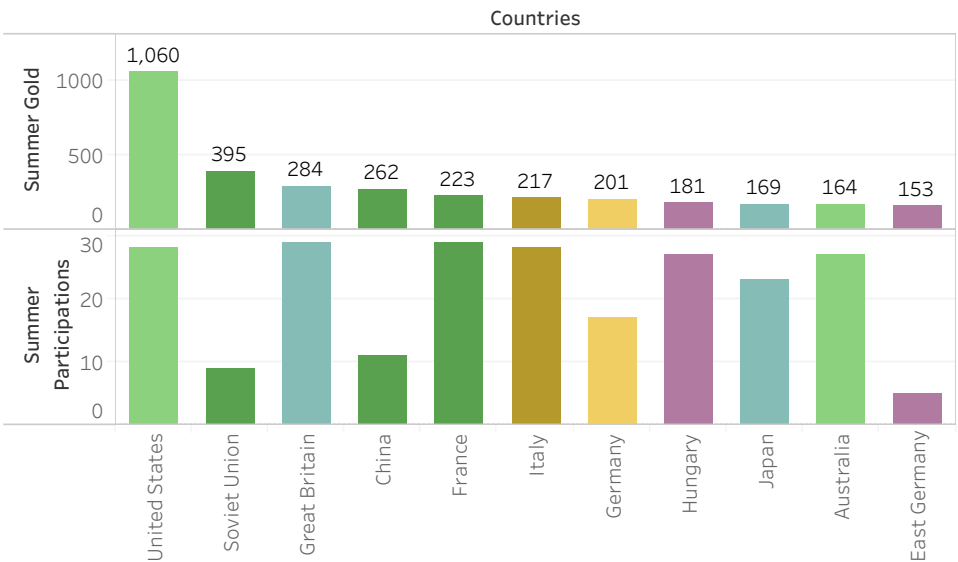
Winter Games
Medals Top
Countries

Countries	
Norway	405
United States	330
Germany	267
Austria	250
Canada	225

Summer Games
Medals Top
Countries

Countries	
United States	2,629
Soviet Union	1,010
Great Britain	916
France	751
Germany	655

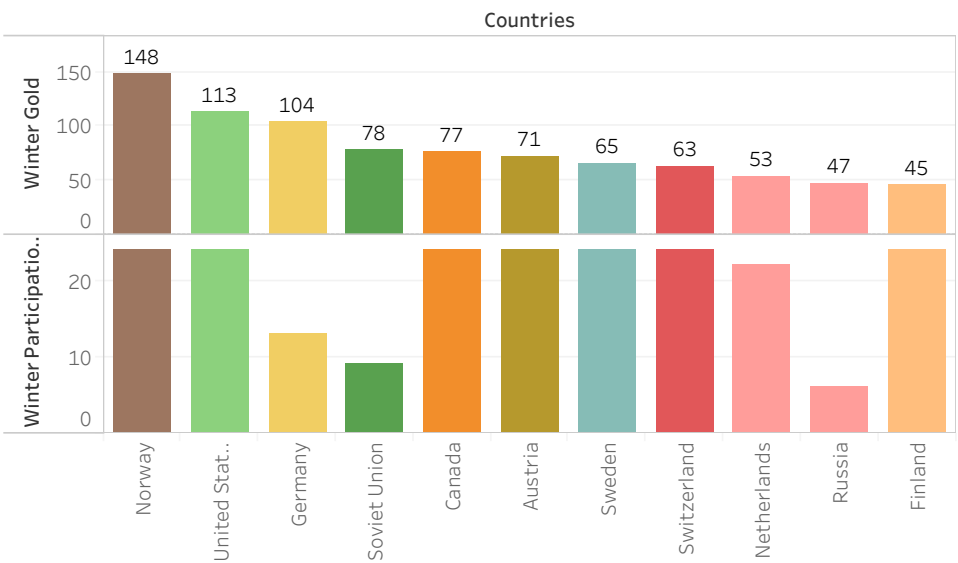
Summer Gold Medals & Participation



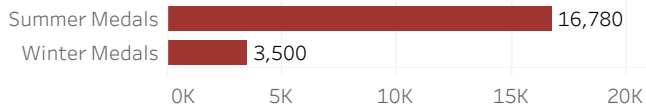
Summer Olympic Games

Countries	S. Gold	S. Silver	S. Bronze
United States	1,060	831	738
Soviet Union	395	319	296
Great Britain	284	318	314
China	262	199	173
France	223	251	277
Italy	217	188	213
Germany	201	207	247
Hungary	181	154	176
Japan	169	150	178
Australia	164	173	210
East Germany	153	129	127
Sweden	148	176	179
Russia	148	126	151
Finland	101	85	119

Winter Gold Medals & Participation



Summer vs Winter Olympics Medals

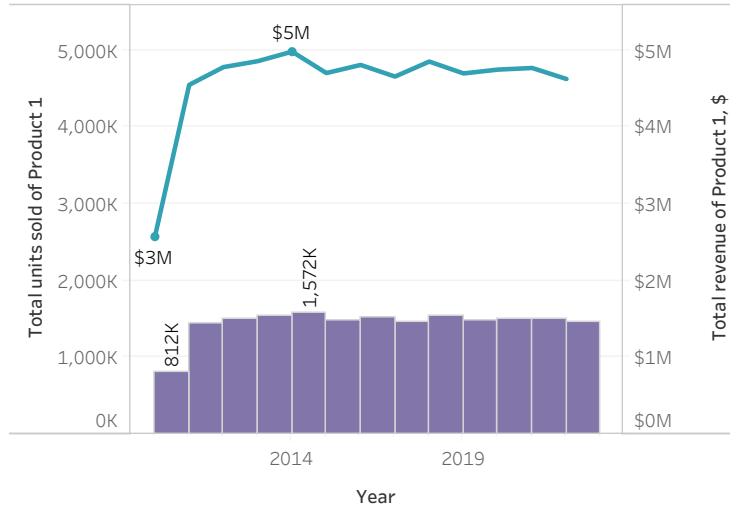


Winter Olympic Games

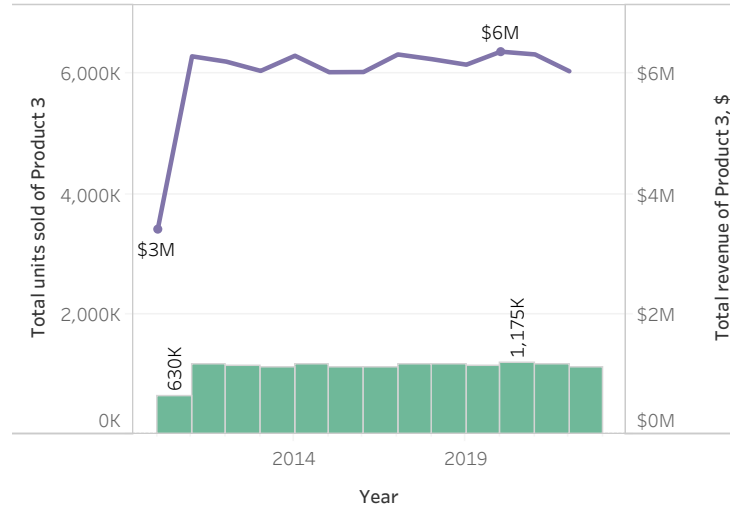
Countries	W. Gold	W. Silver	W. Bronze
Norway	148	133	124
United States	113	122	95
Germany	104	98	65
Soviet Union	78	57	59
Canada	77	72	76
Austria	71	88	91
Sweden	65	51	60
Switzerland	63	47	58
Netherlands	53	49	45
Russia	47	39	35
Finland	45	65	65

Product Sales & Revenue

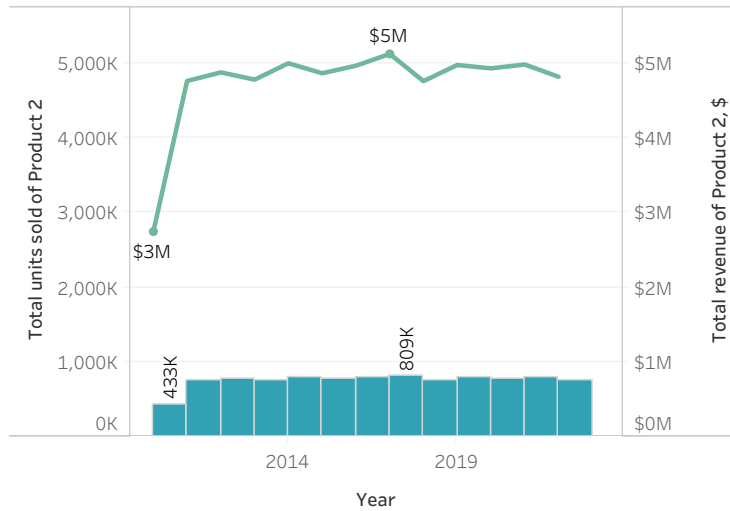
Product 1 - Sales & Revenue



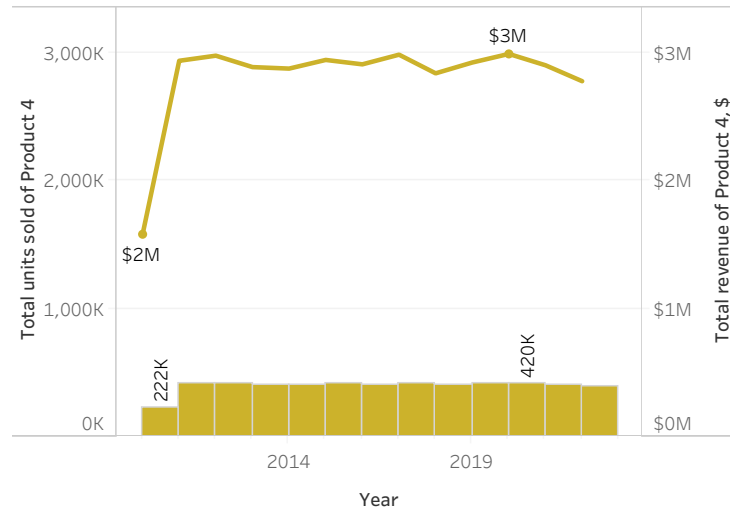
Product 3 - Sales & Revenue



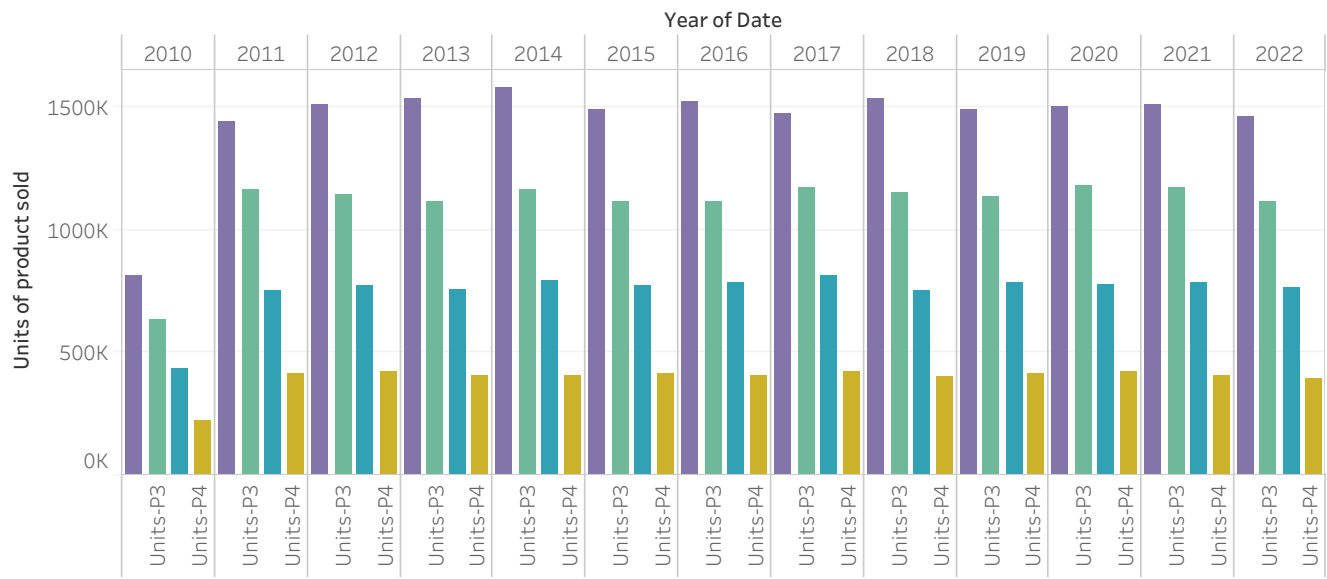
Product 2 - Sales & Revenue



Product 4 - Sales & Revenue



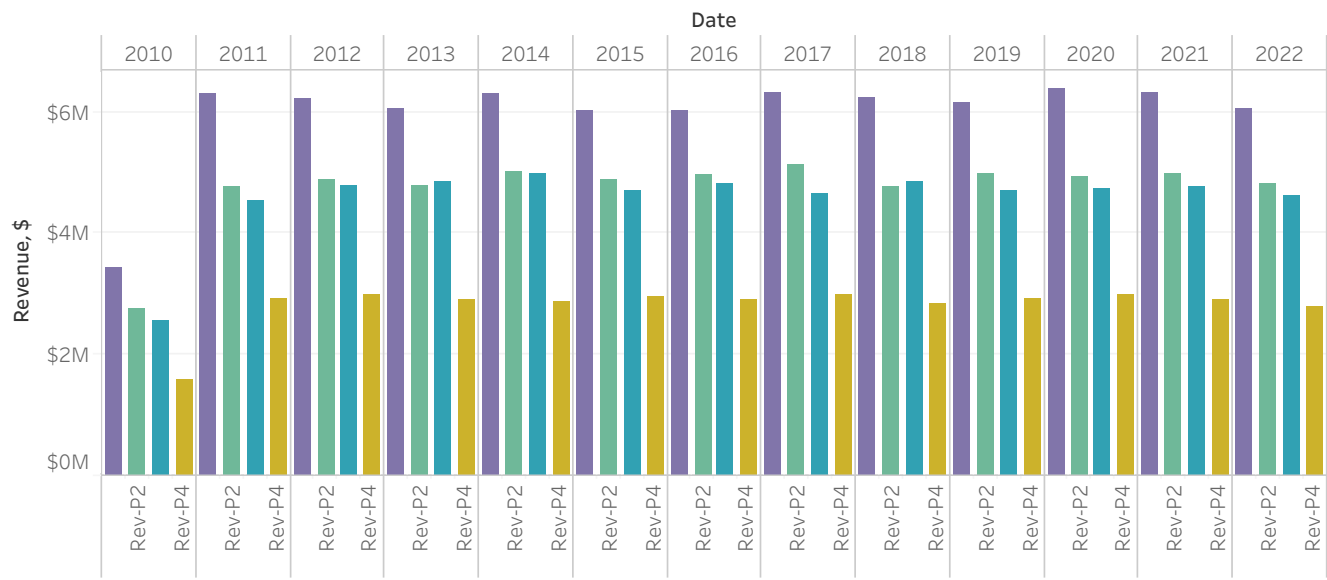
Units sold per Year



Units of product sold

Units-P1	18,960,506
Units-P2	9,799,295
Units-P3	14,470,404
Units-P4	5,168,100
Total Units ..	48,398,305

Revenue by Products

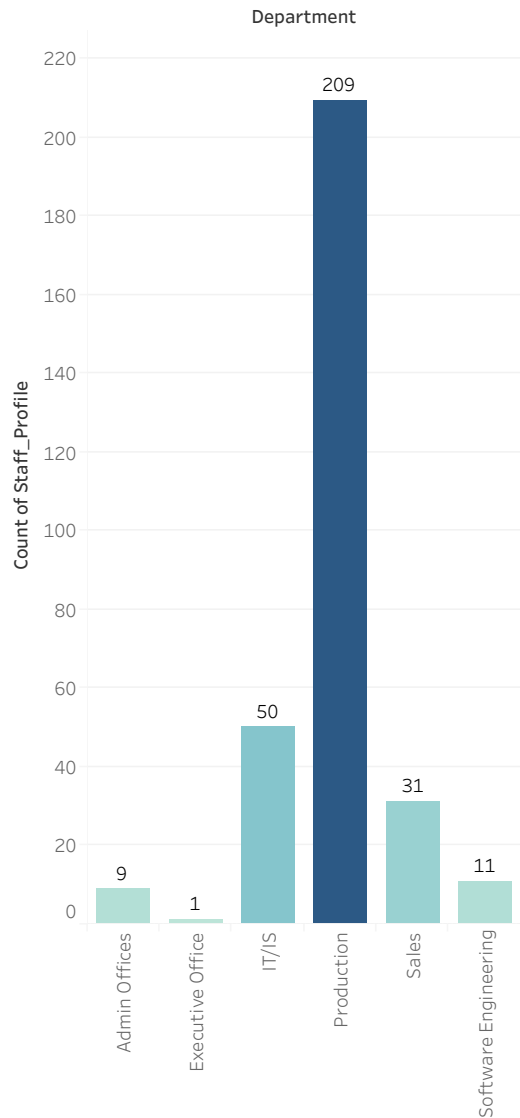


Revenue

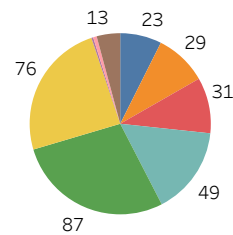
Rev-P1	60,104,804
Rev-P2	62,127,530
Rev-P3	78,429,590
Rev-P4	36,848,553
Total Reven..	237,510,477

Employees & recruitment analysis

Number of staff in departments



Recruitment sources



Recruitment Source



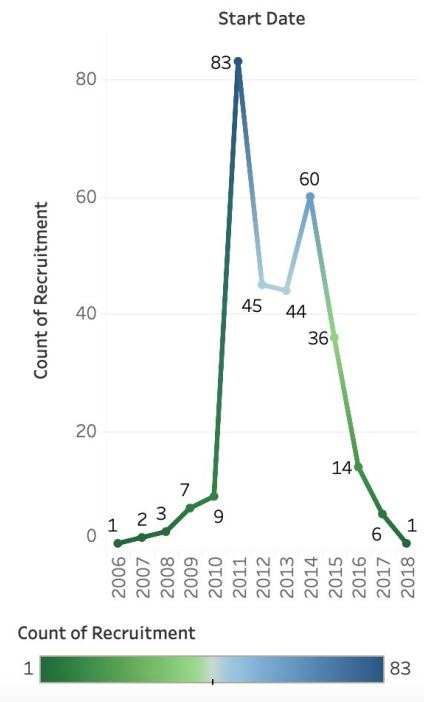
Count of Staff_Profile



Role-Gender

Role	Gender	Count
Accountant I	M	3
Administrative Assistant	F	3
Area Sales Manager	F	11
	M	16
BI Developer	F	1
	M	3
BI Director	M	1
CIO	F	1
Data Analyst	F	3
	M	5
Data Architect	F	1
Database Administrator	F	4
	M	1
Director of Operations	M	1
Director of Sales	F	1
Enterprise Architect	M	1
IT Director	M	1
IT Manager - DB	M	2
IT Manager - Infra	M	1
IT Manager - Support	M	1
IT Support	F	6
	M	2

Recruitments per year



Departments by
Performance score

Department	Performance Score	
Admin Offices	Fully Meets	9
	Needs Improvement	1
Executive Office	Fully Meets	1
	Exceeds	6
	Needs Improvement	1
	PIP	1
IT/IS	Exceeds	27
	Fully Meets	159
	Needs Improvement	15
	PIP	8
Production	Exceeds	2
	Fully Meets	24
	Needs Improvement	1
	PIP	4
Sales	Exceeds	2
	Fully Meets	8
	Needs Improvement	1
Software Engineering	Exceeds	2
	Fully Meets	8
	Needs Improvement	1

Employees Average Engagement and Satisfaction

