



Summary

Overview

Details

State

Multiple selections

Grade

All

Purpose

All

BANK LOAN REPORT | SUMMARY

Total loan application		Total funded amount		Total amount received		Average int rate		Average DTI	
37.8K		\$426.8M		\$463.2M		12.1%		13.3%	
MTD	MOM	MTD	MOM	MTD	MOM	MTD	MOM	MTD	MOM
4.2K	7.5%	\$53M	14.0%	\$56...	16.8%	12.4%	3.4%	13.7%	2.5%

Good loan issued

86.13%

Good Loan Application

33K

Good Loan Funded Amount

\$362M

Good Loan Amount Received

\$427M

Good loan issued

13.87%

Bad Loan Application

5K

Bad Loan Funded Amount

\$64M

Bad Loan Amount Received

\$37M

Loan Status

loan_status	Total loan application	Total funded amount	Total amount received	TFA MTD	TAR MTD	Average int rate	Average DTI
Charged Off	5242.0	\$6,43,44,000.0	\$3,66,30,074.0	\$85,03,675	\$51,75,014	13.9%	14.0%
Current	1072.0	\$1,84,29,600.0	\$2,36,17,821.0	\$38,91,450	\$48,62,597	15.1%	14.7%
Fully Paid	31492.0	\$34,40,07,475.0	\$40,29,77,228.0	\$4,04,77,450	\$4,68,11,340	11.6%	13.2%
Grand Total	37806.0	\$42,67,81,075.0	\$46,32,25,123.0	\$5,28,72,575	\$5,68,48,951	12.1%	13.3%



Summary

Overview

Details

Select measure

Total amount receiv...

State

All

Grade

All

Good vs Bad Loan

All

BANK LOAN REPORT | OVERVIEW

Total loan application

38.6K

MTD

4.3K

MOM

6.9%

Total funded amount

\$435.8M

MTD

\$54M

MOM

13.0%

Total amount received

\$473.1M

MTD

\$58...

MOM

15.8%

Average int rate

12.0%

MTD

12.4%

MOM

3.5%

Average DTI

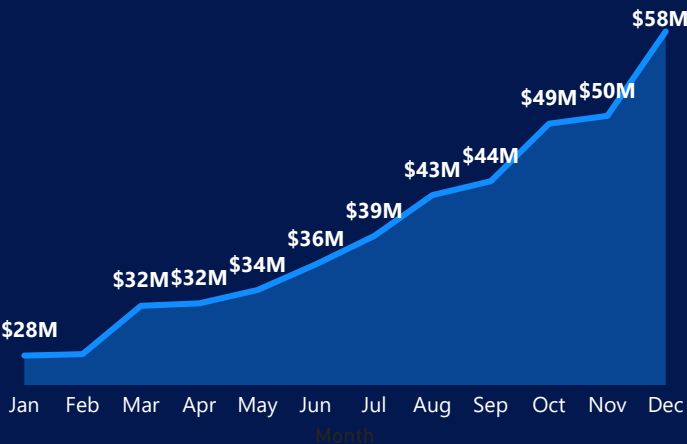
13.3%

MTD

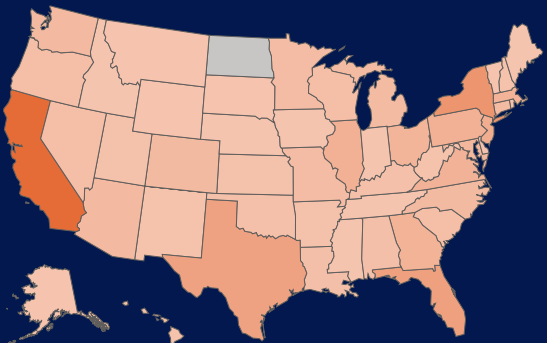
13.7%

MOM

2.7%



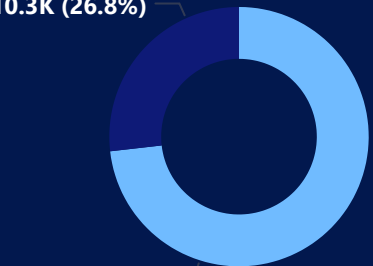
Total Loan Application by State



Total Loan Application by Term

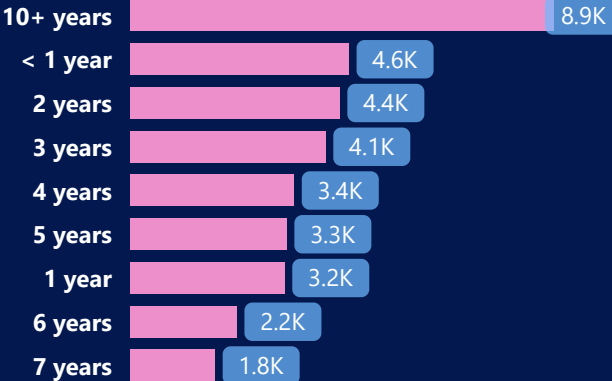
36 months 60 months

10.3K (26.8%)

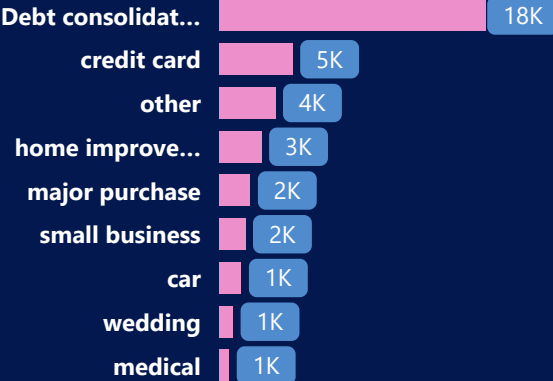


28.2K (73.2%)

Total Loan Application by Emp_length



Total Loan Application by Purpose



Total Loan Application by Home_ownership

RENT

MORTGAGE



BANK LOAN REPORT | DETAILS

Total loan application		Total funded amount		Total amount received		Average int rate		Average DTI	
38.6K		\$435.8M		\$473.1M		12.0%		13.3%	
MTD	MOM	MTD	MOM	MTD	MOM	MTD	MOM	MTD	MOM
4.3K	6.9%	\$54M	13.0%	\$58...	15.8%	12.4%	3.5%	13.7%	2.7%

Summary

Overview

Details

Select measure

Total amount receiv...

State

All

Grade

All

Good vs Bad Loan

All

Sum of id	purpose	home_ownership	grade	sub_grade	issue_date	Total funded amount	Average int rate	Sum of installment	Sum of loan_amount
60990561	Debt consolidation	RENT	B	B5	11 December 2021	\$8,00,825.0	12.7%	22,689.42	800825
63190957	Debt consolidation	RENT	B	B3	11 November 2021	\$7,31,800.0	11.7%	22,220.72	731800
37923397	Debt consolidation	MORTGAGE	B	B4	11 November 2021	\$7,21,500.0	12.4%	18,553.60	721500
33062285	Debt consolidation	MORTGAGE	B	B5	11 September 2021	\$6,71,850.0	12.2%	16,662.00	671850
34665881	Debt consolidation	MORTGAGE	B	B5	11 October 2021	\$6,31,950.0	12.7%	17,046.79	631950
33340963	Debt consolidation	MORTGAGE	B	B3	11 September 2021	\$6,31,850.0	11.3%	15,808.46	631850
41321087	Debt consolidation	MORTGAGE	A	A4	11 November 2021	\$6,27,650.0	7.9%	19,318.75	627650
42723137	Debt consolidation	MORTGAGE	B	B3	11 November 2021	\$6,18,375.0	11.7%	16,424.42	618375
32876570	Debt consolidation	MORTGAGE	C	C2	11 October 2021	\$5,91,175.0	14.3%	15,166.33	591175
29863069	Debt consolidation	MORTGAGE	A	A4	11 September 2021	\$5,89,300.0	7.7%	17,921.71	589300
46354870	Debt consolidation	RENT	B	B3	11 December 2021	\$5,78,450.0	11.7%	16,449.69	578450
26590343	Debt consolidation	MORTGAGE	B	B4	11 October 2021	\$5,70,250.0	12.4%	14,327.92	570250
42115428	Debt consolidation	RENT	C	C2	11 December 2021	\$5,58,250.0	14.3%	15,633.56	558250
31517349	Debt consolidation	MORTGAGE	C	C2	11 November 2021	\$5,56,025.0	14.3%	14,917.41	556025
27757089	Debt consolidation	MORTGAGE	B	B5	11 August 2021	\$5,42,475.0	12.0%	14,322.84	542475
34646867	Debt consolidation	MORTGAGE	B	B2	11 October 2021	\$5,38,375.0	10.7%	14,568.74	538375
28560775	Debt consolidation	MORTGAGE	B	B3	11 May 2021	\$5,34,250.0	11.0%	13,962.04	534250
34141651	Debt consolidation	RENT	B	B3	11 April 2021	\$5,33,450.0	10.4%	15,670.51	533450
23746447	Debt consolidation	MORTGAGE	C	C1	11 September 2021	\$5,29,850.0	13.2%	12,722.04	529850
36338266	Debt consolidation	RENT	B	B5	11 September 2021	\$5,24,575.0	12.3%	15,094.37	524575
41134142	Debt consolidation	RENT	B	B4	11 December 2021	\$5,19,950.0	12.4%	15,653.51	519950