

Transformed y (km)

3000

2500

2000

1500

0

200


400

600

800

1000

Transformed x (km)




Transformed y (km)

3000

2500

2000

1500




Transformed y (km)

3000


2500

2000

1500



Transformed y (km)




Transformed y (km)

3000

2500

2000

1500



Transformed y (km)

3000

2500

2000

1500

0

200

400

600

800

1000

Transformed x (km)

