

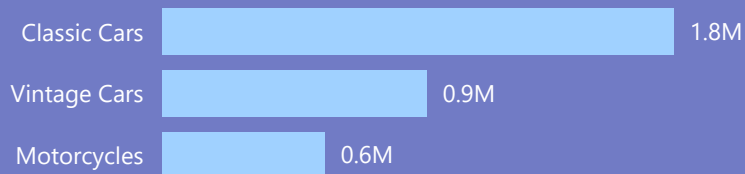
Sales Trends Dashboard: Insights from 2003–2005

Total Sales 2004

4.72M

↑ 34.32%

Sum of SALES by PRODUCTLINE




Total QTY 2004

47K

↑ 35.28%

Sum of QTL by PRODUCTLINE



Month

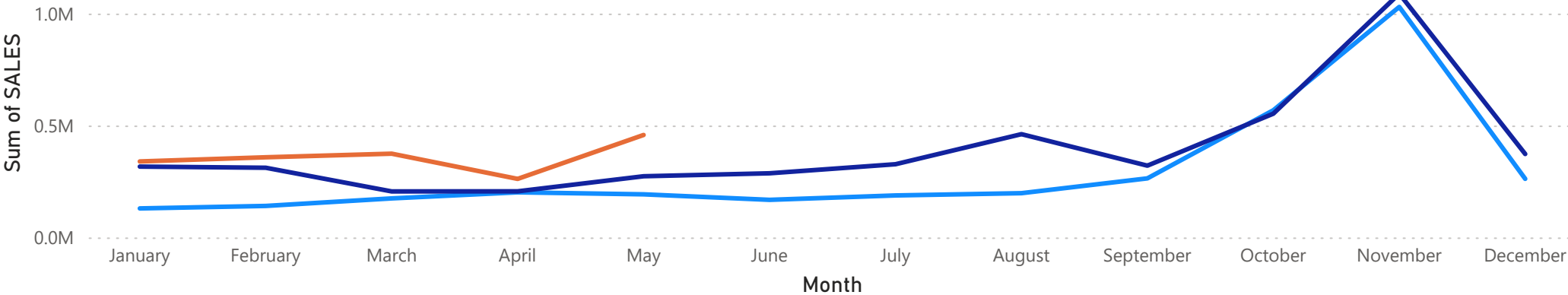
- ☐ January
- ☐ February
- ☐ March
- ☐ April
- ☐ May
- ☐ June
- ☐ July
- ☐ August
- ☐ September
- ☐ October
- ☐ November
- ☐ December

Year

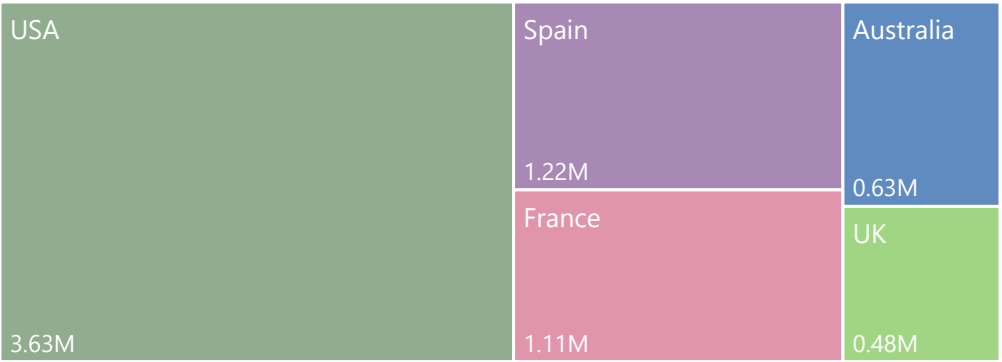
- ☐ 2003
- ☐ 2004
- ☐ 2005

Sum of SALES

Year ● 2003 ● 2004 ● 2005



Sum of SALES by COUNTRY



Count of DEALSIZE by DEALSIZE

