

Credit Card Customer Report

Q4

Q3

Q2

Q1

Week_Start_Date

All

Total Revenue

55M

Total Interest

8M

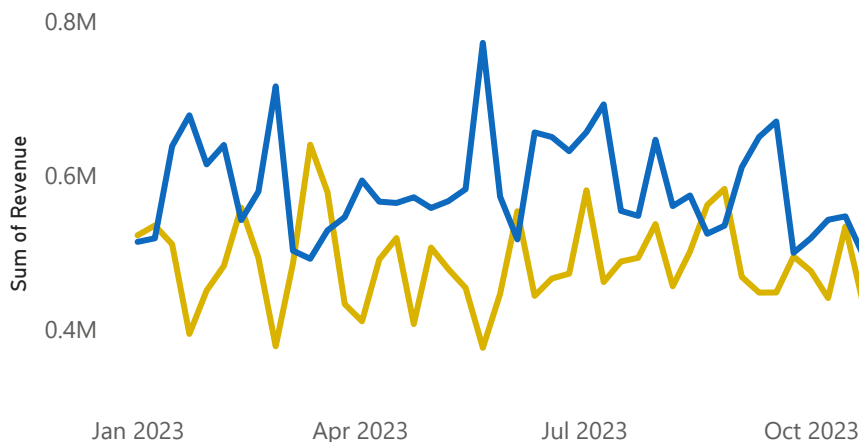
Total Income

576M

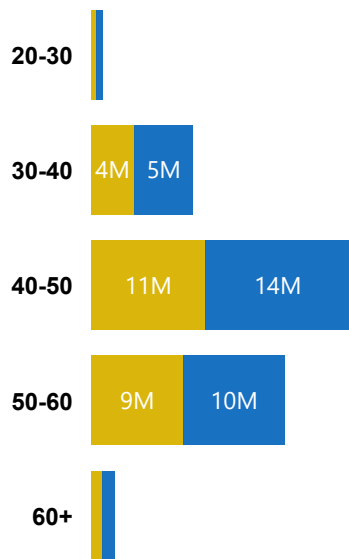
CSS

3.19

Revenue vs Gender



Age group



M

30M

F

25M

Silver

Blue

Gold

Platinum

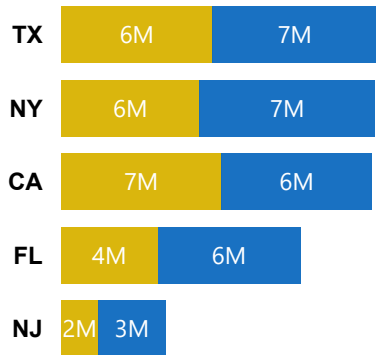
Swipe

Online

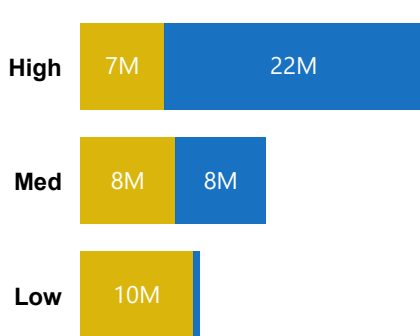
Chip

Customer_Job	Sum of Revenue	Sum of Interest_Earned	Sum of Income
Businessman	1,73,87,832	25,39,390	186959919
White-collar	1,01,14,656	14,41,074	103930055
Selfemployeed	82,61,758	11,19,742	75313288
Govt	81,11,701	11,60,016	88773989
Blue-collar	69,04,279	9,52,801	72262158
Retirees	45,35,184	6,30,359	48675030
Total	5,53,15,410	78,43,382	575914439

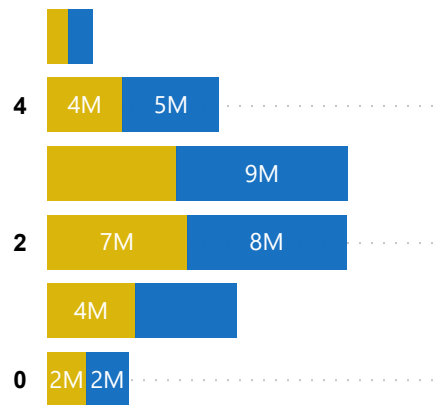
Top 5 State



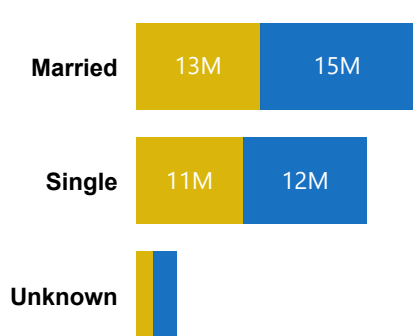
Salary Group



Dependent Count



Marital Status



Education Level

