

Credit Card Customer Report

Q4

Q3

Q2

Q1

week_start_date

All

Revenue

57M

Total Interest

8M

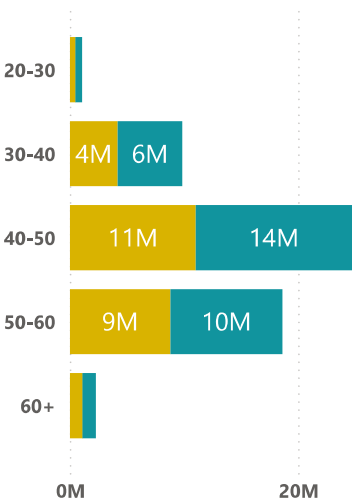
Total Income

588M

CSS

3.2

Revenue by Age Group



M

31M

F

26M

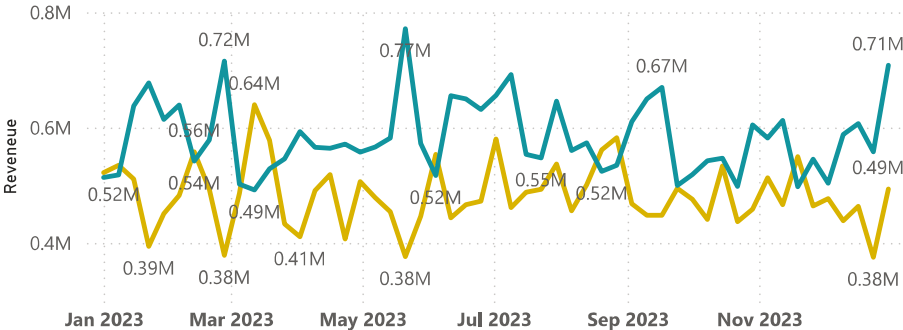
Gold

Silver

Blue

Platinum

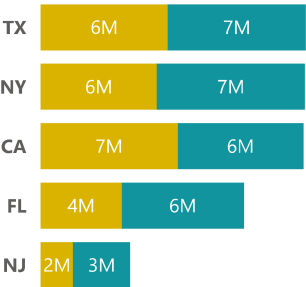
Revenue Vs Gender



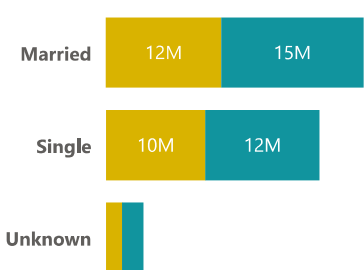
customer_job Sum of Revenue Sum of income

Blue-collar	7040606	73516911
Businessman	17697472	190350431
Govt	8335534	90834727
Retirees	4617448	49619308
Selfemployed	8542826	77659931
White-collar	10283124	105618475
Total	56517011	587599783

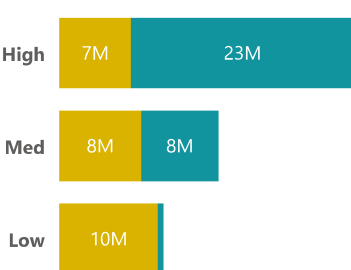
Top 5 State



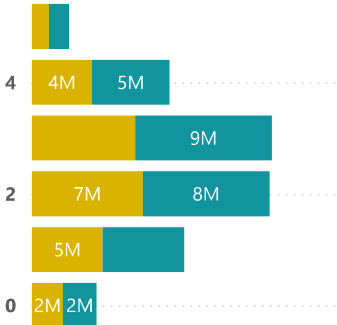
Revenue by Marital Status



Revenue by IncomeGroup



Revenue by Dependent



Revenue by Education

